PRELIMINARY AGENDA JOINT MEETING OF MARYSVILLE FIRE DISTRICT BOARD OF DIRECTORS AND SNOHOMISH COUNTY FIRE PROTECTION DISTRICT No. 12 September 18, 2019 – 6 pm – Marysville City Hall

1. Call to Order/Flag Salute

2. Audience Participation/Presentations

A. Badge Pinning: FF Tyler Hoglund, and FF Tim Dalton

3. MFD Consent Agenda

- A. Excuse Boardmember Stevens from the September 18, 2019 regular meeting
- B. Approve minutes of the August 21, 2019, regular meeting
- C. Approve August 2019 Financial Statements
- D. Approval of September Claims and Payroll:

i. MFD Expense Fund	
Voucher Numbers <u>190 - thru - 190</u>	\$
ii. MFD Payroll (excluding benefits)	\$
iii. MFD Capital Reserve Fund	
Voucher Numbers <u>190 - thru - 190</u>	\$
iv. MFD Apparatus Fund	
Voucher Numbers <u>190 - thru – 190</u>	\$

4. SCFD #12 Consent Agenda

- A. Approve minutes of the August 21, 2019, special meeting
- B. Approve August 2019 Financial Statements
- C. Approval of September Claims:
 - i. SCFD #12 Expense Fund
 - Voucher Numbers <u>190 thru 190</u> \$

5. Information Items

- A. Communications:
- B. Committee Reports
 - i. EMS Committee: Approval of September EMS accounts recommendations
 - ii. Planning Committee:
 - iii. Personnel Committee:

6. Staff Business

- A. Operations Report
- B. Personnel/Overtime Report
- C. Fire Prevention Report
- D. RFA Formation Update
- E. Local 3219 Union

7. Old Business

8. New Business

- A. 2018 SAO Audit Exit Conference
- B. MFD Resolution 2019B-8 Authorizing the Transfer of Personal Property Assets
- C. MFD Resolution 2019B-9 Authorizing the Transfer of Certain Rolling Stock
- D. MFD Resolution 2019B-10 Authorizing the Transfer of Certain Real Property
- E. MFD Resolution 2019B-11 Authorizing the Transfer of Certain Fund Balances

9. Executive Session

A. To discuss the following:

i. Collective Bargaining negotiations per RCW 42.30.140(4)(a) The Board of Directors may add and/or take action on other items not listed on the agenda.

- ii. Potential Litigation with Legal Counsel per RCW 42.30.110(1)(i)
- iii. Evaluate the performance of a public employee per RCW 42.30.110(1)(g)-Two matters with possible action to follow.

10. Call On Board Members

11. Adjournment

THE PUBLIC IS INVITED TO ATTEND

Special Needs

The Marysville Fire District strives to provide accessible opportunities for individuals with disabilities. Please contact Human Resources Department, (360) 363-8510, at least five business days prior to any District meeting or event if any accommodations are needed. For TDD users, please use the state's toll-free relay service, (800) 833-6384, and ask the operator to dial the Marysville Fire District main number.

Fire Prevention Report

Prepared by: Thomas Maloney, Deputy Chief/Fire Marshal September 18, 2019

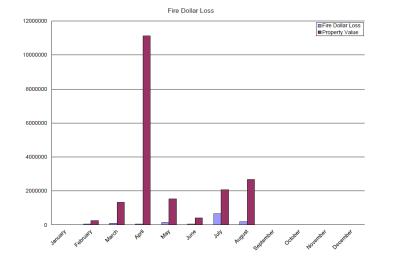
- ➤ The total fire loss for 2019:
 - There were 5 fire incidents investigated in May 2019. There have been a total of 21 fires investigated in 2019, with \$19.4 million in assessed value and over \$1.3 million in fire loss.
- We participated with city, schools, Salvation Army and other organizations to sponsor the School Supply Drive for students in the Marysville/Tulalip area. We provided over 400 backpacks to children in need.
- We are in the planning stages of providing a basic fire origin overview with MPD and surrounding police departments. We are hoping to finish this before December.
- We will be having our fire rating reviewed by the Washington State Ratings Bureau at the end of the month. This review is periodically conducted to ensure that we are meeting standards.
- We kicked off our fall CERT class in partnership with the City of Marysville, with about 24 students.
- We partnered with FEMA in August for their first-ever Regional Youth Preparedness Camp. Firefighters taught extinguisher usage, rescue techniques, and PIO skills to 40 students from around the country.
- We began the Toy Store and Food Bank meetings to get ready for the respective drives for our community.
- Our Facebook audience increased 2 percent this month to 3,081 follows and 3,192 likes. Our Twitter audience is also up to 1,711 followers.

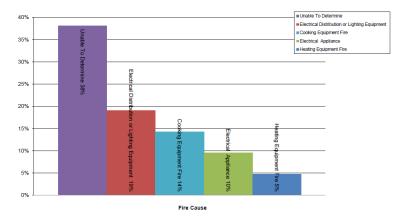
Public Education

Program	Current Month	2019
Preschool Program	0	296
Elementary Age (K-5)	0	550
High School	40	40
Station Tours	10	188
Smoke Alarm Installations	0	53
Youth Fire-Setter Interventions	0	0
Helmet Fittings	0	0
Public Events	100	1400
Car Seat Installs	2	10
Older Adult Fire/Fall Prevention	20	20
Parent Education	0	30
Fire Extinguisher Training	3	50

Number of Public Education Attendees

	Marysville Fire District 2019 Fire Incident Totals									
Month	Total Investigations	Accidental	Incendiary	Undetermined	Residential	Commercial	Vehicle	Other	Total Property Value	Total Fire Loss
January	0	0	0	0	0	0	0	0	\$ 0	\$ 0
February	3	2	0	1	1	0	0	2	\$ 258,000.00	\$ 62,500.00
March	2	1	0	1	1	1	0	0	\$ 1,343,000.00	\$ 105,000.00
April	3	2	0	1	0	1	0	1	\$ 11,136,942.00	\$ 46,454.00
May	3	2	0	1	2	0	0	1	\$ 1,537,899.00	\$ 135,095.00
July	5	3	0	2	3	0	0	0	\$ 2,081,822.00	\$ 662,411.00
August	3	2	1	0	1	1	0	0	\$ 2,670,214.00	\$ 187,003.00
September										
October										
November										
December										
Totals	21	13	1	7	9	4	0	4	\$ 19,451,677.00	\$ 1,262,463.00





Marysville Fire District Fire Causes Ending August 31, 2019

MARYSVILLE FIRE DISTRICT JOINT MEETING OF MARYSVILLE FIRE DISTRICT BOARD OF DIRECTORS AND SNOHOMISH COUNTY FIRE PROTECTION DISTRICT No. 12 August 21, 2019 – 6 pm – Marysville City Hall

CALL TO ORDER/FLAG SALUTE

Chairperson Toyer called the meeting to order and led the flag salute at 6 pm.

The following were in attendance:

Board of Directors:	
Tom King	Rick Ross
Rob Toyer	Tonya Christoffersen
Steve Muller	Pat Cook
Michael Stevens	

Staff Members:	Guests:
Martin McFalls, Fire Chief	Grant Weed, District Attorney
Jeff Cole, Deputy Chief	Peter Altman, Summit Law-joined executive session/phone
Tom Maloney, Deputy Chief	
Darryl Neuhoff, Deputy Chief	
Chelsie McInnis, Finance Director	
Steve Edin, Human Resource Manager	r
Paula DeSanctis, Board Secretary	

AUDIENCE PARTICIPATION/PRESENTATIONS

Chairperson Toyer welcomed everyone and asked for public comments. Captain Patrick Woolcock, Captain Sam Eagle, Firefighter Jacob Kuehn, and Firefighter Jacob McConkey shared letters they prepared in support of the reinstatement of firefighter Dylan Lowery.

Badge Pining – Chief McFalls introduced newly hired firefighters Josiah Windle, Doug Cassidy, Elliott Lauritzen, Dustin Jensen, Christopher Lytle, and Christopher Burnette. Mayor Nehring swore them in and Chief McFalls invited family member up to help pin badges.

MFD CONSENT AGENDA

- A. Approve minutes of the July 17, 2019, regular meeting
- B. Approve July 2019 Financial Statements
- C. Approval of August Claims and Payroll:

i. MFD Expense Fund		
Voucher Numbers <u>190804001 - thru – 190804083</u>	\$	26,1300.57
ii. MFD Payroll (excluding benefits)	\$1	,026,663.77
iii. MFD Capital Reserve Fund		
Voucher Numbers <u>190803001 - thru – 190803001</u>	\$	30,000.00
iv. MFD Apparatus Fund		
Voucher Numbers <u>190802001 - thru - 190802004</u>	\$	93,514.56

Motion:	To approve the MFD Consent Agenda
Made By:	King
Seconded By:	Cook
Action:	PASSED unanimously

SCFD # 12 Consent Agenda

- A. Approve minutes of the July 30, 2019, special meeting
- B. Approve July 2019 Financial Statements
- C. Approval of August Claims:
 i. SCFD #12 Expense Fund
 Vouchers Numbers 190801001 thru 190801002 \$ 57.35

Motion:	To approve the July 30, 2019 special meeting minutes.
Made By:	Ross
Seconded By:	Cook
Action:	PASSED unanimously
Motion:	To approve the July 2019 Financial Statements.
Made By:	Cook
Seconded By:	Ross
Action:	PASSED unanimously
Motion:	To approve the August Claims in the amount of \$57.35.
Made By:	Ross
Seconded By:	Cook
Action:	PASSED unanimously

INFORMATION ITEMS

Communications: Chief McFalls shared information for the WFCA Conference this October at Tulalip Resort. He also shared the Medic one Foundation Summer News letter containing pictures of recently graduated Marysville Firefighter/Paramedic Ryan Hardwick.

COMMITTEE REPORTS

EMS Committee: Approval of August EMS account recommendations.

Month	Charity	Collections	Bankruptcy	Refunds
August	1,576.92	29,531.86	0.00	1,902.52

Motion:To approve the August ambulance account recommendations.Made By:ChristoffersenSeconded By:CookAction:PASSED unanimously

Planning Committee: Chief McFalls reported the Planning Committee met on July 22, 2019 and listened to two presentations; one from All American Leadership and the other from Center for Public Safety Excellence with the possibility of presenting at the 2020 budget workshop.

Personnel Committee: Has not met.

STAFF BUSINESS

Operations Report: Chief Cole reported on the following:

- We had 1,258 responses for the month which is down six from this month last year. The apparatus response total includes both Engine 62 and Ladder 62 due ladder 62 being out of service.
- Congratulation to Tyler Hoglund for completing the 2019-2 Snohomish County Recruit Academy. Tyler did an outstanding job receiving the first WHIP award.
- We have four attending the Snohomish County Fire Academy 2019-3, Lauritzen, Windle, Cassidy, and Lewis. FF Dave Burlingame will also attend as an Acting Officer.

Overtime Report: Chief Cole reported we had one employee off on limited duty with a work related injury, three off on administrative leave, three full time employees off on FLMA or other extended leave. We have one part-time off on military leave for approximately three months. We are down thirteen part-time firefighters. We have eleven part-time candidates currently in the background and medical process.

July 2019	Dollars	Total Hours	Sick Leave Used
Full-time	\$ 29,762.57	533.00	769.50
Part time	\$ -	0.00	0.00
Month Total	\$ 29,762.57	533.00	769.50
YTD Totals	\$ 358,092.41	5,899.09	8,241.09

For June, the F/T overtime was \$ 29,762.57 and the P/T overtime was \$ 0.00.

<u>Fire Prevention Report</u>: Chief Maloney gave a summary of the current FEMA camp. Maloney thanked our members for their participation and the Local for their support of the event.

RFA Formation Update:

District Attorney Grant Weed reported the following:

- Weed has been reviewing all of the resolutions and policies and procedures to be brought forward to the new RFA Board for adoption. The intent is to prepare a single resolution with an attachment that has all the various prior resolutions and policies and procedures still relevant and current. Weed will meet with Chief McFalls and Finance Director McInnis to go through them to be sure we are not missing any and to identify any that should not be brought forward for adoption by the RFA Board on October 1, 2019.
- Weeds office has mailed out about sixty letters to the various parties that have contractual relations with Marysville Fire District giving them notice of the formation of the RFA making them aware that the RFA will take over assumption of those agreements effective October 1, 2019.
- Weeds office is working on setting up all of the conveyance documents, meaning, transfer of real properties/apparatus/equipment/monies that are in ownership of Marysville Fire District or District 12. Documents will be brought to the new RFA Board for approval and acceptance of those conveyances.

HR Manager Steve Edin reported the following:

The Department of Retirement Systems will require us to set up new accounts since we are becoming a new entity. We are in the process of getting applications out to all employees for re-enrollment. The goal is to have everything ready to submit to DRS by mid-September. Resolutions will be brought to the RFA Board for approval.

Finance Director McInnis reported the following:

- Working on the fourth quarter 2019 budget for the RFA to have an operating budget starting October 1, 2019. Essentially it is the remainder of the Marysville Fire District budget.
- Updating our ALS license with the state. MSA Matsumura did a fabulous job on completing the application and narrative for submittal.
- Working with the County Treasurer and Assessor establishing tax accounts for tax collections and fund accounts for when all the money assets transfer to the RFA.
- Working through our fiscal management policy series and any resolutions that need to be updated.

Finance Report: Finance Director McInnis shared that the State Auditors will be onsite starting August 26, 2019 for the 2018 audit period. They are scheduled to be onsite for two weeks and scheduling an exit conference in about three weeks.

Local 3219 Union Report: Local 3219 President Cody Brooke congratulated the six new hires pinned tonight. Brooke shared a prepared letter on behalf of himself and the entire Local in support of the reinstatement of Firefighter Dylan Lowery.

OLD BUSINESS

A. Ballistics Protection Summary of Findings:

Chief Cole reviewed the summary of the ballistics protection findings, thanking the Committee and crews for all the time and work they spent researching and testing products. Cole shared that the current budgeted amount of \$80k for ballistic gear will not be sufficient to complete the entire purchase. Cole stated this year's budget will purchase one helmet and vest/plate combination per seat. In 2020 we will submit a budget request to purchase the additional vests, which will cover the entire department. Chief Neuhoff shared that policies and procedures will be put into place as to when the ballistic gear is to be worn. Cole, Neuhoff, and Captain Bailey answered all Board questions regarding ballistic gear characteristics and protections provided.

New Business

A. MFD Agenda Bill: Arlington Battalion Chief Service Agreement

Commissioner Cook shared his concern that committing our battalion chief services under contract to other neighboring districts may be unnecessarily reducing the battalion chief service capacity within our own jurisdiction.

Motion:	To approve the Interlocal Agreement for Battalion Chief Services provided to the City of Arlington and Authorize Fire Chief McFalls to Execute the Agreement.
Made By:	Muller
Seconded By:	Stevens
Action:	PASSED 6 to 1

B. Agenda Bill: Policy Revision #6055 "Purchasing; Bids and Contract"

Finance Director McInnis shared that there are necessary revisions to the district bidding and procurement policy as a result of Senate Bill 5418; changes were effective July 1, 2019. The essence of the Bill is to try and streamline some of the local government purchasing processes. For fire districts, legislature increased the purchasing thresholds for materials, equipment and supplies from \$10k to \$40k; public works thresholds have been increased from \$20k to \$30k. The proposed policy revision incorporates these changes as well as additional federal procurement threshold updates. Another change was to cooperative purchasing (i.e. piggybacking) processes. Formerly, if the district were to piggy-back on another government award, we had to verify that the awarding agency met the district's minimum bid requirements before we could utilize the bid award; under the update legislation the district must verify that the awarding agency met their own minimum bidding requirements. We have also updated any forms and check-lists that we used as part of our internal control process and added a section defining the ability for the district to purchase from the Federal Government General Service Administration Program.

Motion:	To adopt the Revision of Marysville Fire District Policy #6055 – Purchasing – Bids and Contracts.
Made By:	Ross
Seconded By:	King
Action:	PASSED unanimously

C. Agenda Bill: All American Consulting Contract

Chief McFalls shared that at the most recent Planning Committee meeting the members listened to a presentation given by the CEO of All American Consulting. It is the Planning Committees recommendation to bring this consulting firm in for an organizational and culture consultation session benefiting the Board and all Marysville Fire District members following the budget workshop. This would be a three day commitment: October 21, 22 and 23, 2019. Chief stated he would like to get as many members as possible to attend.

Motion:	To approve the All American Leadership Services contract and budget appropriation, and authorize Fire Chief Martin McFalls to sign the associated professional services contract.
Made By:	King
Seconded By:	Muller
Action:	PASSED unanimously

D. Approval of Nozzle Bid Award

Chief Neuhoff explained that we are looking to move forward with the purchase of our aging nozzles. One bid was returned, which has met the minimum bid specifications and complied with vender qualifications. Staff is proposing the bid be awarded to Municipal Emergency Services, Inc.

Motion:	To approve the nozzle bid award as presented.
Made By:	Ross
Seconded By:	Muller
Action:	PASSED unanimously

CALL ON BOARD MEMBERS

King – Congratulations to our new firefighters. Looking forward to the formation of the RFA.

Toyer – Nothing more to report.

Stevens – Confirmed workshop dates. Informed the Board that he will not be in attendance for the September 18, 2019 regular meeting. Thank you to everyone who came out to speak tonight.

Christoffersen – Thank you everyone.

Ross – It was an honor to watch the new firefighters be sworn in tonight. Thanked District Attorney Weed, Finance Director McInnis, and all other staff for their work on the RFA preparation.

Cook – Thanked the members for standing tall for an employee they believe in.

Neuhoff - Shared information only changes to the SNO911 ILA.

Muller – Great to see the six new members. Confirmed the dates of the Budget Workshop and consultant presentation.

McInnis – Nothing more to report.

McFalls – Shared he received a call from a resident regarding wanting to donate real property to the Marysville Fire District.

Maloney – Thanked Christie for her part in the FEMA camp.

Cole – Nothing more to report.

Weed – Nothing more to report.

Edin – Nothing more to report.

DeSanctis – Nothing more to report.

EXECUTIVE SESSION

Chairperson Toyer called for a twenty minute executive session at 7:30 pm to return at 7:50 pm to discuss the following:

- Collective Bargaining negotiations per RCW 42.30.140(4)(a)
- Evaluate the performance of a public employee per RCW 42.30.110(1)(g)
- Potential litigation with legal counsel per RCW 42.30.110(1)(i)

Chairperson Toyer called for a twenty minute extension to return at 8:10 pm. Chairperson Toyer called for a five minute extension to return at 8:15 pm. Chairperson Toyer called for a five minute extension to return at 8:20 pm. Chairperson Toyer called for a five minute extension to return at 8:25 pm.

RECONVENE

The open public meeting reconvened at 8:25 pm.

ADJOURNMENT

With no further action required, the meeting adjourned at 8:27 pm.

Paula DeSanctis Board Secretary Date approved

SNOHOMISH COUNTY FIRE DISTRICT #12 BOARD OF COMMISSIONERS SPECIAL MEETING August 21, 2019, 5 pm Marysville Fire Administration Office

Chairperson Christoffersen called the meeting to order at 5:07 pm.

The following were in attendance:

Commissioners: Pat Cook Rick Ross Tonya Christoffersen Staff Members: Guests:

Martin McFalls, Chief Deputy Chief, Jeff Cole Paula DeSanctis, Board Secretary District Attorney Grant Weed

RFA Role Appointment:

The District 12 Commissioners had a discussion on the appointment of the voting position and the non-voting position to the RFA Board and the possibility of the third Commissioner be named as an alternate. Attorney Grant Weed shared that it would be a decision of the full RFA Board to have an alternate named and written into the RFA bylaws/governing policies. The Commissioners were in agreement to add the topic to the September regular meeting agenda.

Motion:	To appoint Commissioner Ross to the voting position and Commissioner Christoffersen to the non-voting position on the RFA Board effective October 1, 2019.
Made By:	Cook
Seconded By:	Ross
Action:	PASSED unanimously

FD12 Regular Meeting Schedule:

The Fire District 12 Commissioners were in agreement to hold the Snohomish County Fire Protection District 12 regular monthly meetings on the third Monday of every month, 5pm at the Marysville Fire District Administration Office beginning October 2019.

Training Consortium: Commissioner Cook expressed concern regarding ensuring the Snohomish County Fire Training Academy had processes in place that met all required standards. Chief McFalls shared that the Human Resource Managers and all attending Districts are working together as a collective group to ensure the consortium has established clear processes.

ADJOURN

With no further business, the meeting adjourned at 5:50 pm.

District Secretary

SNOHOMISH COUNTY FIRE DISTRICT NO. 12 - 2019 FINANCIAL SUMMARY

SCFD 12 - EXPENSE FUND 780-70													
	Jan.	Feb.	Mar.	Apr	May	Jun	Jul	Aug	Sep	Oct	Nov	Dec	Totals
Regular Property Tax Levy	3,507.43	43,468.61	78,339.29	897,998.16	, 135,445.55	9,473.90	7,716.32	12,373.75					1,188,323.01
EMS Property Tax Levy	1,693.82	20,885.42	38,565.48	436,806.26	65,825.95	5,195.94	3,728.32	7,089.94					579,791.13
Private Harvest Tax	-	130.38	-	-	317.30	-	-	131.01					578.69
Leasehold Excise Tax	-	227.76	-	-	-	227.76	-	227.76					683.28
Investment Interest	3,283.20	1,729.47	1,833.47	2,628.25	4,269.07	2,787.35	3,124.28	2,209.14					21,864.23
Miscellanous Revenue	-	-	-	-	-	-	-	-					-
TOTAL REVENUES	8,484.45	66,441.64	118,738.24	1,337,432.67	205,857.87	17,684.95	14,568.92	22,031.60	-	-	-	-	1,791,240.34
MFD Interlocal Payment	270,141.60	270,141.60	270,141.60	270,141.60	270,141.60	270,141.60	270,141.60	270,141.60					2,161,132.80
Election Costs		-	-	-	-	-	-	-					-
Accounts Payable	-	6,428.14	21,382.57	5,666.09	62.99	2,406.23	7,714.48	57.35					43,717.85
Investment Fees	71.94	67.48	54.84	56.55	72.25	71.53	72.25	72.25					539.09
Property Tax Refunds	-	698.66	-	-	2,469.42	-	164.11	990.23					4,322.42
Refund Interest	-	-	_		-	-	-	-					-
Subtotal	270,213.54	277,335.88	291,579.01	275,864.24	272,746.26	272,619.36	278,092.44	271,261.43		_		_	2,209,712.16
Eligible Reimbursements		-		-	(1,740.05)		-						(1,740.05)
Pending Warrants/Voids/Reissues					-	-	-	-					-
TOTAL EXPENSES & NONEXP	270,213.54	277,335.88	291,579.01	275,864.24	271,006.21	272,619.36	278,092.44	271,261.43	-	-	-	-	2,207,972.11
Excess(Deficit) Revenue Over Expenses	(261,729.09)	(210,894.24)	(172,840.77)	1,061,568.43	(65,148.34)	(254,934.41)	(263,523.52)	(249,229.83)	0.00	0.00	0.00	0.00	(416,731.77)
FUND BALANCE	1,316,435.45	1,105,541.21	932,700.44	1,994,268.87	1,929,120.53	1,674,186.12	1,410,662.60	1,161,432.77	1,161,432.77	1,161,432.77	1,161,432.77	1,161,432.77	
Budget Report Monthly Total	270,213.54	277,335.88	291,579.01	275,864.24	271,006.21	272,619.36	278,092.44	271,261.43	-	-	-	-	2,207,972.11
Budget Report YTD Total	270,213.54	547,549.42	839,128.43	1,114,992.67	1,385,998.88	1,658,618.24	1,936,710.68	2,207,972.11	2,207,972.11	2,207,972.11	2,207,972.11	2,207,972.11	
* Percentage of Budget Remaining	91.89%	83.57%	74.83%	66.55%	58.42%	50.24%	41.90%	33.76%					
Target Percentage	91.67%	83.33%	75.00%	66.67%	58.33%	50.00%	41.67%	33.33%	25.00%	16.67%	8.33%	0.00%	
Under/(Over) Budget	\$7,563.96	\$8,005.58	(\$5,795.93)	(\$3,882.67)	\$2,888.62	\$8,046.76	\$7,731.82	\$14,247.89					
SCFD 12 - RESERVE FUND - 780-73													
Investment Interest	1,007.53	494.39	730.07	1,049.02	916.27	380.96	814.95	669.59					6,062.78
TOTAL REVENUES	1,007.53	494.39	730.07	1,049.02	916.27	380.96	814.95	669.59	-	-	-	-	6,062.78
Investment Fees	15.44	14.04	15.80	15.79	15.95	15.52	16.07	15.86					124.47
	-	-											
TOTAL EXPENSES & NONEXP	15.44	14.04	15.80	15.79	15.95	15.52	16.07	15.86	-	-	-	-	124.47
		477,455.20	478,169.47	479,202.70	480,103.02	480,468.46	481,267.34	481,921.07	481,921.07	481,921.07	481,921.07	481,921.07	
FUND BALANCE	476,974.85	477,455.20	470,103.47	475,202.70	400,103.02	,	,						
FUND BALANCE Net change in cash position	(260,737.00)	(210,413.89)	(172,126.50)	1,062,601.66	(64,248.02)	(254,568.97)	(262,724.64)	(248,576.10)	0.00	0.00 1,643,353.84	0.00	0.00	(410,793.46)

Snohomish County Fire Protection District No. 12 Fund Resources and Uses Arising From Cash Transactions For the Month Ended August 31, 2019

		Total for all Funds (Memo Only)	Current Expense 780-70	Reserve/Capital 780-73
Beginning Cash a	nd Investments			
30810	Reserved	10,694.43	10,694.43	
30880	Unreserved	1,881,235.51	1,399,968.17	481,267.34
388/588	Prior Period Adjustments, Net	港	5	-
Revenues				
310	Taxes	19,463.69	19,463.69	÷
320	Licenses and Permits		12	5
330	Intergovernmental Revenues	358.77	358.77	÷
340	Charges for Goods and Services		1. J.	
350	Fines and Penalties	-		÷.
360	Miscellaneous Revenues	2,878.73	2,209.14	669.59
Total Revenues		22,701.19	22,031.60	669.59
Expenditures				
510	General Government		-	-
520	Public Safety	271,277.29	271,261.43	15.86
Total Expenditu	ires:	271,277.29	271,261.43	15.86
	icy) Revenues over Expenditures:	(248,576.10)	(249,229.83)	653.73
	n Fund Resources			
391-393, 596	Debt Proceeds	-	1	
397	Transfers-In	÷.	÷	-
385	Special or Extraordinary Items	-		
386 / 389	Custodial Activities	-	12	(E
381, 395, 398	Other Resources	-	-	-
	eases in Fund Resources:			
Other Decreases	in Fund Resources			
594-595	Capital Expenditures	. <u></u>	12 C	12
591-593, 599	Debt Service			
597	Transfers-Out			220
585	Special or Extraordinary Items	-		
586 / 589	Custodial Activities	-		
	reases in Fund Resources:		· · · · · · · · · · · · · · · · · · ·	-
	ase) in Cash and Investments	(248,576.10)	(249,229.83) -	653.73
Ending Cash and		、=,• 1	(= : :)==::::)	
50810	Reserved			
50880	Unreserved	1,643,353.84	1,161,432.77	481,921.07
	sh and Investments	1,643,353.84	1,161,432.77	481,921.07

19/09/05-13:49	Snohomish County Financial S	System - Fiscal Year 2019 - Proc	duction September 05 2019	Page:

GL787

Summary Trial Balance M/E

Period 8 ending August 31, 2019

31, 2019

Report Format 009

84

```
Fnd 780 Fire Dist No 12
```

			Opening Balance	Current Debits	Current Credits	Ending Balance
Fire Dist H	No 12 Expense					
Assets	*					
780 1701110	0	Cash	4,943.91	291,014.03	287,297.18-	8,660.76
780 1701140	0	Invested in County Pool	795,000.00	0.00	0.00	795,000.00
780 1701800	0	Investments	610,718.69	17,245.32	270,192.00-	357,772.01
780 1702110	0	Taxes Receivable	1,597,652.34	2,151.60	18,781.11-	1,581,022.83
780 1702420	D	Treasurer SCIP Interest R	6,501.48	1,468.27	1,071.82-	6,897.93
Act 001	Assets	-	3,014,816.42	311,879.22	577,342.11-	2,749,353.53
				·		=,,13,000100
Liabilitie	25					
780 2701340	D	Vouchers Payable	0.00	57.35	57.35-	0.00
780 2702900	0	Due To Other Governments	1,583,450.20-	0.00	0.00	1,583,450.20-
780 2705700)	Deferred Revenue	1,597,652.34-	18,781.11	2,151.60-	1,581,022.83-
Act 002	Liabilitie	s	3,181,102.54-	18,838.46	2,208.95-	3,164,473.03-
Revenues						
780 3701110)	Real & Personal Prop	1,745,318.26-	990.23	19,463.69-	1,763,791,72-
780 3701210)	Private Harvest	447.68-	0.00	131.01-	578,69-
780 3701720)	Leasehold Excise Tax	455.52-	0.00	227.76-	683.28-
780 3706111	-	Investment Interest	10,563.77-	50.00	1,137.32-	11,651.09-
780 3706112	2	County Pool Interest	9,840.30-	22,25	1,468.27-	11,286.32-
780 3708600)	Agency Deposits	1,740.05-	0.00	0.00	1,740.05-
Act 003	Revenues		1,768,365.58-	1,062.48	22,428.05-	1,789,731.15-
Expenses						
780 5705597		Operating Transfers-Out	1,890,991.20	270,141.60	0.00	2,161,132.80
780 5708666		Agency Issues	12,554.69	17.48	0.00	12,572.17
780 5709907		Non Employee Comp (1099)	31,105.81	39.87	0.00	31,145.68
Act 005	Expenses		1,934,651.70	270,198.95	0.00	2,204,850.65
Sub 770	Fire Dist No	o 12 Expense	0.00	601,979.11	601,979.11-	0.00

0 • C

	4,943,91	-ŀ
	795,000.00	ł
	610,718.69	÷
003		
	1 · 4 1 C · 6 6 2 · • 0 G	
	0 • C	



1.161.432.776+

19/09/05-13:49	Snohomish County Financial System - Fiscal Year 2019 - Production	September 05 2019 Page: 05
GL787	Summary Trial Balance M/E	Report Format 009
	Period 8 ending August 31, 2019	Transaction status 2

Fnd 760 Fire Dist No 12

			Opening	Current	Current	Ending
			Balance	Debits	Credits	Balance
Fire Dist N	lo 12 Reserve					
Assets						
780 1731110)	Cash	0.98	590.09	591.00-	0.07
780 1731140	1	Invested in County Pool	447,000.00	0.00	0.00	447,000.00
780 1731800		Investments	34,266.36	657.99	3.35-	34,921.00
780 1732420		Treasurer SCIP Interest R	3,655.30	825.55	602.60-	3,878.25
Act 001	Assets	2	484,922.64	2,073.63	1,196.95-	485,799.32
Liabilitie	s					
780 2732900		Due To Other Governments	478,953.26-			478,953.26-
Act 002	Liabilities		478,953.26-	0.00	0.00	478,953.26-
Revenues						
780 3736111		Investment Interest	436.54-	3.35	66.99-	500.18-
780 3736112		County Pool Interest	5,532.84-	12.51	825.55 -	6,345.88-
Act 003	Revenues		5,969.38-	15.86	892.54-	6,846.06-
Sub 773	Fire Dist No	- 12 Reserve	0.00	2,089.49	2,089.49-	0.00
Fnd 780	Fire Dist No	12	0.00	604,068.60	604,068.60-	0.00

		0 • 98 +
	447,0	C0 • 00 +
	34,2	66•36 🔹
003		
	481 2	67 • 34G +
		0 • C
		0-0
		0.07 +
	417.0	
003		00.00 +
003	34,9	00.00 +

SNOHOMISH COUNTY

Fund Revenue Distribution For Period

From 08-01-2019 To 08-31-2019

District F	und	Account	Description	Year	Period Revenue
IRE DIST	RICT 12	2			
7	80900	FIRE DIST 12 EXPENSE			
		7803701110	Real & Personal Prop	2019	\$9,991.79
				2018	\$1,066.95
				2017	\$74.84
				2010	\$86.13
				2009	\$82.70
				2008	\$54.13
				2007	\$61.18
				2006	\$43.3
				2005	\$43.20
				2004	\$68.58
				2003	\$68.00
				2002	\$67.22
				Fund Total:	\$11,708.0
71	80925	FIRE DIST 12 EMS			
		7803709251110	Real/Pers Prop Tx	2019	\$5,778.9
				2018	\$662.84
				2017	\$72,45
				2010	\$34.80
				2009	\$37.85
				2008	\$19.37
				2007	\$21.93
				2006	\$24.56
				2005	\$24.38
				2004	\$29.79
				2003	\$29.53
				2002	\$28,92
				Fund Total:	\$6,765.37
78	81773	MARYSVILLE FIRE DIST RESERVE 7813738600	Dopping Ed Manuer de Doppedie	0040	R047 004 07
		7613736600	Reserve Fd-Marysville Deposit	2019	\$617,891.97
70	01000			Fund Total:	\$617,891.97
18	81900	MARYSVILLE FIRE DIST 7813708600	Marysville Expense Deposit	2019	\$1,321,196.47
				Fund Total:	\$1,321,196.47

~~~



## SNOHOMISH COUNTY

#### Property Tax/Special Assessment Fund Activity From 08-01-2019 To 08-31-2019 District: FIRE DISTRICT 12

| Year  | Account Number              | Beginning<br>Balance | Certification<br>Adjustments | Receipts and<br>Adjustments | Ending<br>Balance |
|-------|-----------------------------|----------------------|------------------------------|-----------------------------|-------------------|
| Fund: | 780900 FIRE DIST 12 EXPENSE |                      |                              |                             |                   |
| 2019  | 7801702110                  | \$1,040,038.98       | \$868,71                     | \$9,991.79                  | \$1,030,915.90    |
| 2018  |                             | \$17,934.76          | \$3,33                       | \$1,066.95                  | \$16,871.14       |
| 2017  |                             | \$9,363.31           | \$0.00                       | \$74.84                     | \$9,288.47        |
| 2016  |                             | \$2,202.00           | \$0.00                       | \$0.00                      | \$2,202.00        |
| 2015  |                             | \$1,359,45           | (\$144.60)                   | \$0.00                      | \$1,214.85        |
| 2014  |                             | \$800.29             | \$0.00                       | \$0.00                      | \$800.29          |
| 2013  |                             | \$539.17             | \$0.00                       | \$0.00                      | \$539.17          |
| 2012  |                             | \$897.54             | \$0.00                       | \$0.00                      | \$897,54          |
| 2011  |                             | \$317.35             | \$0.00                       | \$0.00                      | \$317.35          |
| 2010  |                             | \$647.66             | \$0.00                       | \$86.13                     | \$561.53          |
| 2009  |                             | \$532.98             | \$0.00                       | \$82.70                     | \$450.28          |
| 2008  |                             | \$279.80             | \$0.00                       | \$54.13                     | \$225.67          |
| 2007  |                             | \$180.95             | \$0.00                       | \$61.18                     | \$119.77          |
| 2006  |                             | \$115.26             | \$0,00                       | \$43.31                     | \$71.95           |
| 2005  |                             | \$136,45             | \$0.00                       | \$43.20                     | \$93.25           |
| 2004  |                             | \$179,89             | \$0.00                       | \$68.58                     | \$111.31          |
| 2003  |                             | \$148.77             | \$0.00                       | \$68.06                     | \$80.71           |
| 2002  |                             | \$74.38              | \$0.00                       | \$67.22                     | \$7.16            |
| 2000  |                             | \$0.08               | \$0.00                       | \$0.00                      | \$0.08            |
| 1999  |                             | \$265.38             | \$0.00                       | \$0.00                      | \$265.38          |
|       | Fund Total:                 | \$1,076,014.45       | \$727.44                     | \$11,708.09                 | \$1,065,033.80    |
| Fund: | 780925 FIRE DIST 12 EMS     |                      |                              |                             |                   |
| 2019  | 7801709252110               | \$507,069.44         | \$1,163.29                   | \$5,778.95                  | \$502,453.78      |
| 2018  |                             | \$8,353.45           | \$1.50                       | \$662.84                    | \$7,692.11        |
| 2017  |                             | \$3,143,77           | \$0.00                       | \$72,45                     | \$3,071.32        |
| 2016  |                             | \$723,83             | \$0.00                       | \$0.00                      | \$723.83          |
| 2015  |                             | \$453.93             | (\$48.28)                    | \$0.00                      | \$405.65          |
| 2014  |                             | \$267.00             | \$0.00                       | \$0.00                      | \$267.00          |
| 2013  |                             | \$179.71             | \$0.00                       | \$0.00                      | \$179.71          |
| 2012  |                             | \$299.10             | \$0.00                       | \$0.00                      | \$299.10          |
| 2011  |                             | \$113.63             | \$0.00                       | \$0.00                      | \$113.63          |
| 2010  |                             | \$261.95             | \$0.00                       | \$34.80                     | \$227.15          |
| 2009  |                             | \$244.00             | \$0.00                       | \$37.85                     | \$206.15          |
| 2008  |                             | \$100.12             | \$0.00                       | \$19.37                     | \$80.75           |
| 2007  |                             | \$64.98              | \$0.00                       | \$21.93                     | \$43.05           |
| 2006  |                             | \$65.31              | \$0.00                       | \$24.56                     | \$40.75           |
| 2005  |                             | \$76.83              | \$0.00                       | \$24.38                     | \$52,45           |
| 2004  |                             | \$78.47              | \$0.00                       | \$29.79                     | \$48.68           |
| 003   |                             | \$64.56              | \$0.00                       | \$29.53                     | \$35.03           |
| 002   |                             | \$31.93              | \$0.00                       | \$28.92                     | \$3.01            |
| 000   |                             | \$0.34               | \$0.00                       | \$0.00                      | \$0.34            |
| 999   |                             | \$45.32              | \$0.00                       | \$0.00                      | \$45.32           |
|       | Fund Total:                 | \$521,637.67         | \$1,116.51                   | \$6,765.37                  | \$515,988.81      |
|       | District Total:             | \$1,597,652.12       | \$1,843.95                   | \$18,473.46                 | \$1,581,022.61    |



# SNOHOMISH COUNTY

#### Property Tax/Special Assessment Fund Activity From 08-01-2019 To 08-31-2019 District: FIRE DISTRICT 20

| Үеаг А  | Account Number                     | Beginning<br>Balance | Certification<br>Adjustments | Receipts and<br>Adjustments | Ending<br>Balance |
|---------|------------------------------------|----------------------|------------------------------|-----------------------------|-------------------|
| Fund: 7 | 788900 FIRE DISTRICT NO.20 EXPENSE |                      |                              |                             |                   |
| 2003 7  | 7881702110                         | (\$0.05)             | \$0.00                       | \$0.00                      | (\$0.05           |
| 2002    |                                    | (\$0.06)             | \$0.00                       | \$0.00                      | (\$0.06           |
| 2001    |                                    | \$0.10               | \$0.00                       | \$0,00                      | \$0,10            |
| 2000    |                                    | \$0.06               | \$0.00                       | \$0.00                      | \$0.06            |
|         | Fund Total:                        | \$0.05               | \$0.00                       | \$0.00                      | \$0.05            |
| Fund: 7 | 788925 FIRE DISTRICT NO.20 E.M.S.  |                      |                              |                             |                   |
| 2003 7  | 7881709252110                      | \$0.03               | \$0.00                       | \$0.00                      | \$0.03            |
| 2000    |                                    | \$0.13               | \$0.00                       | \$0.00                      | \$0.13            |
| 1998    |                                    | \$0.01               | \$0.00                       | \$0.00                      | \$0.01            |
|         | Fund Total:                        | \$0.17               | \$0.00                       | \$0.00                      | \$0.17            |
|         | District Total:                    | \$0.22               | \$0.00                       | \$0,00                      | \$0.22            |

# FD 12 Expense YTD - Revenues

Marysville Fire District MCAG #: 0182

з.

Time: 09:00:47

| 7 | Date: | 09/09/2019 |
|---|-------|------------|
|   | Date. | 0/10/2017  |

| MCAG #: 013    | 82                                                 |                                       |           |              | Page:          |      |
|----------------|----------------------------------------------------|---------------------------------------|-----------|--------------|----------------|------|
| 002 FD12 - Ex  | pense Fund 780-70                                  | · · · · · · · · · · · · · · · · · · · |           |              |                |      |
| Revenues       |                                                    | Amt Budgeted                          | August    | YTD          | Remaining      |      |
| 310            |                                                    |                                       |           |              |                |      |
| 311 10 00 0-02 | Real and Personal Property Taxes<br>- Regular Levy | 0.00                                  | 12,373.75 | 1,188,323.01 | (1,188,323.01) | 0.0% |
| 311 12 00 0-02 | Real and Personal Property Taxes<br>- EMS Levy     | 0.00                                  | 7,089.94  | 579,791.13   | (579,791.13)   | 0.0% |
| 310            |                                                    | 0.00                                  | 19,463.69 | 1,768,114.14 | (1,768,114.14) | 0.0% |
| 330            |                                                    |                                       |           |              |                |      |
| 337 01 00 0-02 | Leasehold Excise Tax<br>Distributions              | 0.00                                  | 227.76    | 683.28       | (683.28)       | 0.0% |
| 337 02 00 0-02 | Timber Excise Tax Distributions                    | 0.00                                  | 131.01    | 578.69       | (578.69)       | 0.0% |
| 330            |                                                    | 0.00                                  | 358.77    | 1,261.97     | (1,261.97)     | 0.0% |
| 360            |                                                    |                                       |           |              |                |      |
| 361 11 00 0-02 | LGIP Investment Interest                           | 0.00                                  | 1,137.32  | 12,025.78    | (12,025.78)    | 0.0% |
| 361 12 00 0-02 | SCIP Investment Interest                           | 0.00                                  | 1,071.82  | 9,838.45     | (9,838.45)     | 0.0% |
| 369 91 00 0-02 | Miscellaneous Revenues                             | 0.00                                  | 0.00      | 0.00         | 0.00           | 0.0% |
| 360            |                                                    | 0.00                                  | 2,209.14  | 21,864.23    | (21,864.23)    | 0.0% |
| 390            |                                                    |                                       |           |              |                |      |
| 395 10 00 0-02 | Sale of Capital Assets                             | 0.00                                  | 0.00      | 0.00         | 0.00           | 0.0% |
| 390            |                                                    | 0.00                                  | 0.00      | 0.00         | 0.00           | 0.0% |
| Fund Revenues  |                                                    | 0.00                                  | 22,031.60 | 1,791,240.34 | (1,791,240.34) | 0.0% |
| Fund Excess/(D | eficit):                                           | 0.00                                  | 22,031.60 | 1,791,240.34 |                |      |

# FD 12 Reserve YTD - Revenues

| Marysville Fire Distri<br>MCAG #: 0182 | ict                                                                                                             |              |        | Time: 09:01:06 |          | 09/09/2019 |
|----------------------------------------|-----------------------------------------------------------------------------------------------------------------|--------------|--------|----------------|----------|------------|
| MCAG #: 0182                           |                                                                                                                 |              |        |                | Page:    | 1          |
| 003 FD12 - Reserve Fu                  | nd 780-73                                                                                                       |              |        |                |          |            |
| Revenues                               |                                                                                                                 | Amt Budgeted | August | YTD            | Remainin | ng         |
| 360                                    |                                                                                                                 |              |        |                |          |            |
| 361 11 00 0-03 LGIP In                 | vestment Interest                                                                                               | 0.00         | 66.99  | 526.51         | (526.5   | 1) 0.0%    |
| 361 12 00 0-03 SCIP In                 | vestment Interest                                                                                               | 0.00         | 602.60 | 5,536.27       | (5,536.2 | 7) 0.0%    |
| 360                                    |                                                                                                                 | 0.00         | 669.59 | 6,062.78       | (6,062.7 | 8) 0.0%    |
| Fund Revenues:                         | 1998 - 1998 - 1998 - 1998 - 1998 - 1998 - 1998 - 1998 - 1998 - 1998 - 1998 - 1998 - 1998 - 1998 - 1998 - 1998 - | 0.00         | 669.59 | 6,062.78       | (6,062.7 | 8) 0.0%    |
| Fund Excess/(Deficit):                 |                                                                                                                 | 0.00         | 669.59 | 6,062.78       |          |            |

æ

# FD 12 Expense YTD - Expenses

Marysville Fire District MCAG #: 0182

Time: 09:00:56 Date: 09/09/2019

| MCAG #: 01     | 82                                               |                |              | 1111 <b>C</b> . 07.00.5 | Page:        | 1      |
|----------------|--------------------------------------------------|----------------|--------------|-------------------------|--------------|--------|
| 002 FD12 - Ex  | pense Fund 780-70                                |                |              |                         |              |        |
| Expenditures   |                                                  | - Amt Budgeted | August       | YTD                     | Remaining    |        |
| 520            |                                                  |                |              |                         |              | ļ      |
| 522 10 41 0-02 | Snohomish County Financial<br>Services           | 250.00         | 39.87        | 132.30                  | 117.70       | 52.9%  |
| 522 10 41 5-02 | State Audit                                      | 3,000.00       | 0.00         | 0.00                    | 3,000.00     | 0.0%   |
| 522 10 45 0-02 | Election Expenditures                            | 25,000.00      | 0.00         | 0.00                    | 25,000.00    | 0.0%   |
| 522 10 45 3-02 | Property Assessments - Surface<br>Water Mgmt     | 880.00         | 0.00         | 690.58                  | 189.42       | 78.5%  |
| 522 10 49 0-02 | Unanticipated Legislative<br>Expenditures        | 5,000.00       | 17.48        | 154.31                  | 4,845.69     | 3.1%   |
| 522 10 49 3-02 | Tax Refund Interest                              | 50.00          | 0.00         | 0.00                    | 50.00        | 0.0%   |
| 522 10 49 5-02 | Refunded Property Taxes                          | 3,500.00       | 990.23       | 4,322.42                | (822.42)     | 123.5% |
| 522 16 41 3-02 | Legal & Professional Services                    | 50,000.00      | 0.00         | 41,000.61               | 8,999.39     | 82.0%  |
| 522 16 41 9-02 | Snohomish County - Investment<br>Fees            | 650.00         | 72.25        | 539.09                  | 110.91       | 82.9%  |
| 210            |                                                  | 88,330.00      | 1,119.83     | 46,839.31               | 41,490.69    | 53.0%  |
| 522 20 45 0-02 | MFD Interlocal Agreement -<br>Regular Levy Funds | 2,177,000.00   | 181,236.67   | 1,538,798.29            | 638,201.71   | 70.7%  |
| 220            |                                                  | 2,177,000.00   | 181,236.67   | 1,538,798.29            | 638,201.71   | 70.7%  |
| 522 70 45 0-02 | MFD Interlocal Agreement -<br>EMS Levy Funds     | 1,068,000.00   | 88,904.93    | 622,334.51              | 445,665.49   | 58.3%  |
| 270            |                                                  | 1,068,000.00   | 88,904.93    | 622,334.51              | 445,665.49   | 58.3%  |
| 520            |                                                  | 3,333,330.00   | 271,261.43   | 2,207,972.11            | 1,125,357.89 | 66.2%  |
| Fund Expenditu | und Expenditures:                                |                | 271,261.43   | 2,207,972.11            | 1,125,357.89 | 66.2%  |
| Fund Excess/(D | eficit):                                         | (3,333,330.00) | (271,261.43) | (2,207,972.11)          |              |        |

| FD 12 Reserve | <b>YTD - Expenses</b> |
|---------------|-----------------------|

|                              |                                       |              | Linpolise |          |        |                |      |             |
|------------------------------|---------------------------------------|--------------|-----------|----------|--------|----------------|------|-------------|
| Marysville Fi<br>MCAG #: 013 |                                       |              |           | Time: 09 | :01:13 | Date:<br>Page: | 09/0 | 9/2019<br>1 |
| 003 FD12 - Re                | eserve Fund 780-73                    |              |           |          |        |                |      |             |
| Expenditures                 |                                       | Amt Budgeted | August    | У        | TD     | Remaini        | ng   |             |
| 520                          |                                       |              |           |          |        |                |      |             |
| 522 16 41 9-03               | Snohomish County - Investment<br>Fees | 500.00       | 15.86     | 12       | 4.47   | 375.           | 53   | 24.9%       |
| 520                          |                                       | 500.00       | 15.86     | 12       | 4.47   | 375.           | 53   | 24.9%       |
| Fund Expendit                | ures:                                 | 500.00       | 15.86     | 12       | 4.47   | 375.           | 53   | 24.9%       |
| Fund Excess/(D               | eficit):                              | (500.00)     | (15.86)   | (124     | .47)   |                |      |             |

| <u>FIRE DISTRICT 12 - EXPENSE FUND</u><br>FINANCIAL SUMMARY OF CASH RECEIPTS AND DISBURSEN                                                                                                                                                                                                                                                                          | MENTS                                                                                            |                                       | Aug-19 |
|---------------------------------------------------------------------------------------------------------------------------------------------------------------------------------------------------------------------------------------------------------------------------------------------------------------------------------------------------------------------|--------------------------------------------------------------------------------------------------|---------------------------------------|--------|
| Cash on hand at beginning of the month:                                                                                                                                                                                                                                                                                                                             |                                                                                                  | \$1,410,662.60                        |        |
| Income for the month:                                                                                                                                                                                                                                                                                                                                               |                                                                                                  |                                       |        |
| Regular Levy Property Taxes                                                                                                                                                                                                                                                                                                                                         | \$12,373.75                                                                                      |                                       |        |
| EMS Levy Property Taxes                                                                                                                                                                                                                                                                                                                                             | \$7 <i>,</i> 089.94                                                                              |                                       |        |
| Private Harvest Taxes                                                                                                                                                                                                                                                                                                                                               | \$131.01                                                                                         |                                       |        |
| Leasehold Excise Taxes                                                                                                                                                                                                                                                                                                                                              | \$227.76                                                                                         |                                       |        |
| 08/31 Investment Interest                                                                                                                                                                                                                                                                                                                                           | \$2,209.14                                                                                       |                                       |        |
| Total Income for the month:                                                                                                                                                                                                                                                                                                                                         |                                                                                                  | \$22,031.60                           |        |
| Expenditures for the month:                                                                                                                                                                                                                                                                                                                                         |                                                                                                  |                                       |        |
| Interest on Refunded Taxes                                                                                                                                                                                                                                                                                                                                          | \$0.00                                                                                           |                                       |        |
| Property Tax Refunds                                                                                                                                                                                                                                                                                                                                                | (\$990.23)                                                                                       |                                       |        |
| 08/23 - A/P - Warrants Approved 08/21                                                                                                                                                                                                                                                                                                                               | (\$57.35)                                                                                        |                                       |        |
| 08/31 - Sno Co Investment Fees                                                                                                                                                                                                                                                                                                                                      | (\$72.25)                                                                                        |                                       |        |
| 08/29 - MFD Interlocal Payment                                                                                                                                                                                                                                                                                                                                      | (\$270,141.60)                                                                                   |                                       |        |
| Total Expenditures for the month:                                                                                                                                                                                                                                                                                                                                   |                                                                                                  | (\$271,261.43)                        |        |
|                                                                                                                                                                                                                                                                                                                                                                     |                                                                                                  |                                       |        |
| Cash on hand as of 08/31/2019                                                                                                                                                                                                                                                                                                                                       | -                                                                                                | \$1,161,432.77                        |        |
|                                                                                                                                                                                                                                                                                                                                                                     | =                                                                                                | \$1,161,432.77                        |        |
| Cash on hand as of 08/31/2019<br><u>FIRE DISTRICT 12 - RESERVE FUND</u><br>FINANCIAL SUMMARY OF CASH RECEIPTS AND DISBURSEN                                                                                                                                                                                                                                         | -<br>=<br>MENTS                                                                                  | \$1,161,432.77                        |        |
| FIRE DISTRICT 12 - RESERVE FUND                                                                                                                                                                                                                                                                                                                                     | -<br>=<br>MENTS                                                                                  | \$1,161,432.77<br>\$481,267.34        |        |
| FIRE DISTRICT 12 - RESERVE FUND<br>FINANCIAL SUMMARY OF CASH RECEIPTS AND DISBURSEN                                                                                                                                                                                                                                                                                 | -<br>=<br>MENTS                                                                                  |                                       |        |
| FIRE DISTRICT 12 - RESERVE FUND<br>FINANCIAL SUMMARY OF CASH RECEIPTS AND DISBURSEN<br>Cash on hand at beginning of the month:<br>Income for the month:<br>08/31 Investment Interest                                                                                                                                                                                | -<br>#<br>#<br>#<br>#<br>#<br>#<br>#<br>#<br>#<br>#<br>#<br>#<br>#<br>#<br>#<br>#<br>#<br>#<br># |                                       |        |
| FIRE DISTRICT 12 - RESERVE FUND<br>FINANCIAL SUMMARY OF CASH RECEIPTS AND DISBURSEN<br>Cash on hand at beginning of the month:<br>Income for the month:                                                                                                                                                                                                             |                                                                                                  |                                       |        |
| FIRE DISTRICT 12 - RESERVE FUND<br>FINANCIAL SUMMARY OF CASH RECEIPTS AND DISBURSEN<br>Cash on hand at beginning of the month:<br>Income for the month:<br>08/31 Investment Interest                                                                                                                                                                                |                                                                                                  | \$481,267.34                          |        |
| FIRE DISTRICT 12 - RESERVE FUND<br>FINANCIAL SUMMARY OF CASH RECEIPTS AND DISBURSEN<br>Cash on hand at beginning of the month:<br>Income for the month:<br>08/31 Investment Interest<br>Total Income for the month:                                                                                                                                                 |                                                                                                  | \$481,267.34                          |        |
| FIRE DISTRICT 12 - RESERVE FUND<br>FINANCIAL SUMMARY OF CASH RECEIPTS AND DISBURSEN<br>Cash on hand at beginning of the month:<br>Income for the month:<br>08/31 Investment Interest<br>Total Income for the month:<br>Expenditures for the month:                                                                                                                  | \$669.59                                                                                         | \$481,267.34                          |        |
| FIRE DISTRICT 12 - RESERVE FUND         FINANCIAL SUMMARY OF CASH RECEIPTS AND DISBURSEN         Cash on hand at beginning of the month:         Income for the month:         08/31 Investment Interest         Total Income for the month:         08/31 - Sno Co Investment Fees                                                                                 | \$669.59                                                                                         | \$481,267.34<br>\$669.59              |        |
| FIRE DISTRICT 12 - RESERVE FUND         FINANCIAL SUMMARY OF CASH RECEIPTS AND DISBURSEN         Cash on hand at beginning of the month:         Income for the month:         08/31 Investment Interest         Total Income for the month:         08/31 - Sno Co Investment Fees         Total Expenditures for the month:         Cash on hand as of 08/31/2019 | \$669.59<br>(\$15.86)<br>-<br>-                                                                  | \$481,267.34<br>\$669.59<br>(\$15.86) |        |
| FIRE DISTRICT 12 - RESERVE FUND         FINANCIAL SUMMARY OF CASH RECEIPTS AND DISBURSEN         Cash on hand at beginning of the month:         Income for the month:         08/31 Investment Interest         Total Income for the month:         08/31 - Sno Co Investment Fees         Total Expenditures for the month:         Cash on hand as of 08/31/2019 | \$669.59<br>(\$15.86)<br>-<br>-<br>                                                              | \$481,267.34<br>\$669.59<br>(\$15.86) |        |
| FIRE DISTRICT 12 - RESERVE FUND         FINANCIAL SUMMARY OF CASH RECEIPTS AND DISBURSEN         Cash on hand at beginning of the month:         Income for the month:         08/31 Investment Interest         Total Income for the month:         08/31 - Sno Co Investment Fees         Total Expenditures for the month:         Cash on hand as of 08/31/2019 | \$669.59<br>(\$15.86)<br>-<br>-                                                                  | \$481,267.34<br>\$669.59<br>(\$15.86) |        |

#### SCFD #12 - EXPENSE FUND - 780-70

#### Statement C-4

#### YEAR-TO-DATE - 2019

| BARS<br>CODE      |                                    | January      | February     | March        | April        | May          | June         | July         | August | September | October | November | December | YTD          |
|-------------------|------------------------------------|--------------|--------------|--------------|--------------|--------------|--------------|--------------|--------|-----------|---------|----------|----------|--------------|
| Beginning Cash a  | nd Investments                     |              |              |              |              |              |              |              |        |           |         |          |          |              |
| 30810             | Reserved                           | 61,419.94    | -            | -            | -            | 203,522.20   | 179,633.82   | 95,924.83    |        |           |         |          |          | 61,419.94    |
| 30880             | Unreserved                         | 1,516,744.60 | 1,316,435.45 | 1,105,541.21 | 932,700.44   | 1,790,746.67 | 1,749,486.71 | 1,578,261.29 |        |           |         |          |          | 1,516,744.60 |
| 388/588           | Prior Period Adjustments, net      | -            | -            | -            | -            | -            | -            | -            | -      | -         | -       | -        | -        | -            |
| Revenues          | ·                                  |              |              |              |              |              |              |              |        |           |         |          |          |              |
| 310               | Taxes                              | 5,201.25     | 64,354.03    | 116,904.77   | 1,334,804.42 | 201,271.50   | 14,669.84    | 11,444.64    |        |           |         |          |          | 1,748,650.45 |
| 320               | Licenses and Permits               | -            | -            | -            | -            | -            | -            | -            |        |           |         |          |          | -            |
| 330               | Intergovernmental Revenues         | -            | 358.14       | -            | -            | 317.30       | 227.76       | -            |        |           |         |          |          | 903.20       |
| 340               | Charges for Goods and Services     | -            | -            | -            | -            | -            | -            | -            |        |           |         |          |          | -            |
| 350               | Fines and Forfeits                 | -            | -            | -            | -            | -            | -            | -            |        |           |         |          |          | -            |
| 360               | Miscellaneous Revenues             | 3,283.20     | 1,729.47     | 1,833.47     | 2,628.25     | 4,269.07     | 2,787.35     | 3,124.28     |        |           |         |          |          | 19,655.09    |
| Total Revenues:   | ·                                  | 8,484.45     | 66,441.64    | 118,738.24   | 1,337,432.67 | 205,857.87   | 17,684.95    | 14,568.92    | -      | -         | -       | -        | -        | 1,769,208.74 |
| Expenditures      |                                    |              |              |              |              |              |              |              |        |           |         |          |          |              |
| 520               | Public Safety                      | 270,213.54   | 277,335.88   | 291,579.01   | 275,864.24   | 271,006.21   | 272,619.36   | 278,092.44   |        |           |         |          |          | 1,936,710.68 |
| Total Expenditu   | res:                               | 270,213.54   | 277,335.88   | 291,579.01   | 275,864.24   | 271,006.21   | 272,619.36   | 278,092.44   | -      | -         | -       | -        | -        | 1,936,710.68 |
| Excess (Deficien  | cy) Revenues Over Expenditures:    | (261,729.09) | (210,894.24) | (172,840.77) | 1,061,568.43 | (65,148.34)  | (254,934.41) | (263,523.52) | -      | -         | -       | -        | -        | (167,501.94) |
| Other Increases i | n Fund Resources                   |              |              |              |              |              |              |              |        |           |         |          |          |              |
| 391-393, 596      | Debt proceeds                      | -            | -            | -            | -            | -            | -            | -            | -      | -         | -       | -        | -        | -            |
| 397               | Transfers-In                       | -            | -            | -            | -            | -            | -            | -            | -      | -         | -       | -        | -        | -            |
| 385               | Special or Extraordinary Items     | -            | -            | -            | -            | -            | -            | -            | -      | -         | -       | -        | -        | -            |
| 386 / 389         | Custodial Activities               | -            | -            | -            | -            | -            | -            | -            | -      | -         | -       | -        | -        | -            |
| 381, 395, 398     | Other Resources                    | -            | -            | -            | -            | -            | -            | -            | -      | -         | -       | -        | -        | -            |
| Total Other Incr  | eases in Fund Resources:           | -            | -            | -            | -            | -            | -            | -            | -      | -         | -       | -        | -        | -            |
| Other Decreases   | in Fund Resources                  |              |              |              |              |              |              |              |        |           |         |          |          |              |
| 594-595           | Capital Expenditures               | -            | -            | -            | -            | -            | -            | -            | -      | -         | -       | -        | -        | -            |
| 591-593, 599      | Debt Service                       | -            | -            | -            | -            | -            | -            | -            | -      | -         | -       | -        | -        | -            |
| 597               | Transfers-Out                      | -            | -            | -            | -            | -            | -            | -            | -      | -         | -       | -        | -        | -            |
| 585               | Special or Extraordinary Items     | -            | -            | -            | -            | -            | -            | -            | -      | -         | -       | -        | -        | -            |
| 586 / 589         | Custodial Activities               | -            | -            | -            | -            | -            | -            | -            | -      | -         | -       | -        | -        | -            |
| Total Other Dec   | reases in Fund Resources:          | -            | -            | -            | -            | -            | -            | -            | -      | -         | -       | -        | -        | -            |
| Increase (Decrea  | ase) in Cash and Investments       | (261,729.09) | (210,894.24) | (172,840.77) | 1,061,568.43 | (65,148.34)  | (254,934.41) | (263,523.52) | -      | -         | -       | -        | -        | (167,501.94) |
| Ending Cash and   | Investments                        |              |              |              |              |              |              |              |        |           |         |          |          |              |
| 50810             | Reserved                           | -            | -            | -            | 203,522.20   | 179,633.82   | 95,924.83    | 10,694.43    | -      | -         | -       | -        | -        | 179,633.82   |
| 50880             | Unreserved                         | 1,316,435.45 | 1,105,541.21 | 932,700.44   | 1,790,746.67 | 1,749,486.71 | 1,578,261.29 | 1,399,968.17 | -      | -         | -       | -        | -        | 1,231,028.78 |
|                   |                                    |              |              |              |              |              |              |              |        |           |         |          |          |              |
| 384               | Proceeds From Sales of Investments |              | 240 838 00   | 270 142 00   |              | 265 654 00   | 275 600 00   | 227 857 00   |        |           |         |          |          | 1 280 091 00 |

| 384 | Proceeds From Sales of Investments | -          | 240,838.00 | 270,142.00 | -          | 265,654.00 | 275,600.00 | 227,857.00 |  |  | 1,280,091.00 |
|-----|------------------------------------|------------|------------|------------|------------|------------|------------|------------|--|--|--------------|
| 584 | Purchase of Investments            | 944,179.38 | 2,363.50   | 97,862.22  | 944,179.38 | 346,804.62 | 10,818.02  | 18,993.41  |  |  | 2,365,200.53 |

#### SCFD #12 - RESERVE - 780-73

#### Statement C-4

#### YEAR-TO-DATE - 2019

| BARS<br>CODE       |                                    | January    | February   | March      | April      | Мау        | June       | July       | August     | September | October | November | December | YTD        |
|--------------------|------------------------------------|------------|------------|------------|------------|------------|------------|------------|------------|-----------|---------|----------|----------|------------|
| Beginning Cash an  | d Investments                      |            |            |            |            |            |            |            |            |           |         |          |          |            |
| 30810              | Reserved                           | -          | -          | -          | -          | -          | -          | -          | -          | -         | -       | -        | -        | -          |
| 30880              | Unreserved                         | 475,982.76 | 476,974.85 | 477,455.20 | 478,169.47 | 479,202.70 | 480,103.02 | 480,468.46 | 481,267.34 |           |         |          |          | 475,982.76 |
| 388/588            | Prior Period Adjustments, net      | -          | -          | -          | -          | -          | -          | -          | -          | -         | -       | -        | -        | -          |
| Revenues           |                                    |            |            |            |            |            |            |            |            |           |         |          |          |            |
| 310                | Taxes                              | -          | -          | -          | -          | -          | -          | -          | -          |           |         |          |          | -          |
| 320                | Licenses and Permits               | -          | -          | -          | -          | -          | -          | -          | -          |           |         |          |          | -          |
| 330                | Intergovernmental Revenues         | -          | -          | -          | -          | -          | -          | -          | -          |           |         |          |          | -          |
| 340                | Charges for Goods and Services     | -          | -          | -          | -          | -          | -          | -          | -          |           |         |          |          | -          |
| 350                | Fines and Forfeits                 | -          | -          | -          | -          | -          | -          | -          | -          |           |         |          |          | -          |
| 360                | Miscellaneous Revenues             | 1,007.53   | 494.39     | 730.07     | 1,049.02   | 916.27     | 380.96     | 814.95     | 669.59     |           |         |          |          | 6,062.78   |
| Total Revenues:    |                                    | 1,007.53   | 494.39     | 730.07     | 1,049.02   | 916.27     | 380.96     | 814.95     | 669.59     | -         | -       | -        | -        | 6,062.78   |
| Expenditures       |                                    |            |            |            |            |            |            |            |            |           |         |          |          |            |
| 520                | Public Safety                      | 15.44      | 14.04      | 15.80      | 15.79      | 15.95      | 15.52      | 16.07      | 15.86      |           |         |          |          | 124.47     |
| Total Expenditure  | 25:                                | 15.44      | 14.04      | 15.80      | 15.79      | 15.95      | 15.52      | 16.07      | 15.86      | -         | -       | -        | -        | 124.47     |
| Excess (Deficience | y) Revenues Over Expenditures:     | 992.09     | 480.35     | 714.27     | 1,033.23   | 900.32     | 365.44     | 798.88     | 653.73     | -         | -       | -        | -        | 5,938.31   |
| Other Increases in | Fund Resources                     |            |            |            |            |            |            |            |            |           |         |          |          |            |
| 391-393, 596       | Debt proceeds                      | -          | -          | -          | -          | -          | -          | -          | -          | -         | -       | -        | -        | -          |
| 397                | Transfers-In                       | -          | -          | -          | -          | -          | -          | -          | -          | -         | -       | -        | -        | -          |
| 385                | Special or Extraordinary Items     | -          | -          | -          | -          | -          | -          | -          | -          | -         | -       | -        | -        | -          |
| 386 / 389          | Custodial Activities               | -          | -          | -          | -          | -          | -          | -          | -          | -         | -       | -        | -        | -          |
| 381, 395, 398      | Other Resources                    | -          | -          | -          | -          | -          | -          | -          | -          | -         | -       | -        | -        | -          |
| Total Other Incre  | ases in Fund Resources:            | -          | -          | -          | -          | -          | -          | -          | -          | -         | -       | -        | -        | -          |
| Other Decreases i  | n Fund Resources                   |            |            |            |            |            |            |            |            |           |         |          |          |            |
| 594-595            | Capital Expenditures               | -          | -          | -          | -          | -          | -          | -          | -          | -         | -       | -        | -        | -          |
| 591-593, 599       | Debt Service                       | -          | -          | -          | -          | -          | -          | -          | -          | -         | -       | -        | -        | -          |
| 597                | Transfers-Out                      | -          | -          | -          | -          | -          | -          | -          | -          | -         | -       | -        | -        | -          |
| 585                | Special or Extraordinary Items     | -          | -          | -          | -          | -          | -          | -          | -          | -         | -       | -        | -        | -          |
| 586 / 589          | Custodial Activities               | -          | -          | -          | -          | -          | -          | -          | -          | -         | -       | -        | -        | -          |
| Total Other Decre  | eases in Fund Resources:           | -          | -          | -          | -          | -          | -          | -          | -          | -         | -       | -        | -        | -          |
| Increase (Decrea   | se) in Cash and Investments        | 992.09     | 480.35     | 714.27     | 1,033.23   | 900.32     | 365.44     | 798.88     | 653.73     | -         | -       | -        | -        | 5,938.31   |
| Ending Cash and I  | nvestments                         |            |            |            |            |            |            |            |            |           |         |          |          |            |
| 50810              | Reserved                           | -          | -          | -          | -          | -          |            |            | -          | -         | -       | -        | -        | -          |
| 50880              | Unreserved                         | 476,974.85 | 477,455.20 | 478,169.47 | 479,202.70 | 480,103.02 | 480,468.46 | 481,267.34 | 481,921.07 | -         | -       | -        | -        | 481,921.07 |
|                    |                                    |            |            |            |            |            |            |            |            |           |         |          |          |            |
| 384                | Proceeds From Sales of Investments | -          | -          | -          | -          | -          | -          | -          | -          |           |         |          |          | -          |
| 584                | Purchase of Investments            | 1,033.22   | 480.15     | 714.55     | 1,033.22   | 900.38     | 64.77      | 1,098.65   | 654.64     |           |         |          |          | 5,979.58   |

| MFD - EXPENSE FUND 781-70                                        |                               |               |                               |               |               |                           |                               |                             |                    |                    |                    |                       |               |
|------------------------------------------------------------------|-------------------------------|---------------|-------------------------------|---------------|---------------|---------------------------|-------------------------------|-----------------------------|--------------------|--------------------|--------------------|-----------------------|---------------|
|                                                                  | Jan.                          | Feb.          | Mar.                          | Apr           | May           | Jun                       | Jul                           | Aug                         | Sep                | Oct                | Nov                | Dec                   | YTD Totals    |
| City of Marysville Contract                                      | 1,008,716.42                  | 1,008,716.42  | 1,008,716.42                  | 1,008,716.42  | 1,008,716.42  | 1,008,716.42              | 1,008,716.42                  | 1,009,064.32                |                    |                    |                    |                       | 8,070,079.26  |
| Fire District #12 Contract                                       | 270,141.60                    | 270,141.60    | 270,141.60                    | 270,141.60    | 270,141.60    | 270,141.60                | 270,141.60                    | 270,141.60                  |                    |                    |                    |                       | 2,161,132.80  |
| Quilceda Village Contract                                        | -                             | -             | -                             | -             | 281,964.50    | -                         | -                             | -                           |                    |                    |                    |                       | 281,964.50    |
| Tulalip Tribes Contract                                          | -                             | -             | -                             | -             | -             | -                         | -                             | -                           |                    |                    |                    |                       | -             |
| Dist 15 ALS Svc Contract                                         | -                             | 11,060.00     | -                             | 15,550.00     | -             | -                         | -                             | 13,290.00                   |                    |                    |                    |                       | 39,900.00     |
| Public Schools                                                   | -                             | -             | -                             | -             | -             | -                         | _                             |                             |                    |                    |                    |                       | -             |
| Sno-Isle Library                                                 | -                             | 2,225.00      | -                             | -             | -             | -                         | _                             |                             |                    |                    |                    |                       | 2,225.00      |
| Grants - Federal & Local                                         | -                             | -             | 1,266.00                      | -             | 1,269.50      | -                         | 2,941.05                      | 21,000.00                   |                    |                    |                    |                       | 26,476.55     |
| Rent - 65 House, Medic Apt                                       | 2,945.88                      | 2,945.88      | 2,992.70                      | 4,936.04      | 2,945.89      | 1,000.00                  | 3,927.93                      |                             |                    |                    |                    |                       | 21,694.32     |
| Service Fees (Trng Room, Address Signs, Reg                      |                               | 30.00         | 95.00                         | 50.00         | 100.00        | 40.00                     | 10.00                         | 70.00                       |                    |                    |                    |                       | 455.00        |
| Private Donations (Citizens)                                     | 50.00                         | 100.00        | 200.00                        | -             | 9,123.00      | -                         | -                             | 950.00                      |                    |                    |                    |                       | 10,423.00     |
| Miscellaneous                                                    | 1,451.27                      | -             | 6,443.57                      | 751.37        | 3,249.10      | 2,384.71                  | 67,601.64                     | (1,991.08)                  |                    |                    |                    |                       | 79,890.58     |
| Investment Interest                                              | 22,404.44                     | 10,300.89     | 15,563.18                     | 23,199.93     | 20,156.78     | 9,132.43                  | 17,543.36                     | 14,172.71                   |                    |                    |                    |                       | 132,473.72    |
| Ambulance Transports                                             | 137,916.44                    | 279,840.89    | 148,843.85                    | 230,663.42    | 204,085.70    | 218,290.73                | 244,971.66                    | 275,847.06                  |                    |                    |                    |                       | 1,740,459.75  |
| Other Custodial Activities                                       | 666.62                        | 693.30        | 714.66                        | 1,687.13      | 4,138.70      | 1,790.49                  | 50.00                         | 1,902.52                    |                    |                    |                    |                       | 11,643.42     |
| Total Rev & Non-Rev                                              | 1,444,352.67                  | 1,586,053.98  | 1,454,976.98                  | 1,555,695.91  | ,             | 1,511,496.38              | 1,615,903.66                  | 1,604,447.13                | -                  | _                  | -                  | -                     | 12,578,817.90 |
|                                                                  | · · ·                         |               |                               |               |               |                           |                               |                             |                    |                    |                    |                       |               |
| Accounts Payable                                                 | 419,953.36                    | 321,799.23    | 203,517.01                    | 280,820.19    | 353,962.51    | 358,251.18                | 346,923.22                    | 261,300.57                  |                    |                    |                    |                       | 2,546,527.27  |
| Investment Fees                                                  | 312.23                        | 286.85        | 313.16                        | 293.75        | 301.88        | 293.75                    | 301.88                        | 301.88                      |                    |                    |                    |                       | 2,405.38      |
| Payroll                                                          | 1,383,071.30                  | 1,304,284.47  | 1,324,308.47                  | 1,352,185.53  | 1,330,269.12  | 1,356,788.75              | 1,395,643.74                  | 1,341,996.10                |                    |                    |                    |                       | 10,788,547.48 |
| Subtotal                                                         | 1,803,336.89                  | 1,626,370.55  | 1,528,138.64                  | 1,633,299.47  | 1,684,533.51  | 1,715,333.68              | 1,742,868.84                  | 1,603,598.55                | -                  | -                  | -                  | -                     | 13,337,480.13 |
| Custodial Activities - Amb Acct Refunds                          | 666.62                        | 693.30        | 714.66                        | 1,687.13      | 1,465.75      | 1,790.49                  | 50.00                         | 1,902.52                    |                    |                    |                    |                       | 8,970.47      |
| Eligible Reimbursements                                          | -                             | -             | -                             | (413.96)      | -             | (340.00)                  | (1,483.00)                    | (1,991.08)                  |                    |                    |                    |                       | (4,228.04)    |
| Total Exp & Non-Exp                                              | 1,804,003.51                  | 1,627,063.85  | 1,528,853.30                  | 1,634,572.64  | 1,685,999.26  | 1,716,784.17              | 1,741,435.84                  | 1,603,509.99                | -                  | -                  | -                  | -                     | 13,342,222.56 |
| Excess(Deficit) Revenue Over Expenses                            | (359,650.84)                  | (41,009.87)   | (73,876.32)                   | (78,876.73)   | 119,891.93    | (205,287.79)              | (125,532.18)                  | 937.14                      | 0.00               | 0.00               | 0.00               | 0.00                  | (763,404.66)  |
| FUND BALANCE - MFD EXPENSE                                       | 9,877,672.57                  | 9,836,662.70  | 9,762,786.38                  | 9,683,909.65  | 9,803,801.58  | 9,598,513.79              | 9,472,981.61                  | 9,473,918.75                | 9,473,918.75       | 9,473,918.75       | 9,473,918.75       | 9,473,918.75          |               |
| Budget Report Monthly Total                                      | 1,804,003.51                  | 1,627,063.85  | 1,528,853.30                  | 1,634,572.64  | 1,685,999.26  | 1,716,784.17              | 1,741,435.84                  | 1,603,509.99                | -                  | -                  | -                  | -                     |               |
| Budget Report YTD Total                                          | 1,804,003.51                  | 3,431,067.36  | 4,959,920.66                  | 6,594,493.30  | 8,280,492.56  | 9,997,276.73              | 11,738,712.57                 | 13,342,222.56               |                    | 13,342,222.56      | 13,342,222.56      | 13,342,222.56         |               |
|                                                                  |                               |               |                               |               |               |                           |                               |                             | 13,3 12,222.30     | 10,012,222.00      | 13,312,222.30      | 10,012,222.00         |               |
| * Percentage of Budget Remaining                                 | 91.48%                        | 83.79%        | 76.57%                        | 68.85%        | 60.89%        | 52.78%                    | 44.55%                        | 36.98%                      |                    |                    |                    |                       |               |
| Target Percentage                                                | 91.67%                        | 83.33%        | 75.00%                        | 66.67%        | 58.33%        | 50.00%                    | 41.67%                        | 33.33%                      | 25.00%             | 16.67%             | 8.33%              | 0.00%                 |               |
| Under/(Over) Budget                                              | (\$39,741.01)                 | \$97,457.64   | \$332,866.84                  | \$462,556.70  | \$540,819.94  | \$588,298.27              | \$611,124.93                  | \$771,877.44                |                    |                    |                    |                       |               |
| MFD - CAPITAL/RESERVE FUND - 781-73                              |                               |               |                               |               |               |                           |                               |                             |                    |                    |                    |                       |               |
| WCA Ambulance Collections                                        | 2,474.80                      | 1,574.70      | 2,592.72                      | 1,746.00      | 2,619.45      | 2,087.01                  | 3,563.60                      | 975.09                      |                    |                    |                    |                       | 17,633.37     |
| GEMT Program Revenues                                            | 105,798.16                    | 294,132.93    | 146,633.29                    | 217,358.74    | 481,986.80    | 215,142.56                | 2,330,673.86                  | 617,891.97                  |                    |                    |                    |                       | 4,409,618.31  |
| Investment Interest                                              | 4,553.39                      | 3,169.96      | 4,046.30                      | 4,194.31      | 3,823.27      | 1,970.14                  | 3,960.45                      | 7,347.09                    |                    |                    |                    |                       | 33,064.91     |
| Total Revenues                                                   | 112,826.35                    | 298,877.59    | 153,272.31                    | 223,299.05    | 488,429.52    | 219,199.71                | 2,338,197.91                  | 626,214.15                  | -                  | -                  | -                  | -                     | 4,460,316.59  |
| Investment Fees                                                  | 84.64                         | 81.29         | 85.12                         | 71.53         | 85.12         | 83.99                     | 85.12                         | 85.12                       |                    |                    |                    |                       | 661.93        |
| Transfer Out                                                     | -                             | -             | 765,251.00                    | 57,175.00     | 22,266.00     | 5,896.00                  | 2,304.00                      | 93,505.00                   |                    |                    |                    |                       | 946,397.00    |
| Accounts Payable                                                 | -                             | -             | -                             | -             | 886,139.52    | -                         | -                             | 30,000.00                   |                    |                    |                    |                       | 916,139.52    |
| Total Expenses                                                   | 84.64                         | 81.29         | 765,336.12                    | 57,246.53     | 908,490.64    | 5,979.99                  | 2,389.12                      | 123,590.12                  | -                  | -                  | -                  | -                     | 1,863,198.45  |
| FUND BALANCE - CAPITAL/RESERVE                                   | 2,231,841.84                  | 2,530,638.14  | 1,918,574.33                  | 2,084,626.85  | 1,664,565.73  | 1,877,785.45              | 4,213,594.24                  | 4,716,218.27                | 4,716,218.27       | 4,716,218.27       | 4,716,218.27       | 4,716,218.27          |               |
| MFD - APPARATUS FUND - 781-72                                    |                               |               |                               |               |               |                           |                               |                             |                    |                    |                    |                       |               |
| Investment Interest                                              | 155.24                        | 96.06         | 103.11                        | 114.35        | 80.63         | 58.80                     | 66.29                         | 57.15                       |                    |                    |                    |                       | 731.63        |
| Transfers In                                                     | -                             | -             | 765,251.00                    | 57,175.00     | 22,266.00     | 5,896.00                  | 2,304.00                      | 93,505.00                   |                    |                    |                    |                       | 946,397.00    |
| Total Revenues                                                   | 155.24                        | 96.06         | 765,354.11                    | 57,289.35     | 22,346.63     | 5,954.80                  | 2,370.29                      | 93,562.15                   | -                  | -                  | -                  | -                     | 947,128.63    |
| Investment Fees                                                  | 4.02                          | 3.58          | 3.32                          | 3.56          | 2.66          | 2.58                      | 2.64                          | 2.43                        |                    |                    |                    |                       | 24.79         |
| Accounts Payable                                                 | 846.46                        | -             | 784,902.55                    | 75,365.36     | 22,447.72     | 5,974.42                  | 2,373.07                      | 93,514.56                   |                    |                    |                    |                       | 985,424.14    |
| Subtotal                                                         | 850.48                        | 3.58          | 784,905.87                    | 75,368.92     | 22,450.38     | 5,977.00                  | 2,375.71                      | 93,516.99                   | -                  | -                  | -                  | -                     | 985,448.93    |
| Pending Warrants/Voids/Reissues                                  | -                             | -             | (18,199.91)                   | -             | -             | -                         | -                             | -                           | -                  | -                  | -                  | -                     | (18,199.91    |
| Total Exp & Non-Exp                                              | 850.48                        | 3.58          | 766,705.96                    | 75,368.92     | 22,450.38     | 5,977.00                  | 2,375.71                      | 93,516.99                   | -                  | -                  | -                  | -                     | 967,249.02    |
| FUND BALANCE - APPARATUS                                         | 44,521.63                     | 44,614.11     | 43,262.26                     | 25,182.69     | 25,078.94     | 25,056.74                 | 25,051.32                     | 25,096.48                   | 25,096.48          | 25,096.48          | 25,096.48          | 25,096.48             | 222,1243.02   |
|                                                                  |                               |               |                               |               |               |                           |                               |                             |                    |                    |                    |                       | 1 013 503 00  |
| Net Change in Cash Position - All Funds<br>Combined Fund Balance | (247,604.37)<br>12,154,036.04 | 257,878.91    | (687,291.98)<br>11,724,622.97 | 69,096.22     | (300,272.94)  | 7,909.73<br>11,501,355.98 | 2,210,271.19<br>13,711,627.17 | 503,606.33<br>14,215,233.50 | 0.00 14,215,233.50 | 0.00 14,215,233.50 | 0.00 14,215,233.50 | 0.00<br>14,215,233.50 | 1,813,593.09  |
|                                                                  | 12,134,030.04                 | 12,411,314.33 | 11,724,022.97                 | 11,/33,/13.19 | 11,433,440.23 | 11,301,333.98             | 13,/11,02/.1/                 | 14,213,233.30               | 14,213,233.30      | 14,213,233.30      | 14,213,233.30      | 14,213,233.30         |               |

#### **MARYSVILLE FIRE DISTRICT - 2019 FINANCIAL SUMMARY**

#### Marysville Fire District Fund Resources and Uses Arising From Cash Transactions For the Month Ended August 31, 2019

|                    |                                 | Total for all Funds | Current Expense<br>781-70 | App. Replace<br>781-72 | Reserve/Capital<br>781-73 |
|--------------------|---------------------------------|---------------------|---------------------------|------------------------|---------------------------|
| Beginning Cash a   | ad Invostments                  | (Memo Only)         | /81-/0                    | /81-/2                 | /01-/5                    |
| 30810              | Reserved                        |                     | -=                        |                        |                           |
| 30880              | Unreserved                      | 13,711,627.17       | 9,472,981.61              | 25,051.32              | 4,213,594.24              |
| 388/588            | Prior Period Adjustments, Net   | 13,/11,02/.1/       | 9,472,901.01              | 23,031.32              | 4,213,334.24              |
| 200/200            | Phot Period Adjustments, Net    | -                   |                           |                        | -                         |
| Revenues           |                                 |                     |                           |                        |                           |
| 310                | Taxes                           |                     |                           |                        |                           |
| 320                | Licenses and Permits            |                     |                           |                        |                           |
| 330                | Intergovernmental Revenues      | 578,249.00          | 21,000.00                 |                        | 557,249.00                |
| 340                | Charges for Goods and Services  | 1,630,015.94        | 1,568,397.88              |                        | 61,618.06                 |
| 350                | Fines and Penalties             |                     | -                         | 2                      |                           |
| 360                | Miscellaneous Revenues          | 22,536.95           | 15,132.71                 | 57.15                  | 7,347.09                  |
| Total Revenues:    |                                 | 2,230,801.89        | 1,604,530.59              | 57.15                  | 626,214.15                |
| Expenditures       |                                 |                     |                           |                        |                           |
| 510                | General Government              |                     | 2 <b>2</b> d              | *                      |                           |
| 520                | Public Safety                   | 1,619,183.49        | 1,589,095.94              | 2.43                   | 30,085.12                 |
| Total Expenditu    |                                 | 1,619,183.49        | 1,589,095.94              | 2.43                   | 30,085.12                 |
| •                  | cy) Revenues over Expenditures: | 611,618.40          | 15,434.65                 | 54.72                  | 596,129.03                |
| Other Increases in | n Fund Resources                |                     |                           |                        |                           |
| 391-393, 596       | Debt Proceeds                   | 5                   |                           |                        | -                         |
| 397                | Transfers-In                    | 93,505.00           | (慶小                       | 93,505.00              | 5                         |
| 385                | Special or Extraordinary Items  | -                   | 9 <b>9</b> 3              |                        |                           |
| 386 / 389          | Custodial Activities            | 1,907.62            | 1,907.62                  |                        |                           |
| 381, 395, 398      | Other Resources                 | (1,991.08)          | (1,991.08)                |                        |                           |
| Total Other Incr   | eases in Fund Resources:        | 93,421.54           | (83.46)                   | 93,505.00              |                           |
| Other Decreases i  | n Fund Resources                |                     |                           |                        |                           |
| 594-595            | Capital Expenditures            | 106,022.69          | 12,508.13                 | 93,514.56              | <u>2</u>                  |
| 591-593, 599       | Debt Service                    | 17. (               | (20)                      | 2                      | 1                         |
| 597                | Transfers-Out                   | 93,505.00           | 172                       | ·                      | 93,505.00                 |
| 585                | Special or Extraordinary Items  | <b>(R</b> )         | 9 <b>9</b> 0              | 80                     |                           |
| 586 / 589          | Custodial Activities            | 1,905.92            | 1,905.92                  | <u> </u>               |                           |
| Total Other Dec    | reases in Fund Resources:       | 201,433.61          | 14,414.05                 | 93,514.56              | 93,505.00                 |
| Increase (Decre    | ase) in Cash and Investments    | 503,606.33          | 937.14                    | 45.16                  | 502,624.03                |
| Ending Cash and I  | nvestments                      |                     |                           |                        |                           |
| 50810              | Reserved                        | :50                 | 250<br>1750               | 5.                     | 1                         |
| 50880              | Unreserved                      | 14,215,233.50       | 9,473,918.75              | 25,096.48              | 4,716,218.27              |
| Total Ending Ca    | sh and Investments              | 14,215,233.50       | 9,473,918.75              | 25,096.48              | 4,716,218.27              |

| 19/09/09-11:15 | Snohomish County Financial System - Fiscal Year 2019 - Production | September 09 2019 Page: 1 |
|----------------|-------------------------------------------------------------------|---------------------------|
| GL787          | Summary Trial Balance -M/E                                        | Report Format 109         |
|                | Period 8 ending August 31, 2019                                   | Transaction status 1      |

Fnd 781 Marysville Fire Dist

|             |              |                              | Opening<br>Balance | Current<br>Debits | Current<br>Credits | Ending<br>Balance |
|-------------|--------------|------------------------------|--------------------|-------------------|--------------------|-------------------|
| Sub 770     | Marvsville   | Fire Dist Exp Fund           |                    |                   |                    |                   |
| Act 001     | Assets       |                              |                    |                   |                    |                   |
| 781 1701110 |              | Cash                         | 3,887.31           | 2,647,736.14      | 2,631,492.76-      | 20 120 60         |
| 701 1701140 |              | Invested in County Pool      | 9,000,000.00       | 0.00              | 2,031,492.70-      | ,                 |
| 781 1701800 |              | Investments                  | 469,094.30         | 1,029,030.76      |                    | 453,788.06        |
| 781 1702420 |              | Treasurer SCIP Interest Rec  | 74,897.25          | 16,621.87         | 12,342.95-         | 79,176.17         |
| Act 001     | Assets       |                              | 9,547,878.86       | 3,693,388.77      |                    | 9,553,094.92      |
| Act 002     | Liabilities  | 5                            |                    |                   |                    |                   |
| 781 2701340 |              | Vouchers Payable             | 18.03-             | 261,300.57        | 261,300.57-        | 18.03-            |
| 781 2702900 |              | Due To Other Governments     | 10,300,657.39-     | 0.00              |                    | 10,300,657.39-    |
| Act 002     | Liabilities  | 3                            | 10,300,675.42-     | 261,300.57        |                    | 10,300,675.42-    |
| Act 003     | Revenues     |                              |                    |                   |                    |                   |
| 781 3706111 |              | Investment Interest          | 13,961.65-         | 50.00             | 1,829.76-          | 15,741.41-        |
| 781 3706112 |              | County Pool Interest         | 113,781,10-        | 251.88            | 16,621.87-         | 130,151.09-       |
| 781 3708600 |              | Agency Deposits              | 8,957,574.62-      | 995.09            | 1,321,216.47-      | 10,277,796.00-    |
| 781 3709700 |              | Operating Transfers-In       | 1,890,991.20-      | 0.00              |                    | 2,161,132.80-     |
| Act 003     | Revenues     |                              | 10,976,308.57-     | 1,296.97          |                    | 12,584,821.30-    |
| Act 005     | Expenses     |                              |                    |                   |                    |                   |
| 781 5708611 |              | Agency Salaries              | 7,195,452.16       | 1,016,552.12      | 0.00               | 8,212,004.28      |
| 781 5708613 |              | Agency Benefits              | 2,251,099.22       | 325,443.98        | 0.00               | 2,576,543.20      |
| 781 5708666 |              | Agency Issues                | 793,266.86         | 156,109.09        | 0.00               | 949,375.95        |
| 781 5709901 |              | Rent (1099)                  | 65,159.03          | 3,105.04          | 0.00               | 68,264.07         |
| 781 5709906 |              | Medical/Health Care Svcs(109 | 39,230.04          | 2,416.00          | 0.00               | 41,646.04         |
| 781 5709907 |              | Non Employee Comp(1099)      | 1,384,897.82       | 99,670.44         | 0.00               | 1,484,568.26      |
| Act 005     | Expenses     |                              | 11,729,105.13      | 1,603,296.67      | 0.00               | 13,332,401.80     |
| Sub 770     | Marysville F | ire Dist Exp Fund            | 0.00               |                   | 5,559,282.98-      | 0.00              |

|     |     |       | 3   | 7 | 8 | 8   | 7  | 6   | 5 | 1 |       |
|-----|-----|-------|-----|---|---|-----|----|-----|---|---|-------|
|     | 9.9 | 0     | 0.0 | Ŋ | Ç | ( ; | 0  | 081 | 0 | 0 | -{-   |
|     |     | $l_l$ | 69  | ? | 0 | 9   | lķ | G.  | 3 | Q | $\pm$ |
| 003 |     |       |     |   |   |     |    |     |   |   |       |
|     | 9,  | lş    | 72  | 9 |   |     | 1  |     |   | ì | 6+    |
|     |     |       |     |   |   |     |    |     |   |   |       |
|     |     |       |     |   |   |     |    |     | 0 | • | С     |

|     |     | 20    | 9 | 130       | φ | 69  | -5              |
|-----|-----|-------|---|-----------|---|-----|-----------------|
|     | 9 , | 0.0.6 | ŝ | $0\ 0\ 0$ | P | 0-0 | -{-             |
|     |     | 453   | 9 | 788       | e | 0.6 | $-\frac{1}{5},$ |
| 003 |     |       |   |           |   |     |                 |



| 19/09/09-11:15 | Snohomish County Financial System - Fiscal Year 2019 - Production | September 09 2019 Page: 2 |
|----------------|-------------------------------------------------------------------|---------------------------|
| GL787          | Summary Trial Balance -M/E                                        | Report Format 109         |
|                | Period 8 ending August 31, 2019                                   | Transaction status 1      |

Fnd 761 Marysville Fire Dist

|             |                                | Opening<br>Balance | Current<br>Debits | Current<br>Credits | Ending<br>Balance |
|-------------|--------------------------------|--------------------|-------------------|--------------------|-------------------|
| Sub 772     | Marysville Fire Apparatus Fund |                    |                   |                    |                   |
| Act 001     | Assets                         |                    |                   |                    |                   |
| 781 1721110 | ) Cash                         | 1.24               | 93,513.50         | 93,514.56-         | 0.18              |
| 781 1721800 | ) Investments                  | 25,050.08          | 48.65             | 2.43-              | 25,096.30         |
| 781 1722420 | ) Treasurer SCIP Interest Rec  | 52.68              | 0.00              | 8.50-              | 44.18             |
| Act 001     | Assets                         | 25,104.00          |                   | 93,525.49-         |                   |
| Act 002     | Liabilities                    |                    |                   |                    |                   |
| 781 2721340 | ) Vouchers Payable             | 0.00               | 93,514.56         | 93,514.56-         | 0.00              |
| 781 2722900 | Due To Other Governments       | 45,472.09-         |                   | 0.00               | -,                |
| Act 002     | Liabilities                    |                    |                   | 93,514.56-         |                   |
| Act 003     | Revenues                       |                    |                   |                    |                   |
| 781 3726111 | Investment Interest            | 413.74-            | 2.43              | 48.65-             | 459.96-           |
| 781 3726112 | County Pool Interest           | 35.84-             | 0.00              | 0.00               | 35.84-            |
| 781 3729700 | Operating Transfers-In         | 852,892.00-        | 0.00              | 93,505.00-         | 946,397.00-       |
| Act 003     | Revenues                       | 853,341.58-        | 2.43              | 93,553.65-         | 946,892.80-       |
| Act 005     | Expenses                       |                    |                   |                    |                   |
| 781 5728666 | Agency Issues                  | 873,188.12         | 92,625.18         | 0.00               | 965,813.30        |
| 781 5729907 | Non Employee Comp(1099)        | 521.55             | 889.38            | 0.00               | 1,410.93          |
| Act 005     | Expenses                       | 873,709.67         | 93,514.56         | 0.00               | 967,224.23        |
| Sub 772     | Marysville Fire Apparatus Fund | 0.00               | 280,593.70        |                    | 0.00              |

| 002 | 1 • 24 +<br>25 • 050 • 08 +<br>25 • 051 • 326 + |
|-----|-------------------------------------------------|
|     | 0 • C                                           |
|     | <b>0 • 18 +</b><br>25 • 096 • 30 +              |
| 002 | 25,696-456+                                     |

| 19/09/09-11:15 | Snohomish County Financial System - Fiscal Year 2019 - Production | September 09 2019 Page: 3 |
|----------------|-------------------------------------------------------------------|---------------------------|
| GL787          | Summary Trial Balance -M/E                                        | Report Format 109         |
|                | Period 8 ending August 31, 2019                                   | Transaction status 1      |

Fnd 781 Marysville Fire Dist

|                |                             | Opening<br>Balance | Current<br>Debits | Current<br>Credits | Ending<br>Balance |
|----------------|-----------------------------|--------------------|-------------------|--------------------|-------------------|
| Sub 773 Marysv | ville Fire Dist Resrve Fd   |                    |                   |                    |                   |
| Act 001 Asset  | .s                          |                    |                   |                    |                   |
| 781 1731110    | Cash                        | 1,508,056.70       | 742,371.82        | 2,249,453.00-      | 975.52            |
| 781 1731140    | Invested in County Pool     | 1,255,000.00       | 0.00              | 0.00               | 1,255,000.00      |
| 781 1731800    | Investments                 | 1,450,537.54       | 2,131,603.21      | 121,898.00-        | 3,460,242.75      |
| 781 1732420    | Treasurer SCIP Interest Rec | 10,262.68          | 2,317.83          | 1,691.88-          | 10,888.63         |
| Act 001 Asset  | s                           | 4,223,856.92       | 2,876,292.86      | 2,373,042.88-      | 4,727,106.90      |
| Act 002 Liabi  | lities                      |                    |                   |                    |                   |
| 781 2731340    | Vouchers Payable            | 0.00               | 30,000.00         | 30,000.00-         | 0.00              |
| 781 2732900    | Due To Other Governments    | 2,127,440.15-      | 0.00              | 0.00               | · ·               |
| Act 002 Liabi  | lities                      |                    |                   | 30,000.00-         |                   |
| Act 003 Reven  | ues                         |                    |                   |                    |                   |
| 781 3736111    | Investment Interest         | 11,529.60-         | 50.00             | 5,655.21-          | 17,134.81-        |
| 781 3736112    | County Pool Interest        | 15,534.07-         | 35.12             | 2,317.83-          | 17,816.78-        |
| 781 3738600    | Agency Deposits             | 3,808,384.62-      | 0.00              | 618,867.06-        | 4,427,251.68-     |
| Act 003 Reven  | ues                         | 3,835,448.29-      |                   |                    | 4,462,203.27-     |
| Act 005 Expen  | ses                         |                    |                   |                    |                   |
| 781 5735597    | Operating Transfers-Out     | 852,892.00         | 93,505.00         | 0.00               | 946,397.00        |
| 781 5739907    | Non Employee Comp(1099)     |                    | 30,000.00         | 0.00               |                   |
| Act 005 Expen  | ses                         | 1,739,031.52       | 123,505.00        | 0.00               | 1,862,536.52      |
| Sub 773 Marysv | ille Fire Dist Resrve Fd    | 0.00               |                   | 3,029,882.98-      | 0.00              |

| 003 | 1,508,056,70 +<br>1,255,060,00 +<br>1,450,537,54 +<br>4,213,594,246+ |
|-----|----------------------------------------------------------------------|
|     | 0 • C                                                                |
| 003 | 975.52 +<br>1.255.000-00 +<br>3.460.242.75 +                         |
| 007 | 1.716+212- 76+                                                       |

# **MFD Expense YTD - Revenues**

Marysville Fire District MCAG #: 0182

Time: 08:33:28 Date: 09/09/2019

| Page: | 1 |
|-------|---|
|-------|---|

| 001 N | MFD - | Expense | Fund | 781-70 |
|-------|-------|---------|------|--------|
|-------|-------|---------|------|--------|

| Revenues       |                                                           | Amt Budgeted | August       | YTD           | Remaining       |      |
|----------------|-----------------------------------------------------------|--------------|--------------|---------------|-----------------|------|
| 330            |                                                           |              |              |               |                 |      |
| 331 97 00 0-00 | Direct DHS FEMA AFG Grant -<br>Equipment                  | 0.00         | 21,000.00    | 21,000.00     | (21,000.00)     | 0.0% |
| 333 16 32 0-00 | Department Of Justice - Pass<br>Through                   | 0.00         | 0.00         | 0.00          | 0.00            | 0.0% |
| 333 97 06 0-00 | Homeland Security Grants - Pass<br>Through                | 0.00         | 0.00         | 2,941.05      | (2,941.05)      | 0.0% |
| 334 01 30 0-00 | WA State Patrol Grants                                    | 0.00         | 0.00         | 0.00          | 0.00            | 0.0% |
| 334 04 90 0-00 | State Grant - Department of Health                        | 0.00         | 0.00         | 1,266.00      | (1,266.00)      | 0.0% |
| 334 06 90 0-00 | WA State Dept of L&I - Stay at<br>Work Program            | 0.00         | 0.00         | 1,707.80      | (1,707.80)      | 0.0% |
| 334 06 92 0-00 | WA State Board for Volunteer FF & Reserve Officers        | 0.00         | 0.00         | 0.00          | 0.00            | 0.0% |
| 337 01 00 0-00 | DOL State Fuel Tax Refunds                                | 0.00         | 0.00         | 4,206.56      | (4,206.56)      | 0.0% |
| 337 07 00 0-00 | Local Grants, Entitlements, Other Payments                | 0.00         | 0.00         | 0.00          | 0.00            | 0.0% |
| 330            |                                                           | 0.00         | 21,000.00    | 31,121.41     | (31,121.41)     | 0.0% |
| 340            |                                                           |              |              |               |                 |      |
| 341 70 00 0-00 | Sales Of Merchandise                                      | 0.00         | 54.90        | 237.99        | (237.99)        | 0.0% |
| 342 21 00 0-00 | Fire Protection and Emergency<br>Medical Services         | 0.00         | 1,292,495.92 | 10,555,301.56 | (10,555,301.56) | 0.0% |
| 342 60 00 0-00 | Ambulance Transport Services                              | 0.00         | 275,847.06   | 1,740,459.75  | (1,740,459.75)  | 0.0% |
| 340            |                                                           | 0.00         | 1,568,397.88 | 12,295,999.30 | (12,295,999.30) | 0.0% |
| 360            |                                                           |              |              |               |                 |      |
| 361 11 00 0-00 | LGIP Investment Interest                                  | 0.00         | 1,829.76     | 16,141.41     | (16,141.41)     | 0.0% |
| 361 12 00 0-00 | SCIP Investment Interest                                  | 0.00         | 12,342.95    | 116,332.31    | (116,332.31)    | 0.0% |
| 362 40 00 0-00 | Training Room Rental                                      | 0.00         | 10.00        | 170.00        | (170.00)        | 0.0% |
| 362 50 00 0-00 | Monthly Rent - St. 65 House /<br>Medic Apartment          | 0.00         | 0.00         | 21,011.58     | (21,011.58)     | 0.0% |
| 367 00 00 0-00 | Contributions - Nongovernmental<br>Sources                | 0.00         | 0.00         | 0.00          | 0.00            | 0.0% |
| 367 11 00 0-00 | Private Source Donations -<br>Unrestricted                | 0.00         | 0.00         | 450.00        | (450.00)        | 0.0% |
| 367 12 00 0-00 | Private Source Donation -<br>Restricted                   | 0.00         | 950.00       | 9,973.00      | (9,973.00)      | 0.0% |
| 369 10 00 0-00 | Sales Of Scrap                                            | 0.00         | 0.00         | 0.00          | 0.00            | 0.0% |
| 369 40 00 0-00 | Judgements and Settlements                                | 0.00         | 0.00         | 0.00          | 0.00            | 0.0% |
| 369 91 00 0-00 | Miscellaneous Revenues                                    | 0.00         | 0.00         | 2,259.53      | (2,259.53)      | 0.0% |
| 360            |                                                           | 0.00         | 15,132.71    | 166,337.83    | (166,337.83)    | 0.0% |
| 380            |                                                           |              |              |               |                 |      |
| 389 10 00 0-00 | Rental House Damage Deposit                               | 0.00         | 0.00         | 0.00          | 0.00            | 0.0% |
| 389 31 00 0-00 | Leasehold Excise Tax Collection                           | 0.00         | 0.00         | 682.74        | (682.74)        | 0.0% |
| 389 32 00 0-00 | Sales Tax Collection<br>Other Custodial Activities - Acct | 0.00         | 5.10         | 22.01         | (22.01)         | 0.0% |
| 389 90 00 0-00 | Overpayments                                              | 0.00         | 1,902.52     | 8,970.47      | (8,970.47)      | 0.0% |
|                |                                                           |              |              |               |                 |      |

# MFD Expense YTD - Revenues

| Marysville Fi<br>MCAG #: 013     |                                                                                          |              |              | Time: 08:33:          | 28 Date: 0<br>Page: | 9/09/2019<br>2 |
|----------------------------------|------------------------------------------------------------------------------------------|--------------|--------------|-----------------------|---------------------|----------------|
| 001 MFD - Ex                     | pense Fund 781-70                                                                        |              |              |                       |                     |                |
| Revenues                         |                                                                                          | Amt Budgeted | August       | YTD                   | Remainin            | g              |
| 380                              |                                                                                          |              |              |                       |                     |                |
| 389 92 00 0-00                   | Other Custodial Activities -<br>Previous Period Stale Warrant<br>Void - Re-Issue Pending | 0.00         | 0.00         | 2,672.95              | (2,672.9            | 5) 0.0%        |
| 380                              |                                                                                          | 0.00         | 1,907.62     | 12,348.17             | (12,348.17          | 7) 0.0%        |
| 390                              |                                                                                          |              |              |                       |                     |                |
| 395 10 00 0-00<br>395 20 00 0-00 | Sale of Capital Assets Proceeds<br>Capital Asset Insurance/Loss                          | 0.00         | 0.00         | 5,219.83<br>67,153.60 | (5,219.83)          | /              |
| 398 10 00 0-00                   | Recovery<br>Insurance Recoveries                                                         | 0.00         | (1,991.08)   | 0.00                  | 0.0                 | 0 0.0%         |
| 390                              |                                                                                          | 0.00         | (1,991.08)   | 72,373.43             | (72,373.43          | 3) 0.0%        |
| Fund Revenues                    | •                                                                                        | 0.00         | 1,604,447.13 | 12,578,180.14         | (12,578,180.14      | 4) 0.0%        |
| Fund Excess/(D                   | veficit):                                                                                | 0.00         | 1,604,447.13 | 12,578,180.14         |                     |                |

# **MFD** Apparatus **YTD** - Revenues

Marysville Fire District Time: 08:59:12 Date: 09/09/2019 MCAG #: 0182 Page: 1 302 MFD - Apparatus Replacement Fund 781-72 Revenues Amt Budgeted August YTD Remaining 360 LGIP - Investment Interest 0.00 0.0% 361 11 00 0-07 48.65 484.18 (484.18)361 12 00 0-07 SCIP Investment Interest 0.00 247.45 0.0% 8.50 (247.45)360 0.00 57.15 731.63 0.0% (731.63) 390 397 00 00 1-07 Transfer In / MFD 0.00 93,505.00 946,397.00 (946,397.00) 0.0% Reserve/Capital Fund 397 00 00 2-07 0.00 Transfer In / MFD Expense Fund 0.00 0.00 0.00 0.0% 390 0.00 93,505.00 946,397.00 (946,397.00) 0.0% 0.00 **Fund Revenues:** 93,562.15 947,128.63 (947,128.63) 0.0% 0.00 93,562.15 947,128.63 Fund Excess/(Deficit):

# MFD Reserve/Capital YTD - Revenues

Fund Excess/(Deficit):

|                | MFD Re                                              | serve/Capital S | r ID - Keve | enues        |                |          |
|----------------|-----------------------------------------------------|-----------------|-------------|--------------|----------------|----------|
| Marysville Fi  |                                                     |                 |             | Time: 09:00: |                | /09/2019 |
| MCAG #: 013    | 82                                                  |                 |             |              | Page:          |          |
| 301 MFD - Re   | serve/Capital Fund 781-73                           | _               |             |              |                |          |
| Revenues       |                                                     | Amt Budgeted    | August      | YTD          | Remaining      |          |
| 330            |                                                     |                 |             |              |                |          |
| 332 93 40 0-06 | U.S. Dept Of Health - GEMT<br>Program               | 0.00            | 557,249.00  | 3,755,568.94 | (3,755,568.94) | 0.0%     |
| 330            |                                                     | 0.00            | 557,249.00  | 3,755,568.94 | (3,755,568.94) | 0.0%     |
| 340            |                                                     |                 |             |              |                |          |
| 342 60 00 0-06 | Ambulance Billing - Collection<br>Accts Receivables | 0.00            | 975.09      | 17,633.37    | (17,633.37)    | 0.0%     |
| 342 65 00 0-06 | GEMT - IGT Payment<br>Reimbursement                 | 0.00            | 60,642.97   | 654,049.37   | (654,049.37)   | 0.0%     |
| 340            |                                                     | 0.00            | 61,618.06   | 671,682.74   | (671,682.74)   | 0.0%     |
| 360            |                                                     |                 |             |              |                |          |
| 361 11 00 0-06 | LGIP Investment Interest                            | 0.00            | 5,655.21    | 17,534.81    | (17,534.81)    | 0.0%     |
| 361 12 00 0-06 | SCIP Investment Interest                            | 0.00            | 1,691.88    | 15,530.10    | (15,530.10)    | 0.0%     |
| 369 91 00 0-06 | Miscellaneous Revenues                              | 0.00            | 0.00        | 0.00         | 0.00           | 0.0%     |
| 360            |                                                     | 0.00            | 7,347.09    | 33,064.91    | (33,064.91)    | 0.0%     |
| Fund Revenues  |                                                     | 0.00            | 626,214.15  | 4,460,316.59 | (4,460,316.59) | 0.0%     |

0.00

626,214.15

4,460,316.59

# MFD Expense YTD - Expenses

Marysville Fire District

Time: 08:34:43 Date: 09/09/2019

| MCAG #: 01     | 82                                            |              |           |            | Page:        | 1        |
|----------------|-----------------------------------------------|--------------|-----------|------------|--------------|----------|
| 001 MFD - Ex   | pense Fund 781-70                             | ÷            |           |            |              |          |
| Expenditures   |                                               | Amt Budgeted | August    | YTD        | Remaining    |          |
| 520            |                                               |              |           |            |              |          |
| 522 10 45 0-00 | RFA Election Costs - FD12 &<br>City           | 0.00         | 0.00      | 102,152.32 | (102,152.32) | 0.0%     |
| 522 10 49 5-00 | Boardmember Dues &<br>Memberships             | 3,000.00     | 0.00      | 2,650.00   | 350.00       | 88.3%    |
| 522 10 49 9-00 | Miscellaneous Government<br>Services          | 2,700.00     | 0.00      | 481.14     | 2,218.86     | 17.8%    |
| 210            |                                               | 5,700.00     | 0.00      | 105,283.46 | (99,583.46)  | *****0/0 |
| 522 16 22 9-00 | Employee Service Recognition                  | 1,500.00     | 611.53    | 939.13     | 560.87       | 62.6%    |
| 522 16 29 0-00 | College Tuition Reimbursement                 | 15,000.00    | 0.00      | 4,020.00   | 10,980.00    | 26.8%    |
| 522 16 31 0-00 | Office Supplies                               | 14,000.00    | 1,000.30  | 6,556.07   | 7,443.93     | 46.8%    |
| 522 16 41 0-00 | State Audit                                   | 11,500.00    | 0.00      | 0.00       | 11,500.00    | 0.0%     |
| 522 16 41 2-00 | Snohomish County - Investment<br>Fees         | 5,000.00     | 301.88    | 2,405.38   | 2,594.62     | 48.1%    |
| 522 16 41 3-00 | Legal & Other Professional<br>Services        | 45,000.00    | 3,139.93  | 44,316.93  | 683.07       | 98.5%    |
| 522 16 41 5-00 | Document Shredding Services                   | 2,000.00     | 122.86    | 899.06     | 1,100.94     | 45.0%    |
| 522 16 41 7-00 | Snohomish County Financial<br>Services        | 5,000.00     | 1,140.06  | 3,375.15   | 1,624.85     | 67.5%    |
| 522 16 41 8-00 | Human Resources Expense                       | 50,000.00    | 1,595.00  | 31,914.13  | 18,085.87    | 63.8%    |
| 522 16 41 9-00 | Advertising Expenses                          | 1,500.00     | 89.60     | 173.60     | 1,326.40     | 11.6%    |
| 522 16 42 0-00 | Postage & Shipping Costs                      | 4,250.00     | 346.13    | 1,548.25   | 2,701.75     | 36.4%    |
| 522 16 45 0-00 | Property Tax - Surface Water<br>Mgmt          | 6,500.00     | 652.47    | 3,518.69   | 2,981.31     | 54.1%    |
| 522 16 46 0-00 | Liability/Auto/Property Insurance<br>Premiums | 86,000.00    | 800.04    | 90,333.58  | (4,333.58)   | 105.0%   |
| 522 16 49 0-00 | Administrative Dues &<br>Memberships          | 6,750.00     | 0.00      | 5,863.08   | 886.92       | 86.9%    |
| 522 16 49 5-00 | Chaplain Support                              | 1,000.00     | 0.00      | 0.00       | 1,000.00     | 0.0%     |
| 522 16 49 9-00 | Miscellaneous Administrative<br>Expenses      | 4,500.00     | 61.68     | 1,615.74   | 2,884.26     | 35.9%    |
| 216            |                                               | 259,500.00   | 9,861.48  | 197,478.79 | 62,021.21    | 76.1%    |
| 522 20 25 0-00 | Vaccines, Respiratory/Hearing<br>Testing      | 4,250.00     | 164.00    | 5,008.70   | (758.70)     | 117.9%   |
| 220            |                                               | 4,250.00     | 164.00    | 5,008.70   | (758.70)     | 117.9%   |
| 522 45 43 0-00 | Travel Expenses - ADMIN                       | 6,000.00     | 0.00      | 2,189.36   | 3,810.64     | 36.5%    |
| 522 45 43 1-00 | Travel Expenses - BOARD                       | 6,500.00     | 0.00      | 3,354.34   | 3,145.66     | 51.6%    |
| 522 45 49 0-00 | Registration Fees - ADMIN                     | 6,000.00     | 369.00    | 3,212.00   | 2,788.00     | 53.5%    |
| 522 45 49 1-00 | Registration Fees - BOARD                     | 3,500.00     | 0.00      | 1,475.00   | 2,025.00     | 42.1%    |
| 245            |                                               | 22,000.00    | 369.00    | 10,230.70  | 11,769.30    | 46.5%    |
| 520            |                                               | 291,450.00   | 10,394.48 |            |              |          |
|                |                                               | 291,700.00   | 10,374.40 | 318,001.65 | (26,551.65)  | 109.1%   |
| 580            |                                               |              |           |            |              |          |
| 589 31 00 0-00 | Leasehold Excise Tax/Sales Tax<br>Remit       | 1,500.00     | 3.40      | 700.92     | 799.08       | 46.7%    |
| 589 90 00 0-00 | Other Custodial Activities -<br>Refunds       | 10,000.00    | 1,902.52  | 8,970.47   | 1,029.53     | 89.7%    |

| MCAG #: 01     |                                                     |              |          |           | Page:     | 2     |
|----------------|-----------------------------------------------------|--------------|----------|-----------|-----------|-------|
| 001 MFD - Ex   | pense Fund 781-70                                   | -            |          |           |           |       |
| Expenditures   |                                                     | Amt Budgeted | August   | YTD       | Remaining |       |
| 580            |                                                     |              |          |           |           |       |
| 580            |                                                     | 11,500.00    | 1,905.92 | 9,671.39  | 1,828.61  | 84.1% |
| 800 BC Droke   |                                                     |              |          |           |           |       |
| 520            |                                                     |              |          |           |           |       |
| 522 20 31 5-00 | Health & Safety - Operating<br>Supplies             | 7,000.00     | 0.00     | 3,135.32  | 3,864.68  | 44.8% |
| 522 20 35 4-00 | Exercise Equipment                                  | 8,000.00     | 0.00     | 7,705.08  | 294.92    | 96.3% |
| 522 20 48 5-00 | Exercise Equipment -<br>Maintenance & Repair        | 3,500.00     | 0.00     | 475.02    | 3,024.98  | 13.6% |
| 522 20 49 0-00 | Health & Safety - Dues &<br>Memberships             | 1,000.00     | 0.00     | 0.00      | 1,000.00  | 0.0%  |
| 220            |                                                     | 19,500.00    | 0.00     | 11,315.42 | 8,184.58  | 58.0% |
| 522 45 49 4-00 | Incident Management Training<br>Program (Blue Card) | 15,000.00    | 0.00     | 7,327.24  | 7,672.76  | 48.8% |
| 245            |                                                     | 15,000.00    | 0.00     | 7,327.24  | 7,672.76  | 48.8% |
| 520            |                                                     | 34,500.00    | 0.00     | 18,642.66 | 15,857.34 | 54.0% |
| 800 BC Dro     | ke                                                  | 34,500.00    | 0.00     | 18,642.66 | 15,857.34 | 54.0% |
| 805 MSA Mat    | sumura                                              |              |          |           |           |       |

| 522 41 31 0-00 | CPR/First Aid Class Supplies                | 1,500.00   | 20.00     | 20.00      | 1,480.00  | 1.3%   |
|----------------|---------------------------------------------|------------|-----------|------------|-----------|--------|
| 241            |                                             | 1,500.00   | 20.00     | 20.00      | 1,480.00  | 1.3%   |
| 522 45 25 5-00 | Medic School Expenses                       | 32,000.00  | 1,800.00  | 20,211.66  | 11,788.34 | 63.2%  |
| 522 45 43 6-00 | Travel Expense - EMS                        | 5,200.00   | 0.00      | 4,688.00   | 512.00    | 90.2%  |
| 522 45 49 6-00 | Registration - EMS                          | 13,620.00  | 125.00    | 13,515.31  | 104.69    | 99.2%  |
| 522 45 49 8-00 | Online CBT - User Fees                      | 6,100.00   | 0.00      | 6,105.00   | (5.00)    | 100.1% |
| 245            |                                             | 56,920.00  | 1,925.00  | 44,519.97  | 12,400.03 | 78.2%  |
| 522 70 31 0-00 | Medical Supplies                            | 194,500.00 | 13,674.14 | 134,079.36 | 60,420.64 | 68.9%  |
| 522 70 35 0-00 | Dept of Health Grant Purchase               | 1,200.00   | 0.00      | 1,815.75   | (615.75)  | 151.3% |
| 522 70 35 5-00 | Medical Equipment                           | 11,200.00  | 0.00      | 8,309.55   | 2,890.45  | 74.2%  |
| 522 70 41 0-00 | Ambulance Billing Services                  | 145,000.00 | 12,581.00 | 93,725.00  | 51,275.00 | 64.6%  |
| 522 70 41 3-00 | Medical Program Director/EMT<br>Assessments | 33,700.00  | 0.00      | 33,705.44  | (5.44)    | 100.0% |
| 522 70 41 7-00 | Physician Advisor Services                  | 27,020.00  | 2,252.00  | 18,016.00  | 9,004.00  | 66.7%  |
| 522 70 47 0-00 | Medical Waste Disposal                      | 2,500.00   | 152.79    | 994.87     | 1,505.13  | 39.8%  |
| 522 70 48 0-00 | Defib./Cot Maintenance<br>Agreement         | 22,000.00  | 0.00      | 7,373.15   | 14,626.85 | 33.5%  |
| 522 70 49 0-00 | SNOCO 911 - ESO EPCR User<br>Fees           | 16,000.00  | 1,143.29  | 7,502.06   | 8,497.94  | 46.9%  |
| 522 70 49 5-00 | EMS Printing Services                       | 1,000.00   | 0.00      | 0.00       | 1,000.00  | 0.0%   |
| 522 70 49 9-00 | EMS - Miscellaneous                         | 1,500.00   | 0.00      | 0.00       | 1,500.00  | 0.0%   |

Marysville Fire District Time: 08:34:43 Date: 09/09/2019 MCAG #: 0182 Page: 3 001 MFD - Expense Fund 781-70 Expenditures Amt Budgeted August YTD Remaining 520 270 455,620.00 29,803.22 305,521.18 150,098.82 67.1%520 514,040.00 31,748.22 350,061.15 163,978.85 68.1% 590 594 22 62 0-00 Automatic CPR Compressor 23,100.00 7,516.39 23,808.35 (708.35) 103.1% (FEMA Grant) 594 22 62 1-00 Cardiac Monitors/Automatic CPR 40,000.00 0.00 38,503.85 1,496.15 96.3% Compressor - Lease Purchase Installments 590 63,100.00 7,516.39 62,312.20 787.80 98.8% **805 MSA Matsumura** 577,140.00 39,264.61 412,373.35 164,766.65 71.5% 810 Wages/Benefits 520 522 10 10 0-00 Boardmember Compensation 25,000.00 2,432.00 13,088.00 11,912.00 52.4%

| 522 10 10 0-00                   | Boardinember Compensation                                           | 25,000.00              | 2,452.00          | 13,088.00          | 11,912.00              | 32.470        |
|----------------------------------|---------------------------------------------------------------------|------------------------|-------------------|--------------------|------------------------|---------------|
| 210                              |                                                                     | 25,000.00              | 2,432.00          | 13,088.00          | 11,912.00              | 52.4%         |
| 522 14 21 0-00<br>522 14 21 5-00 | Leoff I Uninsured Claims<br>Leoff I Retired/Insurance               | 15,000.00<br>86,000.00 | 62.00<br>8,616.08 | 62.00<br>36,800.32 | 14,938.00<br>49,199.68 | 0.4%<br>42.8% |
| 214                              |                                                                     | 101,000.00             | 8,678.08          | 36,862.32          | 64,137.68              | 36.5%         |
| 522 16 10 0-00<br>522 16 10 5-00 | Administrative Salaries<br>Administrative Overtime                  | 867,000.00             | 66,749.58         | 626,395.77         | 240,604.23             | 72.2%         |
| 522 16 10 5-00<br>522 16 20 0-00 | Administrative Overtime<br>Administrative Matching<br>Deferred Comp | 2,500.00<br>8,500.00   | 0.00<br>631.08    | 0.00<br>5,093.64   | 2,500.00<br>3,406.36   | 0.0%<br>59.9% |
| 522 16 21 0-10                   | Administrative Medical/Dental                                       | 165,000.00             | 12,357.36         | 98,709.52          | 66,290.48              | 59.8%         |
| 522 16 22 0-02                   | Administrative Retirement /<br>LEOFF II                             | 22,000.00              | 1,480.84          | 12,013.40          | 9,986.60               | 54.6%         |
| 522 16 22 5-00                   | Administrative Retirement /<br>PERS                                 | 59,000.00              | 5,011.10          | 40,686.39          | 18,313.61              | 69.0%         |
| 522 16 23 0-00                   | Medicare/Social Security - All<br>Employees                         | 175,000.00             | 14,782.32         | 118,590.69         | 56,409.31              | 67.8%         |
| 522 16 24 0-00                   | Unemployment Taxes - All<br>Employees                               | 5,000.00               | 1,026.90          | 4,956.07           | 43.93                  | 99.1%         |
| 522 16 25 0-00                   | Labor & Industries - All<br>Employees                               | 490,000.00             | 39,553.13         | 310,921.78         | 179,078.22             | 63.5%         |
| 522 16 25 5-00                   | WA Paid Family Medical Leave -<br>ESD                               | 10,000.00              | 214.17            | 1,874.68           | 8,125.32               | 18.7%         |
| 522 16 26 0-00                   | EAP - All Employees                                                 | 3,000.00               | 0.00              | 1,316.34           | 1,683.66               | 43.9%         |
| 522 16 27 0-00                   | Life Insurance - All Employees                                      | 12,500.00              | (3,036.86)        | 8,216.88           | 4,283.12               | 65.7%         |
| 522 16 28 0-00                   | HRA Account Contribution                                            | 116,000.00             | 0.00              | 110,952.96         | 5,047.04               | 95.6%         |
| 522 16 29 9-00                   | Payroll Clearing Account                                            | 0.00                   | 0.00              | (0.71)             | 0.71                   | 0.0%          |
| 216                              |                                                                     | 1,935,500.00           | 138,769.62        | 1,339,727.41       | 595,772.59             | 69.2%         |
| 522 18 10 0-00                   | SSD - Salaries - Deputy Chief                                       | 153,500.00             | 12,787.03         | 102,296.24         | 51,203.76              | 66.6%         |

Marysville Fire District

Time: 08:34:43 Date: 09/09/2019

| MCAG #: 013    | 82                                          |               |            |              | Page:        | 4     |
|----------------|---------------------------------------------|---------------|------------|--------------|--------------|-------|
| 001 MFD - Ex   | pense Fund 781-70                           | _             |            |              |              |       |
| Expenditures   |                                             | Amt Budgeted  | August     | YTD          | Remaining    |       |
| 520            |                                             |               |            |              |              |       |
| 522 18 21 0-10 | SSD - Medical/Dental - Deputy<br>Chief      | 25,730.00     | 1,387.43   | 11,099.44    | 14,630.56    | 43.1% |
| 522 18 22 0-02 | SSD - Retirement / LEOFF II                 | 9,300.00      | 681.55     | 5,529.14     | 3,770.86     | 59.5% |
| 218            |                                             | 188,530.00    | 14,856.01  | 118,924.82   | 69,605.18    | 63.1% |
| 522 20 10 0-00 | FS - Full Time Salaries                     | 6,710,000.00  | 565,013.90 | 4,324,976.29 | 2,385,023.71 | 64.5% |
| 522 20 10 5-00 | FS - Overtime                               | 678,360.00    | 0.00       | 0.00         | 678,360.00   | 0.0%  |
| 522 20 10 5-01 | FS - Overtime - PT Generated                | 0.00          | 0.00       | 13,767.31    | (13,767.31)  | 0.0%  |
| 522 20 10 5-02 | FS - Overtime - Paramedic CE                | 0.00          | 0.00       | 4,615.41     | (4,615.41)   | 0.0%  |
| 522 20 10 5-03 | FS - Overtime - Training                    | 0.00          | 0.00       | 0.00         | 0.00         | 0.0%  |
| 522 20 10 5-04 | FS - Overtime - Rescue                      | 0.00          | 0.00       | 13,457.83    | (13,457.83)  | 0.0%  |
| 522 20 10 5-05 | FS - Overtime - Sick Coverage               | 0.00          | 6,734.46   | 75,906.95    | (75,906.95)  | 0.0%  |
| 522 20 10 5-06 | FS - Overtime - Hazmat CE                   | 0.00          | 0.00       | 6,478.28     | (6,478.28)   | 0.0%  |
| 522 20 10 5-07 | FS - Overtime - Other                       | 0.00          | 12,720.16  | 103,408.03   | (103,408.03) | 0.0%  |
| 522 20 10 5-08 | FS - Overtime - OT Mandatory                | 0.00          | 0.00       | 12,199.99    | (12,199.99)  | 0.0%  |
| 522 20 10 5-09 | FS - Overtime - SCFTA                       | 0.00          | 3,459.13   | 20,339.20    | (20,339.20)  | 0.0%  |
| 522 20 10 7-00 | FS - Acting Pay                             | 16,000.00     | 2,011.95   | 9,520.07     | 6,479.93     | 59.5% |
| 522 20 10 9-00 | FS - Part Time Salaries                     | 453,900.00    | 28,951.50  | 252,251.50   | 201,648.50   | 55.6% |
| 522 20 10 9-00 | FS - Matching Deferred                      | 210,000.00    |            |              |              |       |
| 322 20 20 0-00 | Compensation                                | 210,000.00    | 15,005.30  | 113,625.08   | 96,374.92    | 54.1% |
| 522 20 21 0-10 | FS - Medical/Dental                         | 1,669,600.00  | 112,504.62 | 880,329.78   | 789,270.22   | 52.7% |
| 522 20 21 5-00 | FS - MERP                                   | 57,600.00     | 4,800.00   | 32,700.00    | 24,900.00    | 56.8% |
| 522 20 22 0-02 | FS - Retirement / LEOFF II                  | 402,000.00    | 31,294.49  | 246,780.23   | 155,219.77   | 61.4% |
| 522 20 22 5-00 | FS - Retirement / PERS II & III             | 60,000.00     | 3,723.16   | 32,372.50    | 27,627.50    | 54.0% |
| 522 20 23 0-00 | Part-Time FF Appropriations                 | 1,600.00      | 0.00       | 947.12       | 652.88       | 59.2% |
| 220            |                                             | 10,259,060.00 | 786,218.67 | 6,143,675.57 | 4,115,384.43 | 59.9% |
| 522 30 10 0-00 | FP - Salaries                               | 487,000.00    | 40,168.55  | 321,348.40   | 165,651.60   | 66.0% |
| 522 30 10 5-00 | FP - Overtime                               | 5,000.00      | 277.56     | 2,499.90     | 2,500.10     | 50.0% |
| 522 30 10 5-08 | FP - OT Mandatory                           | 0.00          | 0.00       | 0.00         | 0.00         | 0.0%  |
| 522 30 20 0-00 | FP - Matching Deferred<br>Compensation      | 3,600.00      | 286.53     | 2,292.24     | 1,307.76     | 63.7% |
| 522 30 21 0-10 | FP - Medical / Dental                       | 83,000.00     | 6,848.78   | 54,790.24    | 28,209.76    | 66.0% |
| 522 30 21 5-00 | FP - MERP                                   | 3,600.00      | 300.00     | 2,400.00     | 1,200.00     | 66.7% |
| 522 30 22 0-02 | FP - Retirement / LEOFF II                  | 25,000.00     | 1,773.98   | 14,406.98    | 10,593.02    | 57.6% |
| 522 30 22 5-00 | FP - Retirement / PERS                      | 12,000.00     | 921.20     | 7,356.70     | 4,643.30     | 61.3% |
| 230            |                                             | 619,200.00    | 50,576.60  | 405,094.46   | 214,105.54   | 65.4% |
| 522 45 10 0-00 | TRNGSalaries                                | 262,000.00    | 11,138.29  | 89,106.32    | 172,893.68   | 34.0% |
| 522 45 10 5-00 | TRNG - Overtime                             | 14,000.00     | 0.00       | 4,915.89     | 9,084.11     | 35.1% |
| 522 45 10 5-08 | TRNG - OT Mandatory                         | 0.00          | 0.00       | 0.00         | 0.00         | 0.0%  |
| 522 45 10 5-09 | TRNG - SCFTA                                | 0.00          | 0.00       | 0.00         | 0.00         | 0.0%  |
| 522 45 21 0-10 | TRNG - Medical/Dental                       | 52,000.00     | 2,143.46   | 17,147.68    | 34,852.32    | 33.0% |
| 522 45 21 5-00 | TRNG - MERP                                 | 3,600.00      | 150.00     | 1,200.00     | 2,400.00     | 33.3% |
| 522 45 22 0-02 | TRNG - Retirement / LEOFF II                | 16,500.00     | 593.67     | 5,083.13     | 11,416.87    | 30.8% |
| 245            |                                             | 348,100.00    | 14,025.42  | 117,453.02   | 230,646.98   | 33.7% |
| 522 60 10 0-00 | SSD - Salaries - Mechanics                  | 185,000.00    | 14,995.84  | 119,966.72   | 65,033.28    | 64.8% |
| 522 60 10 5-00 | SSD - Overtime - Mechanics                  | 4,000.00      | 126.12     | 3,767.16     | 232.84       | 94.2% |
| 522 60 20 0-00 | SSD - Matching Deferred Comp -<br>Mechanics | 3,000.00      | 126.71     | 1,013.68     | 1,986.32     | 33.8% |

Marysville Fire District MCAG #: 0182

Time: 08:34:43 Date; 09/09/2019

| MCAG #: 013    |                                         |               |              |               | Page:        | 5     |
|----------------|-----------------------------------------|---------------|--------------|---------------|--------------|-------|
| 001 MFD - Ex   | pense Fund 781-70                       |               |              |               |              |       |
| Expenditures   |                                         | Amt Budgeted  | August       | YTD           | Remaining    |       |
| 520            |                                         |               |              |               |              |       |
| 522 60 21 0-10 | SSD - Medical / Dental -<br>Mechanics   | 52,000.00     | 3,994.70     | 31,957.60     | 20,042.40    | 61.5% |
| 522 60 22 5-00 | SSD - Retirement / PERS                 | 25,000.00     | 1,944.69     | 15,884.08     | 9,115.92     | 63.5% |
| 260            |                                         | 269,000.00    | 21,188.06    | 172,589.24    | 96,410.76    | 64.2% |
| 522 70 10 0-00 | EMS - Salaries                          | 2,765,000.00  | 240,324.71   | 1,921,608.57  | 843,391.43   | 69.5% |
| 522 70 10 5-00 | EMS - Overtime                          | 238,350.00    | 0.00         | 0.00          | 238,350.00   | 0.0%  |
| 522 70 10 5-01 | EMS - Overtime - PT Generated           | 0.00          | 0.00         | 1,728.63      | (1,728.63)   | 0.0%  |
| 522 70 10 5-02 | EMS - Overtime - Paramedic CE           | 0.00          | 646.04       | 45,403.80     | (45,403.80)  | 0.0%  |
| 522 70 10 5-03 | EMS - Overtime - Training               | 0.00          | 0.00         | 0.00          | 0.00         | 0.0%  |
| 522 70 10 5-04 | EMS - Overtime - Rescue                 | 0.00          | 0.00         | 0.00          | 0.00         | 0.0%  |
| 522 70 10 5-05 | EMS - Overtime - Sick Coverage          | 0.00          | 3,326.98     | 80,231.59     | (80, 231.59) | 0.0%  |
| 522 70 10 5-06 | EMS - Overtime - Hazmat CE              | 0.00          | 0.00         | 1,242.45      | (1,242.45)   | 0.0%  |
| 522 70 10 5-07 | EMS - Overtime - Other                  | 0.00          | 2,472.12     | 36,719.82     | (36,719.82)  | 0.0%  |
| 522 70 10 5-08 | EMS - Overtime - OT Mandatory           | 0.00          | 0.00         | 1,532.04      | (1,532.04)   | 0.0%  |
| 522 70 10 5-09 | EMS - Overtime - SCFTA                  | 0.00          | 0.00         | 1,590.24      | (1,590.24)   | 0.0%  |
| 522 70 10 7-00 | EMS - Acting Pay                        | 2,000.00      | 225.12       | 506.40        | 1,493.60     | 25.3% |
| 522 70 20 0-00 | EMS - Matching Deferred<br>Compensation | 77,000.00     | 5,647.11     | 45,137.31     | 31,862.69    | 58.6% |
| 522 70 21 0-10 | EMS - Medical/Dental                    | 600,000.00    | 43,221.76    | 346,177.54    | 253,822.46   | 57.7% |
| 522 70 21 5-00 | EMS - MERP                              | 12,600.00     | 900.00       | 7,200.00      | 5,400.00     | 57.1% |
| 522 70 22 0-02 | EMS - Retirement / LEOFF II             | 165,000.00    | 13,164.84    | 113,314.86    | 51,685.14    | 68.7% |
| 270            |                                         | 3,859,950.00  | 309,928.68   | 2,602,393.25  | 1,257,556.75 | 67.4% |
| 520            |                                         | 17,605,340.00 | 1,346,673.14 | 10,949,808.09 | 6,655,531.91 | 62.2% |
| 810 Wages/H    | Senefits                                | 17,605,340.00 | 1,346,673.14 | 10,949,808.09 | 6,655,531.91 | 62.2% |

#### 815 BC Furness

| Apprenticeship Training                                      | 120,200.00                                                                                                                                                                                                                                                             | 268.28                                                                                                                                                                                                                                                                                      | 26,118.18                                                                                                                                                                                                                                                                                                                                                                                                                                                                                                                                                                    | 94,081.82                                                                                                                                                                                                                                                                                                                                                                                                                                                                                                                                                                                                                                                  | 21.7%                                                                                                                                                                                                                                                                                                                                                                                                                                                                                                                                                                                                                                                                                                                                                                                                                                                                  |
|--------------------------------------------------------------|------------------------------------------------------------------------------------------------------------------------------------------------------------------------------------------------------------------------------------------------------------------------|---------------------------------------------------------------------------------------------------------------------------------------------------------------------------------------------------------------------------------------------------------------------------------------------|------------------------------------------------------------------------------------------------------------------------------------------------------------------------------------------------------------------------------------------------------------------------------------------------------------------------------------------------------------------------------------------------------------------------------------------------------------------------------------------------------------------------------------------------------------------------------|------------------------------------------------------------------------------------------------------------------------------------------------------------------------------------------------------------------------------------------------------------------------------------------------------------------------------------------------------------------------------------------------------------------------------------------------------------------------------------------------------------------------------------------------------------------------------------------------------------------------------------------------------------|------------------------------------------------------------------------------------------------------------------------------------------------------------------------------------------------------------------------------------------------------------------------------------------------------------------------------------------------------------------------------------------------------------------------------------------------------------------------------------------------------------------------------------------------------------------------------------------------------------------------------------------------------------------------------------------------------------------------------------------------------------------------------------------------------------------------------------------------------------------------|
| TRNG - Operating Supplies                                    | 7,500.00                                                                                                                                                                                                                                                               | 0.00                                                                                                                                                                                                                                                                                        | 1,415.75                                                                                                                                                                                                                                                                                                                                                                                                                                                                                                                                                                     | 6,084.25                                                                                                                                                                                                                                                                                                                                                                                                                                                                                                                                                                                                                                                   | 18.9%                                                                                                                                                                                                                                                                                                                                                                                                                                                                                                                                                                                                                                                                                                                                                                                                                                                                  |
| Training Props                                               | 12,000.00                                                                                                                                                                                                                                                              | 721.59                                                                                                                                                                                                                                                                                      | 3,635.83                                                                                                                                                                                                                                                                                                                                                                                                                                                                                                                                                                     | 8,364.17                                                                                                                                                                                                                                                                                                                                                                                                                                                                                                                                                                                                                                                   | 30.3%                                                                                                                                                                                                                                                                                                                                                                                                                                                                                                                                                                                                                                                                                                                                                                                                                                                                  |
| Contracted Instructors /                                     | 7,500.00                                                                                                                                                                                                                                                               | 0.00                                                                                                                                                                                                                                                                                        | 5,500.00                                                                                                                                                                                                                                                                                                                                                                                                                                                                                                                                                                     | 2,000.00                                                                                                                                                                                                                                                                                                                                                                                                                                                                                                                                                                                                                                                   | 73.3%                                                                                                                                                                                                                                                                                                                                                                                                                                                                                                                                                                                                                                                                                                                                                                                                                                                                  |
|                                                              |                                                                                                                                                                                                                                                                        |                                                                                                                                                                                                                                                                                             |                                                                                                                                                                                                                                                                                                                                                                                                                                                                                                                                                                              |                                                                                                                                                                                                                                                                                                                                                                                                                                                                                                                                                                                                                                                            |                                                                                                                                                                                                                                                                                                                                                                                                                                                                                                                                                                                                                                                                                                                                                                                                                                                                        |
| Training Consortium Program<br>(Equip/Trng)                  | 20,000.00                                                                                                                                                                                                                                                              | 0.00                                                                                                                                                                                                                                                                                        | 7,900.00                                                                                                                                                                                                                                                                                                                                                                                                                                                                                                                                                                     | 12,100.00                                                                                                                                                                                                                                                                                                                                                                                                                                                                                                                                                                                                                                                  | 39.5%                                                                                                                                                                                                                                                                                                                                                                                                                                                                                                                                                                                                                                                                                                                                                                                                                                                                  |
| Travel Expense - FS                                          | 13,100.00                                                                                                                                                                                                                                                              | 0.00                                                                                                                                                                                                                                                                                        | 7,487.87                                                                                                                                                                                                                                                                                                                                                                                                                                                                                                                                                                     | 5,612.13                                                                                                                                                                                                                                                                                                                                                                                                                                                                                                                                                                                                                                                   | 57.2%                                                                                                                                                                                                                                                                                                                                                                                                                                                                                                                                                                                                                                                                                                                                                                                                                                                                  |
| Live Fire Training - Facility<br>Rental Site Use & Prep Fees | 13,200.00                                                                                                                                                                                                                                                              | 0.00                                                                                                                                                                                                                                                                                        | 2,339.69                                                                                                                                                                                                                                                                                                                                                                                                                                                                                                                                                                     | 10,860.31                                                                                                                                                                                                                                                                                                                                                                                                                                                                                                                                                                                                                                                  | 17.7%                                                                                                                                                                                                                                                                                                                                                                                                                                                                                                                                                                                                                                                                                                                                                                                                                                                                  |
| -                                                            | 21,500.00                                                                                                                                                                                                                                                              | 185.00                                                                                                                                                                                                                                                                                      | 7,782.80                                                                                                                                                                                                                                                                                                                                                                                                                                                                                                                                                                     | 13,717.20                                                                                                                                                                                                                                                                                                                                                                                                                                                                                                                                                                                                                                                  | 36.2%                                                                                                                                                                                                                                                                                                                                                                                                                                                                                                                                                                                                                                                                                                                                                                                                                                                                  |
| TRNG Miscellaneous                                           | 2,000.00                                                                                                                                                                                                                                                               | 0.00                                                                                                                                                                                                                                                                                        | 486.83                                                                                                                                                                                                                                                                                                                                                                                                                                                                                                                                                                       | 1,513.17                                                                                                                                                                                                                                                                                                                                                                                                                                                                                                                                                                                                                                                   | 24.3%                                                                                                                                                                                                                                                                                                                                                                                                                                                                                                                                                                                                                                                                                                                                                                                                                                                                  |
|                                                              | 217,000.00                                                                                                                                                                                                                                                             | 1,174.87                                                                                                                                                                                                                                                                                    | 62,666.95                                                                                                                                                                                                                                                                                                                                                                                                                                                                                                                                                                    | 154,333.05                                                                                                                                                                                                                                                                                                                                                                                                                                                                                                                                                                                                                                                 | 28.9%                                                                                                                                                                                                                                                                                                                                                                                                                                                                                                                                                                                                                                                                                                                                                                                                                                                                  |
| ness                                                         | 217,000.00                                                                                                                                                                                                                                                             | 1,174.87                                                                                                                                                                                                                                                                                    | 62,666.95                                                                                                                                                                                                                                                                                                                                                                                                                                                                                                                                                                    | 154,333.05                                                                                                                                                                                                                                                                                                                                                                                                                                                                                                                                                                                                                                                 | 28.9%                                                                                                                                                                                                                                                                                                                                                                                                                                                                                                                                                                                                                                                                                                                                                                                                                                                                  |
|                                                              | TRNG - Operating Supplies<br>Training Props<br>Contracted Instructors /<br>Evaluators<br>Training Consortium Program<br>(Equip/Trng)<br>Travel Expense - FS<br>Live Fire Training - Facility<br>Rental Site Use & Prep Fees<br>Registration - FS<br>TRNG Miscellaneous | TRNG - Operating Supplies7,500.00Training Props12,000.00Contracted Instructors /7,500.00Evaluators7,500.00Training Consortium Program20,000.00(Equip/Trng)13,100.00Live Fire Training - Facility13,200.00Rental Site Use & Prep Fees21,500.00Registration - FS21,500.00Z17,000.00217,000.00 | TRNG - Operating Supplies       7,500.00       0.00         Training Props       12,000.00       721.59         Contracted Instructors /       7,500.00       0.00         Evaluators       7,500.00       0.00         Training Consortium Program       20,000.00       0.00         (Equip/Trng)       13,100.00       0.00         Travel Expense - FS       13,100.00       0.00         Live Fire Training - Facility       13,200.00       0.00         Rental Site Use & Prep Fees       21,500.00       185.00         TRNG Miscellaneous       2,000.00       0.00 | TRNG - Operating Supplies       7,500.00       0.00       1,415.75         Training Props       12,000.00       721.59       3,635.83         Contracted Instructors /       7,500.00       0.00       5,500.00         Evaluators       7,500.00       0.00       7,900.00         Training Consortium Program       20,000.00       0.00       7,900.00         (Equip/Trng)       13,100.00       0.00       7,487.87         Live Fire Training - Facility       13,200.00       0.00       2,339.69         Rental Site Use & Prep Fees       21,500.00       185.00       7,782.80         TRNG Miscellaneous       2,000.00       0.00       486.83 | TRNG - Operating Supplies       7,500.00       0.00       1,415.75       6,084.25         Training Props       12,000.00       721.59       3,635.83       8,364.17         Contracted Instructors /       7,500.00       0.00       5,500.00       2,000.00         Evaluators       7,500.00       0.00       7,900.00       1,2,100.00         Evaluators       7       7,500.00       0.00       7,900.00       1,2,100.00         Evaluators       7       13,100.00       0.00       7,487.87       5,612.13         Live Fire Training - Facility       13,200.00       0.00       2,339.69       10,860.31         Rental Site Use & Prep Fees       21,500.00       185.00       7,782.80       13,717.20         TRNG Miscellaneous       2,000.00       0.00       486.83       1,513.17         217,000.00       1,174.87       62,666.95       154,333.05 |

820 BC Soper

|                                                                                                                                                                                                                                               |                                                                                                                                                                                                        |                                                                                       | ]                                                          | C'                                                                             | <b>.</b>                                                                      | 001001                                                              |
|-----------------------------------------------------------------------------------------------------------------------------------------------------------------------------------------------------------------------------------------------|--------------------------------------------------------------------------------------------------------------------------------------------------------------------------------------------------------|---------------------------------------------------------------------------------------|------------------------------------------------------------|--------------------------------------------------------------------------------|-------------------------------------------------------------------------------|---------------------------------------------------------------------|
|                                                                                                                                                                                                                                               |                                                                                                                                                                                                        |                                                                                       |                                                            | Fime: 08:34:43                                                                 | B Date: 09/<br>Page:                                                          | 09/201                                                              |
| Ener or 114                                                                                                                                                                                                                                   | pense Fund 781-70                                                                                                                                                                                      |                                                                                       |                                                            |                                                                                |                                                                               |                                                                     |
| Expenditures                                                                                                                                                                                                                                  |                                                                                                                                                                                                        | Amt Budgeted                                                                          | August                                                     | YTD                                                                            | Remaining                                                                     |                                                                     |
| 520                                                                                                                                                                                                                                           |                                                                                                                                                                                                        |                                                                                       |                                                            |                                                                                |                                                                               |                                                                     |
| 522 20 24 0-00<br>522 20 31 7-00                                                                                                                                                                                                              | Uniforms - All Employees<br>Honor Guard Supplies                                                                                                                                                       | 78,950.00<br>500.00                                                                   | 11,814.69<br>0.00                                          | 63,530.38<br>0.00                                                              | 15,419.62<br>500.00                                                           | 80.59<br>0.09                                                       |
| 520                                                                                                                                                                                                                                           |                                                                                                                                                                                                        | 79,450.00                                                                             | 11,814.69                                                  | 63,530.38                                                                      | 15,919.62                                                                     | 80.09                                                               |
| 820 BC Sope                                                                                                                                                                                                                                   | er                                                                                                                                                                                                     | 79,450.00                                                                             | 11,814.69                                                  | 63,530.38                                                                      | 15,919.62                                                                     | 80.04                                                               |
| 830 DC Cole                                                                                                                                                                                                                                   |                                                                                                                                                                                                        |                                                                                       |                                                            |                                                                                |                                                                               |                                                                     |
| 520                                                                                                                                                                                                                                           |                                                                                                                                                                                                        |                                                                                       |                                                            |                                                                                |                                                                               |                                                                     |
| 522 20 35 2-00                                                                                                                                                                                                                                | Hose Nozzle Replacement                                                                                                                                                                                | 51,000.00                                                                             | 0.00                                                       | 0.00                                                                           | 51,000.00                                                                     | 0.0%                                                                |
| 522 20 36 0-00                                                                                                                                                                                                                                | E61A Small Equipment & Tools                                                                                                                                                                           | 12,850.00                                                                             | 0.00                                                       | 0.00                                                                           | 12,850.00                                                                     | 0.0%                                                                |
| 522 20 36 1-00                                                                                                                                                                                                                                | Ballistic Vests                                                                                                                                                                                        | 80,000.00                                                                             | 0.00                                                       | 0.00                                                                           | 80,000.00                                                                     | 0.0%                                                                |
| 522 20 49 5-00                                                                                                                                                                                                                                | Peer Support Program                                                                                                                                                                                   | 10,650.00                                                                             | 0.00                                                       | 1,477.89                                                                       | 9,172.11                                                                      | 13.9%                                                               |
| 220                                                                                                                                                                                                                                           |                                                                                                                                                                                                        | 154,500.00                                                                            | 0.00                                                       | 1,477.89                                                                       | 153,022.11                                                                    | 1.0%                                                                |
| 522 70 35 7-00                                                                                                                                                                                                                                | Medic Unit Extinguishers                                                                                                                                                                               | 1,600.00                                                                              | 0.00                                                       | 0.00                                                                           | 1,600.00                                                                      | 0.0%                                                                |
| 270                                                                                                                                                                                                                                           |                                                                                                                                                                                                        | 1,600.00                                                                              | 0.00                                                       | 0.00                                                                           | 1,600.00                                                                      | 0.0%                                                                |
| 520                                                                                                                                                                                                                                           |                                                                                                                                                                                                        | 156,100.00                                                                            | 0.00                                                       | 1,477.89                                                                       | 154,622.11                                                                    | 0.9%                                                                |
| 590                                                                                                                                                                                                                                           |                                                                                                                                                                                                        |                                                                                       |                                                            |                                                                                |                                                                               |                                                                     |
| 594 22 62 6-00                                                                                                                                                                                                                                | E61A Equipment - Thermal<br>Imaging Camera                                                                                                                                                             | 8,000.00                                                                              | 4,991.74                                                   | 4,991.74                                                                       | 3,008.26                                                                      | 62.4%                                                               |
| 590                                                                                                                                                                                                                                           |                                                                                                                                                                                                        | 8,000.00                                                                              | 4,991.74                                                   | 4,991.74                                                                       | 3,008.26                                                                      | 62.4%                                                               |
| 830 DC Cole                                                                                                                                                                                                                                   |                                                                                                                                                                                                        | 164,100.00                                                                            | 4,991.74                                                   | 6,469.63                                                                       | 157,630.37                                                                    | 3.9%                                                                |
| 835 FM Malon                                                                                                                                                                                                                                  | iey                                                                                                                                                                                                    |                                                                                       |                                                            |                                                                                |                                                                               |                                                                     |
|                                                                                                                                                                                                                                               |                                                                                                                                                                                                        |                                                                                       |                                                            |                                                                                |                                                                               |                                                                     |
| 520                                                                                                                                                                                                                                           |                                                                                                                                                                                                        |                                                                                       |                                                            |                                                                                | 43,705.07                                                                     | 65.0%                                                               |
| 520<br>522 20 24 5-00                                                                                                                                                                                                                         | Protective Gear & Equipment                                                                                                                                                                            | 125,000.00                                                                            | 992.09                                                     | 81.294.93                                                                      | T.J. 10.J.01                                                                  |                                                                     |
| 522 20 24 5-00                                                                                                                                                                                                                                | Protective Gear & Equipment<br>PPE - Hood Replacements                                                                                                                                                 | 125,000.00<br>16,500.00                                                               | <b>992.09</b><br>0.00                                      | 81,294.93<br>16,440.47                                                         | 59.53                                                                         | 99.6%                                                               |
| 522 20 24 5-00<br>522 20 24 7-00                                                                                                                                                                                                              |                                                                                                                                                                                                        |                                                                                       |                                                            | 81,294.93<br>16,440.47<br>5,457.37                                             |                                                                               |                                                                     |
| 522 20 24 5-00<br>522 20 24 7-00<br>522 20 35 1-00                                                                                                                                                                                            | PPE - Hood Replacements<br>SCBA Annual Mask                                                                                                                                                            | 16,500.00                                                                             | 0.00                                                       | 16,440.47                                                                      | 59.53                                                                         | 91.0%                                                               |
| 522 20 24 5-00<br>522 20 24 7-00<br>522 20 35 1-00<br>522 20 35 9-00                                                                                                                                                                          | PPE - Hood Replacements<br>SCBA Annual Mask<br>Replacement<br>Respirator Fit Test                                                                                                                      | 16,500.00<br>6,000.00                                                                 | 0.00<br>0.00                                               | 16,440.47<br>5,457.37<br>0.00                                                  | 59.53<br>542.63<br>1,500.00                                                   | 91.0%<br>0.0%                                                       |
| 522       20       24       5-00         522       20       24       7-00         522       20       24       7-00         522       20       35       1-00         522       20       35       9-00         522       20       41       0-00 | PPE - Hood Replacements<br>SCBA Annual Mask<br>Replacement<br>Respirator Fit Test<br>Maint/Supplies                                                                                                    | 16,500.00<br>6,000.00<br>1,500.00                                                     | 0.00<br>0.00<br>0.00                                       | 16,440.47<br>5,457.37                                                          | 59.53<br>542.63                                                               | 91.0%<br>0.0%<br>35.0%                                              |
| 522       20       24       5-00         522       20       24       7-00         522       20       24       7-00         522       20       35       1-00         522       20       35       9-00         522       20       41       0-00 | PPE - Hood Replacements<br>SCBA Annual Mask<br>Replacement<br>Respirator Fit Test<br>Maint/Supplies<br>PPE - Inspections/Repairs<br>SCBA Contracted Maintenance                                        | 16,500.00<br>6,000.00<br>1,500.00<br>25,000.00                                        | 0.00<br>0.00<br>0.00<br>2,114.38                           | 16,440.47<br>5,457.37<br>0.00<br>8,751.13                                      | 59.53<br>542.63<br>1,500.00<br>16,248.87                                      | 91.0%<br>0.0%<br>35.0%<br>74.9%                                     |
| 522 20 24 5-00<br>522 20 24 7-00<br>522 20 35 1-00<br>522 20 35 9-00<br>522 20 41 0-00<br>522 20 48 7-00<br>220                                                                                                                               | PPE - Hood Replacements<br>SCBA Annual Mask<br>Replacement<br>Respirator Fit Test<br>Maint/Supplies<br>PPE - Inspections/Repairs<br>SCBA Contracted Maintenance<br>Services                            | 16,500.00<br>6,000.00<br>1,500.00<br>25,000.00<br>18,000.00<br>192,000.00             | 0.00<br>0.00<br>2,114.38<br>2,649.14<br>5,755.61           | 16,440.47<br>5,457.37<br>0.00<br>8,751.13<br>13,490.38<br>125,434.28           | 59.53<br>542.63<br>1,500.00<br>16,248.87<br>4,509.62<br>66,565.72             | 91.0%<br>0.0%<br>35.0%<br>74.9%<br>65.3%                            |
| 522 20 24 5-00<br>522 20 24 7-00<br>522 20 35 1-00<br>522 20 35 9-00<br>522 20 41 0-00<br>522 20 48 7-00<br>220<br>522 30 31 0-00                                                                                                             | PPE - Hood Replacements<br>SCBA Annual Mask<br>Replacement<br>Respirator Fit Test<br>Maint/Supplies<br>PPE - Inspections/Repairs<br>SCBA Contracted Maintenance                                        | 16,500.00<br>6,000.00<br>1,500.00<br>25,000.00<br>18,000.00<br>192,000.00<br>7,000.00 | 0.00<br>0.00<br>2,114.38<br>2,649.14<br>5,755.61<br>528.14 | 16,440.47<br>5,457.37<br>0.00<br>8,751.13<br>13,490.38<br>125,434.28<br>872.14 | 59.53<br>542.63<br>1,500.00<br>16,248.87<br>4,509.62<br>66,565.72<br>6,127.86 | 99.6%<br>91.0%<br>0.0%<br>35.0%<br>74.9%<br>65.3%<br>12.5%<br>49.5% |
| 522 20 24 5-00<br>522 20 24 7-00<br>522 20 35 1-00<br>522 20 35 9-00<br>522 20 41 0-00<br>522 20 48 7-00<br>220<br>522 30 31 0-00<br>522 30 31 3-00                                                                                           | PPE - Hood Replacements<br>SCBA Annual Mask<br>Replacement<br>Respirator Fit Test<br>Maint/Supplies<br>PPE - Inspections/Repairs<br>SCBA Contracted Maintenance<br>Services<br>FP - Operating Supplies | 16,500.00<br>6,000.00<br>1,500.00<br>25,000.00<br>18,000.00<br>192,000.00             | 0.00<br>0.00<br>2,114.38<br>2,649.14<br>5,755.61           | 16,440.47<br>5,457.37<br>0.00<br>8,751.13<br>13,490.38<br>125,434.28           | 59.53<br>542.63<br>1,500.00<br>16,248.87<br>4,509.62<br>66,565.72             | 91.0%<br>0.0%<br>35.0%<br>74.9%<br>65.3%                            |
| 520                                                                                                                                                                                                                                           |                                                                                                                                                                                                        |                                                                                       |                                                            |                                                                                | 43 705                                                                        | .07                                                                 |

Marysville Fire District

Air Sample Testing

| B Date: 09/09/201 | 9 |
|-------------------|---|
|-------------------|---|

| MCAG #: 01                       |                                                                |                        |                |                      | Page:                   | ,              |
|----------------------------------|----------------------------------------------------------------|------------------------|----------------|----------------------|-------------------------|----------------|
| Expenditures                     | pense Fund 781-70                                              | -<br>Amt Budgeted      | August         | VTD                  | Domoining               |                |
|                                  |                                                                | Ann Budgeted           | August         | YTD                  | Remaining               |                |
| 520                              |                                                                |                        |                |                      |                         |                |
| 522 30 49 0-00                   | FP Memberships, Dues,<br>Subscriptions                         | 4,000.00               | 140.00         | 3,225.00             | 775.00                  | 80.6%          |
| 522 30 49 5-00                   | Newsletters & Communtiy<br>Publications                        | 20,000.00              | 163.95         | 163.95               | 19,836.05               | 0.8%           |
| 522 30 49 9-00                   | FP Miscellaneous                                               | 800.00                 | 0.00           | 306.80               | 493.20                  | 38.4%          |
| 230                              |                                                                | 51,800.00              | 1,357.09       | 10,829.03            | 40,970.97               | 20.9%          |
| 522 45 43 3-00<br>522 45 49 3-00 | Travel Expenses - FP<br>Registration - FP                      | 4,500.00<br>5,000.00   | 0.00<br>150.00 | 1,542.48<br>1,404.87 | 2,957.52<br>3,595.13    | 34.3%<br>28.1% |
| 245                              |                                                                | 9,500.00               | 150.00         | 2,947.35             | 6,552.65                | 31.0%          |
| 520                              |                                                                | 253,300.00             | 7,262.70       | 139,210.66           | 114,089.34              | 55.0%          |
| 590                              |                                                                |                        |                |                      |                         |                |
| 594 22 62 3-00<br>594 22 62 4-00 | Ultra-Sonic PPE Washer<br>Respirator Fit Test Machine          | 18,700.00<br>20,000.00 | 0.00<br>0.00   | 20,458.09<br>0.00    | (1,758.09)<br>20,000.00 | 109.4%<br>0.0% |
| 590                              |                                                                | 38,700.00              | 0.00           | 20,458.09            | 18,241.91               | 52.9%          |
| 835 FM Ma                        | loney                                                          | 292,000.00             | 7,262.70       | 159,668.75           | 132,331.25              | 54.7%          |
| 840 DC Neuho                     | off                                                            |                        |                |                      |                         |                |
| 520                              |                                                                |                        |                |                      |                         |                |
| 522 18 35 0-00                   | Computer Software/Parts                                        | 20,000.00              | 392.60         | 2,266.84             | 17,733.16               | 11.3%          |
| 522 18 35 7-00                   | Computer Hardware                                              | 25,000.00              | 2,525.54       | 2,727.37             | 22,272.63               | 10.9%          |
| 522 18 42 0-00                   | Telephone - All Stations                                       | 28,000.00              | 2,314.56       | 18,128.94            | 9,871.06                | 64.7%          |
| 522 18 42 3-00                   | Cellular Phone Service                                         | 26,000.00              | 2,351.97       | 13,176.47            | 12,823.53               | 50.7%          |
| 522 18 42 7-00<br>522 18 45 0-00 | Network Lines & Maintenance                                    | 89,000.00              | 17,320.74      | 72,602.12            | 16,397.88               | 81.6%          |
| 522 18 45 0-00                   | Office Equipment<br>Leases/Repairs/Maint.                      | 14,000.00              | 822.48         | 6,563.39             | 7,436.61                | 46.9%          |
| 522 18 49 0-00                   | Computer Licensing/Support                                     | 84,500.00              | 738.71         | 62,563.12            | 21,936.88               | 74.0%          |
| 522 18 49 9-00                   | CTS Miscellaneous                                              | 500.00                 | 52.89          | 74.33                | 425.67                  | 14.9%          |
| 218                              |                                                                | 287,000.00             | 26,519.49      | 178,102.58           | 108,897.42              | 62.1%          |
| 522 20 32 0-00                   | FS Vehicles -<br>Fuel/Lubricants/Antifreeze                    | 50,000.00              | 4,425.43       | 31,080.81            | 18,919.19               | 62.2%          |
| 522 20 35 5-00                   | Communications Equipment & Maintenance                         | 10,000.00              | 248.23         | 5,222.39             | 4,777.61                | 52.2%          |
| 522 20 41 7-00                   | GIS - Contracted Services & Mapping Misc.                      | 500.00                 | 0.00           | 0.00                 | 500.00                  | 0.0%           |
| 522 20 45 0-00                   | SNOCO 911 - Managed Laptop<br>Program                          | 22,000.00              | 1,334.48       | 9,341.36             | 12,658.64               | 42.5%          |
| 522 20 45 2-00                   | SNOCO 911 - Dispatch Services                                  | 649,500.00             | 54,115.14      | 432,921.12           | 216,578.88              | 66.7%          |
| 522 20 45 4-00                   | SNOCO 911 - Locution System<br>Install Pymt & Annual Licensing | 34,020.00              | 0.00           | 34,786.13            | (766.13)                | 102.3%         |
| 522 20 45 6-00                   | Snohomish County - 800 Mhz<br>O&M Fees                         | 50,000.00              | 0.00           | 44,577.60            | 5,422.40                | 89.2%          |
| 522 20 48 0-00                   | SCBA - Compressor Repairs &                                    | 3,700.00               | 0.00           | 947.11               | 2,752.89                | 25.6%          |

Marysville Fire District

Time: 08:34:43 Date: 09/09/2019

|                                                                                        |                                                                                                                                                       |                                                                                         |                                                        |                                                           | Page:                                                           |                                           |
|----------------------------------------------------------------------------------------|-------------------------------------------------------------------------------------------------------------------------------------------------------|-----------------------------------------------------------------------------------------|--------------------------------------------------------|-----------------------------------------------------------|-----------------------------------------------------------------|-------------------------------------------|
|                                                                                        | pense Fund 781-70                                                                                                                                     |                                                                                         |                                                        |                                                           |                                                                 |                                           |
| Expenditures                                                                           |                                                                                                                                                       | Amt Budgeted                                                                            | August                                                 | YTD                                                       | Remaining                                                       |                                           |
| 520                                                                                    |                                                                                                                                                       |                                                                                         |                                                        |                                                           |                                                                 |                                           |
| 522 20 48 3-00                                                                         | Communications Equipment<br>Repair                                                                                                                    | 9,000.00                                                                                | 1,801.35                                               | 9,509.20                                                  | (509.20)                                                        | 105.7%                                    |
| 220                                                                                    |                                                                                                                                                       | 828,720.00                                                                              | 61,924.63                                              | 568,385.72                                                | 260,334.28                                                      | 68.6%                                     |
| 522 45 43 2-00<br>522 45 49 2-00                                                       | Travel Expenses - SSD<br>Registration Fees - SSD                                                                                                      | 2,500.00<br>3,000.00                                                                    | 0.00<br>140.00                                         | 621.20<br>2,005.00                                        | 1,878.80<br>995.00                                              | 24.8%<br>66.8%                            |
| 245                                                                                    |                                                                                                                                                       | 5,500.00                                                                                | 140.00                                                 | 2,626.20                                                  | 2,873.80                                                        | 47.7%                                     |
| 522 50 31 0-00<br>522 50 35 0-00                                                       | Facilities - Operating Supplies<br>Facilities - Furniture, Equipment,<br>Appliances                                                                   | 35,000.00<br>17,000.00                                                                  | 2,601.05<br>5,544.72                                   | 21,216.54<br>17,654.41                                    | 13,783.46<br>(654.41)                                           | 60.6%<br>103.8%                           |
| 522 50 41 0-00                                                                         | Facilities - Landscaping &<br>Janitorial Service                                                                                                      | 50,000.00                                                                               | 4,375.00                                               | 23,415.89                                                 | 26,584.11                                                       | 46.8%                                     |
| 522 50 45 0-00<br>522 50 47 0-00<br>522 50 47 5-00<br>522 50 48 0-00<br>522 50 48 5-00 | Equipment & Other Rentals<br>Water / Sewer / Garbage<br>Electricity / Natural Gas<br>Facilities - Contacted Repair<br>St 61 Facility Use Allocation - | $\begin{array}{c} 1,000.00\\ 33,000.00\\ 100,000.00\\ 75,000.00\\ 40,000.00\end{array}$ | 0.00<br>4,129.19<br>12,494.66<br>8,331.72<br>14,642.71 | 0.00<br>20,096.45<br>55,768.53<br>193,724.00<br>23,125.21 | 1,000.00<br>12,903.55<br>44,231.47<br>(118,724.00)<br>16,874.79 | 0.0%<br>60.9%<br>55.8%<br>258.3%<br>57.8% |
| 522 50 49 9-00                                                                         | Maint & Repair<br>Miscellaneous<br>Facilities/Vehicles/Equipt                                                                                         | 1,500.00                                                                                | 0.00                                                   | 270.64                                                    | 1,229.36                                                        | 18.0%                                     |
| 250                                                                                    |                                                                                                                                                       | 352,500.00                                                                              | 52,119.05                                              | 355,271.67                                                | (2,771.67)                                                      | 100.8%                                    |
| 522 60 31 0-00                                                                         | Vehicle / Shop - Operating<br>Supplies                                                                                                                | 110,000.00                                                                              | 25,019.78                                              | 80,359.47                                                 | 29,640.53                                                       | 73.1%                                     |
| 522 60 35 0-00                                                                         | Vehicle / Shop - Tools &<br>Equipment                                                                                                                 | 7,500.00                                                                                | 92.19                                                  | 465.61                                                    | 7,034.39                                                        | 6.2%                                      |
| 522 60 48 0-00<br>522 60 48 2-00<br>522 60 48 5-00                                     | Vehicles - Contracted Repair<br>Vehicles - Cleaning Services<br>Equipment - Contracted<br>Repair/Testing                                              | 45,000.00<br>1,500.00<br>15,000.00                                                      | 2,754.36<br>229.05<br>0.00                             | 42,264.42<br>523.05<br>9,472.29                           | 2,735.58<br>976.95<br>5,527.71                                  | 93.9%<br>34.9%<br>63.1%                   |
| 260                                                                                    |                                                                                                                                                       | 179,000.00                                                                              | 28,095.38                                              | 133,084.84                                                | 45,915.16                                                       | 74.3%                                     |
| 522 70 32 0-00                                                                         | EMS Vehicles -<br>Fuel/Lubricants/Antifreeze                                                                                                          | 60,000.00                                                                               | 4,741.24                                               | 34,102.72                                                 | 25,897.28                                                       | 56.8%                                     |
| 270                                                                                    |                                                                                                                                                       | 60,000.00                                                                               | 4,741.24                                               | 34,102.72                                                 | 25,897.28                                                       | 56.8%                                     |
| 520                                                                                    |                                                                                                                                                       | 1,712,720.00                                                                            | 173,539.79                                             | 1,271,573.73                                              | 441,146.27                                                      | 74.2%                                     |
| 90                                                                                     |                                                                                                                                                       |                                                                                         |                                                        |                                                           |                                                                 |                                           |
| 594 22 62 2-00<br>594 22 62 5-00                                                       | SCBA Compressor<br>ESO Computers                                                                                                                      | 60,000.00<br>40,000.00                                                                  | 0.00<br>0.00                                           | 0.00<br>34,442.14                                         | 60,000.00<br>5,557.86                                           | 0.0%<br>86.1%                             |
| 590                                                                                    |                                                                                                                                                       | 100,000.00                                                                              | 0.00                                                   | 34,442.14                                                 | 65,557.86                                                       | 34.4%                                     |
| 840 DC Neul                                                                            | hoff                                                                                                                                                  | 1,812,720.00                                                                            | 173,539.79                                             | 1,306,015.87                                              | 506,704.13                                                      | 72.0%                                     |

845 BC Taylor

Marysville Fire District

Time: 08:34:43 Date: 09/09/2019

| MCAG #: 013    | 82                                        |                 |                |                 | Page:        | 9     |
|----------------|-------------------------------------------|-----------------|----------------|-----------------|--------------|-------|
| 001 MFD - Ex   | pense Fund 781-70                         |                 |                |                 |              |       |
| Expenditures   |                                           | Amt Budgeted    | August         | YTD             | Remaining    |       |
| 520            |                                           |                 |                |                 |              |       |
| 522 20 25 5-00 | Haz/Mat Physicals                         | 3,000.00        | 0.00           | 1,782.00        | 1,218.00     | 59.4% |
| 522 20 35 3-00 | Hazmat Equipment                          | 5,000.00        | 496.14         | 1,028.34        | 3,971.66     | 20.6% |
| 522 20 35 6-00 | Water/Swimmer Program -<br>Equipment      | 4,600.00        | 1,635.43       | 2,837.38        | 1,762.62     | 61.7% |
| 522 20 35 7-00 | Tech Rescue Equipment                     | 6,300.00        | 126.49         | 2,633.16        | 3,666.84     | 41.8% |
| 522 20 35 8-00 | Hazmat CGI/PID Detectors                  | 8,150.00        | 0.00           | 0.00            | 8,150.00     | 0.0%  |
| 522 20 45 5-00 | SCSOJB - Special Operations<br>Assessment | 9,500.00        | 0.00           | 9,474.71        | 25.29        | 99.7% |
| 220            |                                           | 36,550.00       | 2,258.06       | 17,755.59       | 18,794.41    | 48.6% |
| 522 45 43 7-00 | Travel Expense - Special<br>Operations    | 5,400.00        | 0.00           | 0.00            | 5,400.00     | 0.0%  |
| 522 45 48 0-00 | Water/Swimmer Program -<br>Certification  | 5,000.00        | 2,600.00       | 2,600.00        | 2,400.00     | 52.0% |
| 522 45 49 7-00 | Registration - Special Operations         | 4,500.00        | 0.00           | 0.00            | 4,500.00     | 0.0%  |
| 245            |                                           | 14,900.00       | 2,600.00       | 2,600.00        | 12,300.00    | 17.4% |
| 520            |                                           | 51,450.00       | 4,858.06       | 20,355.59       | 31,094.41    | 39.6% |
| 845 BC Tayl    | or                                        | 51,450.00       | 4,858.06       | 20,355.59       | 31,094.41    | 39.6% |
| 850 BC Jesus   |                                           |                 |                |                 |              |       |
| 520            |                                           |                 |                |                 |              |       |
| 522 20 31 0-00 | FS - Operating Supplies<br>(Consumables)  | 14,000.00       | 323.38         | 8,422.40        | 5,577.60     | 60.2% |
| 522 20 35 0-00 | FS - Operating Equipment & Tools          | 19,000.00       | 1,283.69       | 6,260.65        | 12,739.35    | 33.0% |
| 522 20 49 9-00 | FS - Miscellaneous                        | 1,500.00        | 22.92          | 335.20          | 1,164.80     | 22.3% |
| 520            |                                           | 34,500.00       | 1,629.99       | 15,018.25       | 19,481.75    | 43.5% |
| 850 BC Jesu    | 8                                         | 34,500.00       | 1,629.99       | 15,018.25       | 19,481.75    | 43.5% |
| Fund Expenditu | ires:                                     | 21,171,150.00   | 1,603,509.99   | 13,342,222.56   | 7,828,927.44 | 63.0% |
| Fund Excess/(D | eficit):                                  | (21,171,150.00) | (1,603,509.99) | (13,342,222.56) |              |       |

## **MFD** Apparatus **YTD** - Expenses

|                              |                                          | Apparatus I I | D - Dapens  |                |                  |           |
|------------------------------|------------------------------------------|---------------|-------------|----------------|------------------|-----------|
| Marysville Fi<br>MCAG #: 013 |                                          |               |             | Time: 08:59:46 | Date: 0<br>Page: | 9/09/2019 |
| 302 MFD - Ap                 | paratus Replacement Fund 781-'           | 72            |             |                |                  |           |
| Expenditures                 |                                          | Amt Budgeted  | August      | YTD            | Remainin         | g         |
| 520                          |                                          |               |             |                |                  |           |
| 522 16 41 9-07               | Snohomish County - Investment<br>Fees    | 100.00        | 2.43        | 24.79          | 75.2             | 1 24.8%   |
| 520                          |                                          | 100.00        | 2.43        | 24.79          | 75.2             | 1 24.8%   |
| 840 DC Neuho                 | off                                      |               |             |                |                  |           |
| 594 22 64 0-07               | Staff Vehicle - Training Division        | 57,000.00     | 45,738.06   | 51,690.24      | 5,309.7          | 6 90.7%   |
| 594 22 64 3-07               | Staff Vehicle - Fire Prevention Division | 40,000.00     | 0.00        | 37,717.43      | 2,282.5          |           |
| 594 22 64 5-07               | Ambulance (3)                            | 840,000.00    | 0.00        | 824,148.55     | 15,851.4         |           |
| 594 22 64 7-07               | Staff Vehicle - EMS Division             | 52,000.00     | 47,776.50   | 53,668.01      | (1,668.01        | ) 103.2%  |
| 590                          |                                          | 989,000.00    | 93,514.56   | 967,224.23     | 21,775.7         | 7 97.8%   |
| 840 DC Neu                   | hoff                                     | 989,000.00    | 93,514.56   | 967,224.23     | 21,775.7         | 7 97.8%   |
| Fund Expenditu               | ires;                                    | 989,100.00    | 93,516.99   | 967,249.02     | 21,850.9         | 8 97.8%   |
| Fund Excess/(D               | eficit):                                 | (989,100.00)  | (93,516.99) | (967,249.02)   |                  |           |

## **MFD Reserve/Capital YTD - Expenses**

Marysville Fire District MCAG #: 0182

Time: 09:00:30 D

YTD

August

| Date: | 09/09/2019 |
|-------|------------|
| Page: | 1          |

Remaining

| MCAG #: 0182                               |              |
|--------------------------------------------|--------------|
| 301 MFD - Reserve/Capital Fund 781-73      | =5)          |
| Expenditures                               | Amt Budgeted |
| 520                                        |              |
| 522 16 41 8 06 GEMT Cost Bonort Consultant | 60.000.00    |

| 522 16 41 8-06                                                                          | GEMT Cost Report Consultant<br>Fees                                                      | 60,000.00                                         | 30,000.00                    | 30,000.00                    | 30,000.00                                         | 50.0%                |
|-----------------------------------------------------------------------------------------|------------------------------------------------------------------------------------------|---------------------------------------------------|------------------------------|------------------------------|---------------------------------------------------|----------------------|
| 522 16 41 9-06                                                                          | Snohomish County - Investment<br>Fees                                                    | 1,300.00                                          | 85.12                        | 661.93                       | 638.07                                            | 50.9%                |
| 522 70 41 0-06                                                                          | GEMT Settlement Funds -<br>Reimbursable IGT                                              | 887,000.00                                        | 0.00                         | 886,139.52                   | 860.48                                            | 99.9%                |
| 520                                                                                     |                                                                                          | 948,300.00                                        | 30,085.12                    | 916,801.45                   | 31,498.55                                         | 96.7%                |
| 590                                                                                     |                                                                                          |                                                   |                              |                              |                                                   |                      |
| 597 00 00 1-06                                                                          | Transfer Out - MFD Apparatus<br>Fund                                                     | 967,500.00                                        | 93,505.00                    | 946,397.00                   | 21,103.00                                         | 97.8%                |
|                                                                                         |                                                                                          |                                                   |                              |                              |                                                   |                      |
| 590                                                                                     |                                                                                          | 967,500.00                                        | 93,505.00                    | 946,397.00                   | 21,103.00                                         | 97.8%                |
| 840 DC Neuho                                                                            | off                                                                                      | 967,500.00                                        | 93,505.00                    | 946,397.00                   | 21,103.00                                         | 97.8%                |
| <b>840 DC Neuho</b><br>590                                                              |                                                                                          |                                                   |                              |                              |                                                   |                      |
| <b>840 DC Neuho</b><br>590<br>594 22 62 0-06                                            | Shop - Exhaust Extraction System                                                         | 25,000.00                                         | 0.00                         | 0.00                         | 25,000.00                                         | 0.0%                 |
| <b>840 DC Neuho</b><br>590<br>594 22 62 0-06<br>594 22 62 6-06                          |                                                                                          |                                                   |                              |                              |                                                   |                      |
| <b>840 DC Neuho</b><br>590<br>594 22 62 0-06<br>594 22 62 6-06                          | Shop - Exhaust Extraction System<br>Station 63 Generator                                 | 25,000.00<br>60,000.00                            | 0.00<br>0.00                 | 0.00<br>0.00                 | 25,000.00<br>60,000.00                            | 0.0%                 |
| <b>840 DC Neuho</b><br>590<br>594 22 62 0-06<br>594 22 62 6-06<br>594 22 62 8-06        | Shop - Exhaust Extraction System<br>Station 63 Generator<br>Station 65 Generator         | 25,000.00<br>60,000.00<br>70,000.00               | 0.00<br>0.00<br>0.00         | 0.00<br>0.00<br>0.00         | 25,000.00<br>60,000.00<br>70,000.00               | 0.0%<br>0.0%<br>0.0% |
| <b>840 DC Neuho</b><br>590<br>594 22 62 0-06<br>594 22 62 6-06<br>594 22 62 8-06<br>590 | Shop - Exhaust Extraction System<br>Station 63 Generator<br>Station 65 Generator<br>hoff | 25,000.00<br>60,000.00<br>70,000.00<br>155,000.00 | 0.00<br>0.00<br>0.00<br>0.00 | 0.00<br>0.00<br>0.00<br>0.00 | 25,000.00<br>60,000.00<br>70,000.00<br>155,000.00 | 0.0%<br>0.0%<br>0.0% |

## MARYSVILLE FIRE DISTRICT - EXPENSE FUND FINANCIAL SUMMARY OF CASH RECEIPTS AND DISBURSEMENTS

#### Cash on hand at beginning of the month:

| Income for the month:                                              |                  |                                  |
|--------------------------------------------------------------------|------------------|----------------------------------|
| 08/05 - Cash Deposit                                               | \$14,240.00      |                                  |
| 08/09 - Cash Deposit                                               | \$1,009,074.32   |                                  |
| 08/15 - Cash Deposit                                               | \$1,005,074.52   |                                  |
| 08/23 - ACH Debit Transfer                                         | \$275,847.06     |                                  |
| 08/23 - Cash Deposit                                               | \$27,5,847.00    |                                  |
| 08/29 - Direct FEMA EFT Deposit                                    | \$21,000.00      |                                  |
| 08/29 - Cash Deposit                                               | \$20.00          |                                  |
| 08/29 - FD 12 Expense Transfer In                                  | \$270,141.60     |                                  |
| 08/31 - Investment Interest                                        | \$14,172.71      |                                  |
| Total Income for the month:                                        | <u> </u>         | \$1,604,535.69                   |
|                                                                    |                  | <i>+_,</i> , <i></i> , <i></i> , |
| Expenditures for the month:                                        |                  |                                  |
| 08/23 - A/P - Warrants Approved 08/21                              | (\$261,300.57)   |                                  |
| 08/31 - Sno Co Investment Fees                                     | (\$301.88)       |                                  |
| 08/31 - Payroll - Approved 08/21                                   | (\$1,341,996.10) |                                  |
| Total Expenditures for the month:                                  |                  | (\$1,603,598.55)                 |
|                                                                    | -                |                                  |
| Cash on hand as of 08/31/2019                                      | =                | \$9,473,918.75                   |
|                                                                    |                  |                                  |
| MARYSVILLE FIRE DISTRICT - RESERVE FUND                            |                  |                                  |
| FINANCIAL SUMMARY OF CASH RECEIPTS AND DISBURSEN                   | VIEINTS          |                                  |
| Cash on hand at beginning of the month:                            |                  | \$4,213,594.24                   |
|                                                                    |                  |                                  |
| Income for the month:                                              |                  |                                  |
| 08/05 - Cash Deposit                                               | \$310,710.77     |                                  |
| 08/23 - ACH Debit Transfer                                         | \$307,181.20     |                                  |
| 08/23 - Cash Deposit                                               | \$975.09         |                                  |
| 08/31 - Investment Interest                                        | \$7,347.09       |                                  |
| Total Income for the month:                                        |                  | \$626,214.15                     |
|                                                                    |                  |                                  |
| Expenditures for the month:                                        |                  |                                  |
| 08/22 - Transfer Out / Apparatus Fund                              | (\$93,505.00)    |                                  |
| 08/23 - A/P - Warrants Approved 08/21                              | (\$30,000.00)    |                                  |
| 08/31 - Sno Co Investment Fees                                     |                  |                                  |
| Total Free and the second families and so the                      | (\$85.12)        | (6433 500 40)                    |
| Total Expenditures for the month:                                  | (\$85.12)        | (\$123,590.12)                   |
|                                                                    | (\$85.12)        |                                  |
| Total Expenditures for the month:<br>Cash on hand as of 08/31/2019 | (\$85.12)        | (\$123,590.12)<br>\$4,716,218.27 |

## MARYSVILLE FIRE DISTRICT - APPARATUS REPLACEMENT FUND

FINANCIAL SUMMARY OF CASH RECEIPTS AND DISBURSEMENTS

\$9,472,981.61

| Income for the month:                      |                 |               |
|--------------------------------------------|-----------------|---------------|
| 08/22 - Transfer In - Reserve/Capital Fund | \$93,505.00     |               |
| 08/31 - Investment Interest                | \$57.15         |               |
| Total Income for the month:                |                 | \$93,562.15   |
| Expenditures for the month:                |                 |               |
| 08/23 - A/P - Warrants Approved 08/21      | (\$93,514.56)   |               |
| 08/31 - Sno Co Investment Fees             | (\$2.43)        |               |
| Total Expenditures for the month:          |                 | (\$93,516.99) |
| Cash on hand as of 08/31/2019              | =               | \$25,096.48   |
| GRAND TOTAL CASH ON HAND - Aug 1, 2019     | \$13,711,627.17 |               |
| GRAND TOTAL CASH ON HAND - Aug 31, 2019    | \$14,215,233.50 |               |
| DIFFERENCE                                 | \$503,606.33    |               |

Statement C-4

584

Purchase of Investments

630,767.39

720,281.33

1,270,314.29

987,588.53

1,281,464.96

1,243,028.27

1,119,536.88

1,028,980.76

YEAR-TO-DATE - 2019

| BARS<br>CODE       |                                    | January       | February     | March        | April        | May          | June         | July         | August       | September | October | November | December | YTD           |
|--------------------|------------------------------------|---------------|--------------|--------------|--------------|--------------|--------------|--------------|--------------|-----------|---------|----------|----------|---------------|
| Beginning Cash ar  | nd Investments                     |               |              |              |              |              |              |              |              |           |         |          |          |               |
| 30810              | Reserved                           | -             | -            | -            | -            | -            | -            | -            | -            | -         | -       | -        | -        | -             |
| 30880              | Unreserved                         | 10,237,323.41 | 9,877,672.57 | 9,836,662.70 | 9,762,786.38 | 9,683,909.65 | 9,803,801.58 | 9,598,513.79 | 9,472,981.61 |           |         |          |          | 10,237,323.41 |
| 388/588            | Prior Period Adjustments, net      | -             | -            | -            | -            | -            | -            | -            | -            | -         | -       | -        | -        | -             |
| Revenues           |                                    |               |              |              |              |              |              |              |              |           |         |          |          |               |
| 310                | Taxes                              | -             | -            | -            | -            | -            | -            | -            | -            |           |         |          |          | -             |
| 320                | Licenses and Permits               | -             | -            | -            | -            | -            | -            | -            | -            |           |         |          |          | -             |
| 330                | Intergovernmental Revenues         | 1,263.44      | -            | 2,489.74     | 751.37       | 1,880.82     | 959.71       | 3,389.09     | 21,000.00    |           |         |          |          | 31,734.17     |
| 340                | Charges for Goods and Services     | 1,416,801.95  | 1,572,011.38 | 1,427,752.25 | 1,525,071.44 | 1,764,963.12 | 1,497,176.20 | 1,523,838.83 | 1,568,397.88 |           |         |          |          | 12,296,013.05 |
| 350                | Fines and Forfeits                 | -             | -            | -            | -            | -            | -            | -            | -            |           |         |          |          | -             |
| 360                | Miscellaneous Revenues             | 25,504.36     | 13,232.98    | 18,682.09    | 28,072.18    | 32,798.58    | 11,453.64    | 21,471.29    | 15,132.71    |           |         |          |          | 166,347.83    |
| Total Revenues:    |                                    | 1,443,569.75  | 1,585,244.36 | 1,448,924.08 | 1,553,894.99 | 1,799,642.52 | 1,509,589.55 | 1,548,699.21 | 1,604,530.59 | -         | -       | -        | -        | 12,494,095.05 |
| Expenditures       |                                    |               |              |              |              |              |              |              |              |           |         |          |          |               |
| 520                | Public Safety                      | 1,803,336.89  | 1,626,368.04 | 1,528,136.11 | 1,614,043.41 | 1,668,897.20 | 1,679,886.15 | 1,700,577.32 | 1,589,095.94 |           |         |          |          | 13,210,341.06 |
| Total Expenditure  | es:                                | 1,803,336.89  | 1,626,368.04 | 1,528,136.11 | 1,614,043.41 | 1,668,897.20 | 1,679,886.15 | 1,700,577.32 | 1,589,095.94 | -         | -       | -        | -        | 13,210,341.06 |
| Excess (Deficience | cy) Revenues Over Expenditures:    | (359,767.14)  | (41,123.68)  | (79,212.03)  | (60,148.42)  | 130,745.32   | (170,296.60) | (151,878.11) | 15,434.65    | -         | -       | -        | -        | (716,246.01)  |
| Other Increases ir | n Fund Resources                   |               |              |              |              |              |              |              |              |           |         |          |          |               |
| 391-393, 596       | Debt proceeds                      | -             | -            | -            | -            | -            | -            | -            | -            |           |         |          |          | -             |
| 397                | Transfers-In                       | -             | -            | -            | -            | -            | -            | -            | -            |           |         |          |          | -             |
| 385                | Special or Extraordinary Items     | -             | -            | -            | -            | -            | -            | -            | -            |           |         |          |          | -             |
| 386 / 389          | Custodial Activities               | 782.92        | 809.62       | 833.07       | 1,800.92     | 4,257.59     | 1,906.83     | 50.85        | 1,907.62     |           |         |          |          | 12,349.42     |
| 381, 395, 398      | Other Resources                    | -             | -            | 5,219.83     | -            | 1,991.08     | -            | 67,153.60    | (1,991.08)   |           |         |          |          | 72,373.43     |
| Total Other Incre  | eases in Fund Resources:           | 782.92        | 809.62       | 6,052.90     | 1,800.92     | 6,248.67     | 1,906.83     | 67,204.45    | (83.46)      | -         | -       | -        | -        | 84,722.85     |
| Other Decreases i  | in Fund Resources                  |               |              |              |              |              |              |              |              |           |         |          |          |               |
| 594-595            | Capital Expenditures               | -             | -            | -            | 18,500.73    | 15,631.68    | 35,102.42    | 40,461.21    | 12,508.13    |           |         |          |          | 122,204.17    |
| 591-593, 599       | Debt Service                       | -             | -            | -            | -            | -            | -            | -            | -            |           |         |          |          | -             |
| 597                | Transfers-Out                      | -             | -            | -            | -            | -            | -            | -            | -            |           |         |          |          | -             |
| 585                | Special or Extraordinary Items     | -             | -            | -            | -            | -            | -            | -            | -            |           |         |          |          | -             |
| 586 / 589          | Custodial Activities               | 666.62        | 695.81       | 717.19       | 2,028.50     | 1,470.38     | 1,795.60     | 397.31       | 1,905.92     |           |         |          |          | 9,677.33      |
| Total Other Decr   | eases in Fund Resources:           | 666.62        | 695.81       | 717.19       | 20,529.23    | 17,102.06    | 36,898.02    | 40,858.52    | 14,414.05    | -         | -       | -        | -        | 131,881.50    |
| Increase (Decrea   | ase) in Cash and Investments       | (359,650.84)  | (41,009.87)  | (73,876.32)  | (78,876.73)  | 119,891.93   | (205,287.79) | (125,532.18) | 937.14       | -         | -       | -        | -        | (763,404.66)  |
| Ending Cash and I  | Investments                        |               |              |              |              |              |              |              |              |           |         |          |          |               |
| 50810              | Reserved                           | -             | -            | -            | -            | -            | -            | -            | -            | -         | -       | -        | -        | -             |
| 50880              | Unreserved                         | 9,877,672.57  | 9,836,662.70 | 9,762,786.38 | 9,683,909.65 | 9,803,801.58 | 9,598,513.79 | 9,472,981.61 | 9,473,918.75 | -         | -       | -        | -        | 9,473,918.75  |
|                    |                                    |               |              |              |              |              |              |              |              |           |         |          |          |               |
| 384                | Proceeds From Sales of Investments | 1,208,799.00  | 755,018.00   | 1,345,436.00 | 1,104,859.00 | 1,131,399.00 | 1,462,578.00 | 1,224,513.00 | 1,044,287.00 |           |         |          |          | 9,276,889.00  |

8,281,962.41

#### Statement C-4

YEAR-TO-DATE - 2019

| BARS<br>CODE     |                                    | January   | February  | March      | April       | May       | June      | July      | August    | September | October | November | December | YTD         |
|------------------|------------------------------------|-----------|-----------|------------|-------------|-----------|-----------|-----------|-----------|-----------|---------|----------|----------|-------------|
| Beginning Cash a | and Investments                    |           |           |            |             |           |           |           |           |           |         |          |          |             |
| 30810            | Reserved                           | -         | -         | -          | -           | -         | -         | -         | -         | -         | -       | -        | -        | -           |
| 30880            | Unreserved                         | 45,216.87 | 44,521.63 | 44,614.11  | 43,262.26   | 25,182.69 | 25,078.94 | 25,056.74 | 25,051.32 |           |         |          |          | 45,216.87   |
| 388/588          | Prior Period Adjustments, net      | -         | -         | -          | -           | -         | -         | -         | -         | -         | -       | -        | -        | -           |
| Revenues         |                                    |           |           |            |             |           |           |           |           |           |         |          |          |             |
| 310              | Taxes                              | -         | -         | -          | -           | -         | -         | -         | -         |           |         |          |          | -           |
| 320              | Licenses and Permits               | -         | -         | -          | -           | -         | -         | -         | -         |           |         |          |          | -           |
| 330              | Intergovernmental Revenues         | -         | -         | -          | -           | -         | -         | -         | -         |           |         |          |          | -           |
| 340              | Charges for Goods and Services     | -         | -         | -          | -           | -         | -         | -         | -         |           |         |          |          | -           |
| 350              | Fines and Forfeits                 | -         | -         | -          | -           | -         | -         | -         | -         |           |         |          |          | -           |
| 360              | Miscellaneous Revenues             | 155.24    | 96.06     | 103.11     | 114.35      | 80.63     | 58.80     | 66.29     | 57.15     |           |         |          |          | 731.63      |
| Total Revenues   | :                                  | 155.24    | 96.06     | 103.11     | 114.35      | 80.63     | 58.80     | 66.29     | 57.15     | -         | -       | -        | -        | 731.63      |
| Expenditures     |                                    |           |           |            |             |           |           |           |           |           |         |          |          |             |
| 520              | Public Safety                      | 4.02      | 3.58      | 3.32       | 3.56        | 2.66      | 2.58      | 2.64      | 2.43      |           |         |          |          | 24.79       |
| Total Expenditu  | ires:                              | 4.02      | 3.58      | 3.32       | 3.56        | 2.66      | 2.58      | 2.64      | 2.43      | -         | -       | -        | -        | 24.79       |
| Excess (Deficier | ncy) Revenues Over Expenditures:   | 151.22    | 92.48     | 99.79      | 110.79      | 77.97     | 56.22     | 63.65     | 54.72     | -         | -       | -        | -        | 706.84      |
| Other Increases  | in Fund Resources                  |           |           |            |             |           |           |           |           |           |         |          |          |             |
| 391-393, 596     | Debt proceeds                      | -         | -         | -          | -           | -         | -         | -         | -         |           |         |          |          | -           |
| 397              | Transfers-In                       | -         | -         | 765,251.00 | 57,175.00   | 22,266.00 | 5,896.00  | 2,304.00  | 93,505.00 |           |         |          |          | 946,397.00  |
| 385              | Special or Extraordinary Items     | -         | -         | -          | -           | -         | -         | -         | -         |           |         |          |          | -           |
| 386 / 389        | Custodial Activities               | -         | -         | -          | -           | -         | -         | -         | -         |           |         |          |          | -           |
| 381, 395, 398    | Other Resources                    | -         | -         | -          | -           | -         | -         | -         | -         |           |         |          |          | -           |
| Total Other Incr | reases in Fund Resources:          | -         | -         | 765,251.00 | 57,175.00   | 22,266.00 | 5,896.00  | 2,304.00  | 93,505.00 | -         | -       | -        | -        | 946,397.00  |
| Other Decreases  | s in Fund Resources                |           |           |            |             |           |           |           |           |           |         |          |          |             |
| 594-595          | Capital Expenditures               | 846.46    | -         | 766,702.64 | 75,365.36   | 22,447.72 | 5,974.42  | 2,373.07  | 93,514.56 |           |         |          |          | 967,224.23  |
| 591-593, 599     | Debt Service                       | -         | -         | -          | -           | -         | -         | -         | -         |           |         |          |          | -           |
| 597              | Transfers-Out                      | -         | -         | -          | -           | -         | -         | -         | -         |           |         |          |          | -           |
| 585              | Special or Extraordinary Items     | -         | -         | -          | -           | -         | -         | -         | -         |           |         |          |          | -           |
| 586 / 589        | Custodial Activities               | -         | -         | -          | -           | -         | -         | -         | -         |           |         |          |          | -           |
| Total Other Dec  | creases in Fund Resources:         | 846.46    | -         | 766,702.64 | 75,365.36   | 22,447.72 | 5,974.42  | 2,373.07  | 93,514.56 | -         | -       | -        | -        | 967,224.23  |
| Increase (Decre  | ease) in Cash and Investments      | (695.24)  | 92.48     | (1,351.85) | (18,079.57) | (103.75)  | (22.20)   | (5.42)    | 45.16     | -         | -       | -        | -        | (20,120.39) |
| Ending Cash and  | Investments                        |           |           |            |             |           |           |           |           |           |         |          |          |             |
| 50810            | Reserved                           | -         | -         | -          | -           | -         | -         | -         | -         | -         | -       | -        | -        | -           |
| 50880            | Unreserved                         | 44,521.63 | 44,614.11 | 43,262.26  | 25,182.69   | 25,078.94 | 25,056.74 | 25,051.32 | 25,096.48 | -         | -       | -        | -        | 25,096.48   |
| 384              | Proceeds From Sales of Investments | 2,069.00  | -         | 19,613.69  | 18,262.25   | 182.60    | 78.00     | 69.53     | -         |           |         |          |          | 40,275.07   |
| 584              | Purchase of Investments            | 152.04    | 92.24     | 62.25      | 18,311.60   | 149.51    | 49.02     | 70.08     | 46.22     |           |         |          |          | 18,932.96   |

Statement C-4

YEAR-TO-DATE - 2019

| BBNSB     Piner Prod Adjustment, net     Incl     Incl <th>BARS<br/>CODE</th> <th></th> <th>January</th> <th>February</th> <th>March</th> <th>April</th> <th>Мау</th> <th>June</th> <th>July</th> <th>August</th> <th>September</th> <th>October</th> <th>November</th> <th>December</th> <th>YTD</th>                                                                                                                                                                                                                                                                                                                                                                                                                                                                                                                                                                                                                                                                                                                                                                     | BARS<br>CODE      |                                 | January      | February     | March        | April        | Мау          | June         | July         | August       | September | October  | November | December | YTD          |
|----------------------------------------------------------------------------------------------------------------------------------------------------------------------------------------------------------------------------------------------------------------------------------------------------------------------------------------------------------------------------------------------------------------------------------------------------------------------------------------------------------------------------------------------------------------------------------------------------------------------------------------------------------------------------------------------------------------------------------------------------------------------------------------------------------------------------------------------------------------------------------------------------------------------------------------------------------------------------------------------------------------------------------------------------------------------------------------------------------------------------------------------------------------------------------------------------------------------------------------------------------------------------------------------------------------------------------------------------------------------------------------------------------------------------------------------------------------------------------------------------------------------------------------------------------------------------------------------------------------------------------------------------------------------------------------------------------------------------------------------------------------------------------------------------------------------------------------------------------------------------------------------------------------------------------------------------------------------------------------------------------------------------------------------------------------------------------------|-------------------|---------------------------------|--------------|--------------|--------------|--------------|--------------|--------------|--------------|--------------|-----------|----------|----------|----------|--------------|
| 1980     1980     2.13.1010     2.33.8.18     2.33.8.18     2.93.8.28     1.08.4.25     1.08.4.25     2.13.7.25     2.13.8.28     1.00     1.00     1.00     1.00     1.00     1.00     1.00     1.00     1.00     1.00     1.00     1.00     1.00     1.00     1.00     1.00     1.00     1.00     1.00     1.00     1.00     1.00     1.00     1.00     1.00     1.00     1.00     1.00     1.00     1.00     1.00     1.00     1.00     1.00     1.00     1.00     1.00     1.00     1.00     1.00     1.00     1.00     1.00     1.00     1.00     1.00     1.00     1.00     1.00     1.00     1.00     1.00     1.00     1.00     1.00     1.00     1.00     1.00     1.00     1.00     1.00     1.00     1.00     1.00     1.00     1.00     1.00     1.00     1.00     1.00     1.00     1.00     1.00     1.00     1.00     1.00     1.00     1.00     1.00     1.00     1.00     1.00     1.00     1.00     1.00     1.00     1.00     1.00     1.00     1.00     1.00     1.00     1.00     1.00     1.00     1.00     1.00     1.00     1.00     1.00     1.00 <th>Beginning Cash a</th> <th>ind Investments</th> <th></th>                                                                                                                                                                                                                                                                                                                                                                                                                                                                                                                                                                                                                                                                                                                                                                                                                        | Beginning Cash a  | ind Investments                 |              |              |              |              |              |              |              |              |           |          |          |          |              |
| BBNSB     Piner Prod Adjustment, net     Incl     Incl <td>30810</td> <td>Reserved</td> <td>-</td>                                                                                                                                                                                                                                                                                                                                                                                                                                                                                                                                                                                                                                                                                                                                                                                                                                     | 30810             | Reserved                        | -            | -            | -            | -            | -            | -            | -            | -            | -         | -        | -        | -        | -            |
| henesee         image         <                                                                                                                                                                                                                                                                                                                                                                                                                                                                                                                                                                                                                                                                                                                                                                                                    | 30880             | Unreserved                      | 2,119,100.13 | 2,231,841.84 | 2,530,638.14 | 1,918,574.33 | 2,084,626.85 | 1,664,565.73 | 1,877,785.45 | 4,213,594.24 |           |          |          |          | 2,119,100.13 |
| Interpretation         Interpr                                                                                                                                                                                                                                                                                                                                                                                                                                                                                                                                                                       | 388/588           | Prior Period Adjustments, net   | -            | -            | -            | -            | -            | -            | -            | -            | -         | -        | -        | -        | -            |
| 20.     Lexis and Permits     (i)                                                                                                                                                                                                                                                                                                                                                                                                                                                                                                                                                                                                                                                                                                                                                                                                                                                                                                                                                                                                                                                                                      | Revenues          |                                 |              |              |              |              |              |              |              |              |           |          |          |          |              |
| 310     Integovernmetal Revenues     105,781.0     24,132.0     146,333.9     217,35.74     481,888.0     215,142.0     557,248.0     (m.)                                                                                                                                                                                                                                                                                                                                                                                                                                                                                                                                                                                                                                                                                                                                                                                                                                                                                                                                                                                                         | 310               | Taxes                           | -            | -            | -            | -            | -            | -            | -            | -            |           |          |          |          | -            |
| And     Anges for Goods and Services     2,444.80     1,554.70     2,932.72     1,746.00     2,618.78     2,087.00     61,618.06     ()     ()     ()     ()     ()     ()     ()     ()     ()     ()     ()     ()     ()     ()     ()     ()     ()     ()     ()     ()     ()     ()     ()     ()     ()     ()     ()     ()     ()     ()     ()     ()     ()     ()     ()     ()     ()     ()     ()     ()     ()     ()     ()     ()     ()     ()     ()     ()     ()     ()     ()     ()     ()     ()     ()     ()     ()     ()     ()     ()     ()     ()     ()     ()     ()     ()     ()     ()     ()     ()     ()     ()     ()     ()     ()     ()     ()     ()     ()     ()     ()     ()     ()     ()     ()     ()     ()     ()     ()     ()     ()     ()     ()     ()     ()     ()     ()     ()     ()     ()     ()     ()     ()     ()     ()     ()     ()     ()     ()     ()     ()     ()     ()     ()                                                                                                                                                                                                                                                                                                                                                                                                                                                                                                                                                                                                                                                                                                                                                                                                                                                                                                                                                                                                                                                                                                                         | 320               | Licenses and Permits            | -            | -            | -            | -            | -            | -            | -            | -            |           |          |          |          | -            |
| 330     Inex and Foreits     Model     Macel     Macel<                                                                                                                                                                                                                                                                                                                                                                                                                                                                                                                                                                                                                                                                                                                                                                                                                                                                                                                                                                    | 330               | Intergovernmental Revenues      | 105,798.16   | 294,132.93   | 146,633.29   | 217,358.74   | 481,986.80   | 215,142.56   | 1,737,267.46 | 557,249.00   |           |          |          |          | 3,755,568.94 |
| Add     Miscellaneous Revenues     4,53.3     3,189.5     4,046.3     4,194.3     3,82.27     (1,97).1     3,830.93     (7,37,09)     (1,17,00)     (1,17,00)     (1,17,00)     (1,17,00)     (1,17,00)     (1,17,00)     (1,17,00)     (1,17,00)     (1,17,00)     (1,17,00)     (1,17,00)     (1,17,00)     (1,17,00)     (1,17,00)     (1,17,00)     (1,17,00)     (1,17,00)     (1,17,00)     (1,17,00)     (1,17,00)     (1,17,00)     (1,17,00)     (1,17,00)     (1,17,00)     (1,17,00)     (1,17,00)     (1,17,00)     (1,17,00)     (1,17,00)     (1,17,00)     (1,17,00)     (1,17,00)     (1,17,00)     (1,17,00)     (1,17,00)     (1,17,00)     (1,17,00)     (1,17,00)     (1,17,00)     (1,17,00)     (1,17,00)     (1,17,00)     (1,17,00)     (1,17,00)     (1,17,00)     (1,17,00)     (1,17,00)     (1,17,00)     (1,17,00)     (1,17,00)     (1,17,00)     (1,17,00)     (1,17,00)     (1,17,00)     (1,17,00)     (1,17,00)     (1,17,00)     (1,17,00)     (1,17,00)     (1,17,00)     (1,17,00)     (1,17,00)     (1,17,00)     (1,17,00)     (1,17,00)     (1,17,00)     (1,17,00)     (1,17,00)     (1,17,00)     (1,17,00)     (1,17,00)     (1,17,00)     (1,17,00)     (1,17,00)     (1,17,00)     (1,17,00)     (1,17,00)     (1,17,00)     (1,17,00)<                                                                                                                                                                                                                                                                                                                                                                                                                                                                                                                                                                                                                                                                                                                                                                                                   | 340               | Charges for Goods and Services  | 2,474.80     | 1,574.70     | 2,592.72     | 1,746.00     | 2,619.45     | 2,087.01     | 596,970.00   | 61,618.06    |           |          |          |          | 671,682.74   |
| Intervent         Intervent <t< td=""><td>350</td><td>Fines and Forfeits</td><td>-</td><td>-</td><td>-</td><td>-</td><td>-</td><td>-</td><td>-</td><td>-</td><td></td><td></td><td></td><td></td><td>-</td></t<>                                                                                                                                                                                                                                                                                                                                                                                                                                                                                                     | 350               | Fines and Forfeits              | -            | -            | -            | -            | -            | -            | -            | -            |           |          |          |          | -            |
| Expenditure         India                                                                                                                                                                                                                                                                                                                                                                                                                                                                                                                                                                                                                                                                                                                                                                                                          | 360               | Miscellaneous Revenues          | 4,553.39     | 3,169.96     | 4,046.30     | 4,194.31     | 3,823.27     | 1,970.14     | 3,960.45     | 7,347.09     |           |          |          |          | 33,064.91    |
| 520     µbitic step     846.4     846.4     846.4     846.4     846.3     846.4     846.4     846.4     846.4     846.4     846.4     846.4     846.4     846.4     846.4     846.4     846.4     846.4     846.4     846.4     846.4     846.4     846.4     846.4     846.4     846.4     846.4     846.4     846.4     846.4     846.4     846.4     846.4     846.4     846.4     846.4     846.4     846.4     846.4     846.4     846.4     846.4     846.4     846.4     846.4     846.4     846.4     846.4     846.4     846.4     846.4     846.4     846.4     846.4     846.4     846.4     846.4     846.4     846.4     846.4     846.4     846.4     846.4     846.4     846.4     846.4     846.4     846.4     846.4     846.4     846.4     846.4     846.4     846.4     846.4     846.4     846.4     846.4     846.4     846.4     846.4     846.4     846.4     846.4     846.4     846.4     846.4     846.4     846.4     846.4     846.4     846.4     846.4     846.4     846.4     846.4     846.4     846.4     846.4     846.4     846.4     846.4     846.4     846.4     846.4                                                                                                                                                                                                                                                                                                                                                                                                                                                                                                                                                                                                                                                                                                                                                                                                                                                                                                                                                                          | Total Revenues:   | •<br>•                          | 112,826.35   | 298,877.59   | 153,272.31   | 223,299.05   | 488,429.52   | 219,199.71   | 2,338,197.91 | 626,214.15   | -         | -        | -        | -        | 4,460,316.59 |
| Index performance       98.44       98.52       97.53       88.62.24.6       88.99       88.51       90.05.12       90.05.12       90.05.12       90.05.12       90.05.12       90.05.12       90.05.12       90.05.12       90.05.12       90.05.12       90.05.12       90.05.12       90.05.12       90.05.12       90.05.12       90.05.12       90.05.12       90.05.12       90.05.12       90.05.12       90.05.12       90.05.12       90.05.12       90.05.12       90.05.12       90.05.12       90.05.12       90.05.12       90.05.12       90.05.12       90.05.12       90.05.12       90.05.12       90.05.12       90.05.12       90.05.12       90.05.12       90.05.12       90.05.12       90.05.12       90.05.12       90.05.12       90.05.12       90.05.12       90.05.12       90.05.12       90.05.12       90.05.12       90.05.12       90.05.12       90.05.12       90.05.12       90.05.12       90.05.12       90.05.12       90.05.12       90.05.12       90.05.12       90.05.12       90.05.12       90.05.12       90.05.12       90.05.12       90.05.12       90.05.12       90.05.12       90.05.12       90.05.12       90.05.12       90.05.12       90.05.12       90.05.12       90.05.12       90.05.12       90.05.12       90.05.12       90.05.12       90                                                                                                                                                                                                                                                                                                                                                                                                                                                                                                                                                                                                                                                                                                                                                                             | Expenditures      |                                 |              |              |              |              |              |              |              |              |           |          |          |          |              |
| Exess Deficiency         112,741         298,763         153,871         223,272         (397,951)         21,915.70         23,812.70         596,120         596,120         1         1         1         5,93,53           Dthe frameser         Kessures                                                                                                                                                                                                                                                                                                                                                                                                                                                                                                                                                                                                                                                                                                                            | 520               | Public Safety                   | 84.64        | 81.29        | 85.12        | 71.53        | 886,224.64   | 83.99        | 85.12        | 30,085.12    |           |          |          |          | 916,801.45   |
| Other IncreaseIncreaseIncreaseIncreaseIncreaseIncreaseIncreaseIncreaseIncreaseIncreaseIncreaseIncreaseIncreaseIncreaseIncreaseIncreaseIncreaseIncreaseIncreaseIncreaseIncreaseIncreaseIncreaseIncreaseIncreaseIncreaseIncreaseIncreaseIncreaseIncreaseIncreaseIncreaseIncreaseIncreaseIncreaseIncreaseIncreaseIncreaseIncreaseIncreaseIncreaseIncreaseIncreaseIncreaseIncreaseIncreaseIncreaseIncreaseIncreaseIncreaseIncreaseIncreaseIncreaseIncreaseIncreaseIncreaseIncreaseIncreaseIncreaseIncreaseIncreaseIncreaseIncreaseIncreaseIncreaseIncreaseIncreaseIncreaseIncreaseIncreaseIncreaseIncreaseIncreaseIncreaseIncreaseIncreaseIncreaseIncreaseIncreaseIncreaseIncreaseIncreaseIncreaseIncreaseIncreaseIncreaseIncreaseIncreaseIncreaseIncreaseIncreaseIncreaseIncreaseIncreaseIncreaseIncreaseIncreaseIncreaseIncreaseIncreaseIncreaseIncreaseIncreaseIncreaseIncreaseIncreaseIncreaseIncreaseIncreaseIncreaseIncreaseIncreaseIncreaseIncreaseIncreaseIncreaseIncreaseIncreaseIncreaseI                                                                                                                                                                                                                                                                                                                                                                                                                                                                                                                                                                                                                                                                                                                                                                                                                                                                                                                                                                                                                                                                                        | Total Expenditur  | res:                            | 84.64        | 81.29        | 85.12        | 71.53        | 886,224.64   | 83.99        | 85.12        | 30,085.12    | -         | -        | -        | -        | 916,801.45   |
| 9hit proceds       9hit proceds <th< td=""><td>Excess (Deficien</td><td>cy) Revenues Over Expenditures:</td><td>112,741.71</td><td>298,796.30</td><td>153,187.19</td><td>223,227.52</td><td>(397,795.12)</td><td>219,115.72</td><td>2,338,112.79</td><td>596,129.03</td><td>-</td><td>-</td><td>-</td><td>-</td><td>3,543,515.14</td></th<>                                                                                                                                                                                                                                                                                                                                                                             | Excess (Deficien  | cy) Revenues Over Expenditures: | 112,741.71   | 298,796.30   | 153,187.19   | 223,227.52   | (397,795.12) | 219,115.72   | 2,338,112.79 | 596,129.03   | -         | -        | -        | -        | 3,543,515.14 |
| 97       randers-in       Control       Contro       Contro       Control                                                                                                                                                                                                                                                                                                                                                                                                                                                                                                                                                                                                                                                                                                                                                                                                                  | Other Increases i | in Fund Resources               |              |              |              |              |              |              |              |              |           |          |          |          |              |
| 385       §pecial or Extraordinary Items       1       1       1       1       1       1       1       1       1       1       1       1       1       1       1       1       1       1       1       1       1       1       1       1       1       1       1       1       1       1       1       1       1       1       1       1       1       1       1       1       1       1       1       1       1       1       1       1       1       1       1       1       1       1       1       1       1       1       1       1       1       1       1       1       1       1       1       1       1       1       1       1       1       1       1       1       1       1       1       1       1       1       1       1       1       1       1       1       1       1       1       1       1       1       1       1       1       1       1       1       1       1       1       1       1       1       1       1       1       1       1       1       1       1       1                                                                                                                                                                                                                                                                                                                                                                                                                                                                                                                                                                                                                                                                                                                                                                                                                                                                                                                                                                                                                                                                                       | 391-393, 596      | Debt proceeds                   | -            | -            | -            | -            | -            | -            | -            | -            |           |          |          |          | -            |
| 386 / 389       LuddalAtivities       Image: Second          | 397               | Transfers-In                    | -            | -            | -            | -            | -            | -            | -            | -            |           |          |          |          | -            |
| 31.39.39<br>31.39.39.39Other BesourcesGeneGeneGeneGeneGeneGeneGeneGeneGeneGeneGeneGeneGeneGeneGeneGeneGeneGeneGeneGeneGeneGeneGeneGeneGeneGeneGeneGeneGeneGeneGeneGeneGeneGeneGeneGeneGeneGeneGeneGeneGeneGeneGeneGeneGeneGeneGeneGeneGeneGeneGeneGeneGeneGeneGeneGeneGeneGeneGeneGeneGeneGeneGeneGeneGeneGeneGeneGeneGeneGeneGeneGeneGeneGeneGeneGeneGeneGeneGeneGeneGeneGeneGeneGeneGeneGeneGeneGeneGeneGeneGeneGeneGeneGeneGeneGeneGeneGeneGeneGeneGeneGeneGeneGeneGeneGeneGeneGeneGeneGeneGeneGeneGeneGeneGeneGeneGeneGeneGeneGeneGeneGeneGeneGeneGeneGeneGeneGeneGeneGeneGeneGeneGeneGeneGeneGeneGeneGeneGeneGeneGeneGeneGeneGeneGeneGeneGeneGeneGeneGeneGeneGene<                                                                                                                                                                                                                                                                                                                                                                                                                                                                                                                                                                                                                                                                                                                                                                                                                                                                                                                                                                                                                                                                                                                                                                                                                                                                                                                                                                                                                | 385               | Special or Extraordinary Items  | -            | -            | -            | -            | -            | -            | -            | -            |           |          |          |          | -            |
| Total Other levelsImage: sevelsImage: sevelsI                                                                                                                                                                                                                                                                                                                                                                                                                                                                                                                                                                                                                                                                                                                                                                                                                                     | 386 / 389         | Custodial Activities            | -            | -            | -            | -            | -            | -            | -            | -            |           |          |          |          | -            |
| Other DecreasesIndexIndexIndexIndexIndexIndexIndexIndexIndexIndexIndexIndexIndexIndexIndexIndexIndexIndexIndexIndexIndexIndexIndexIndexIndexIndexIndexIndexIndexIndexIndexIndexIndexIndexIndexIndexIndexIndexIndexIndexIndexIndexIndexIndexIndexIndexIndexIndexIndexIndexIndexIndexIndexIndexIndexIndexIndexIndexIndexIndexIndexIndexIndexIndexIndexIndexIndexIndexIndexIndexIndexIndexIndexIndexIndexIndexIndexIndexIndexIndexIndexIndexIndexIndexIndexIndexIndexIndexIndexIndexIndexIndexIndexIndexIndexIndexIndexIndexIndexIndexIndexIndexIndexIndexIndexIndexIndexIndexIndexIndexIndexIndexIndexIndexIndexIndexIndexIndexIndexIndexIndexIndexIndexIndexIndexIndexIndex<IndexIndexIndexIndexIndexIndexIndexIndexIndexIndexIndexIndexIndexIndexIndexIndexInd                                                                                                                                                                                                                                                                                                                                                                                                                                                                                                                                                                                                                                                                                                                                                                                                                                                                                                                                                                                                                                                                                                                                                                                                                                                                                                                         | 381, 395, 398     | Other Resources                 | -            | -            | -            | -            | -            | -            | -            | -            |           |          |          |          | -            |
| 94-95 $2$ pick argenitures $1$ cm <th< td=""><td>Total Other Incr</td><td>eases in Fund Resources:</td><td>-</td><td>-</td><td>-</td><td>-</td><td>-</td><td>-</td><td>-</td><td>-</td><td>-</td><td>-</td><td>-</td><td>-</td><td>-</td></th<>                                                                                                                                                                                                                                                                                                                                                                                                                                                                                                                                                                                                                                                                                                                                                                                                                                                                                                                                                                                                                                                                                                                                                                                                | Total Other Incr  | eases in Fund Resources:        | -            | -            | -            | -            | -            | -            | -            | -            | -         | -        | -        | -        | -            |
| 91-93-93-93 $91-94-94-94$ $91-94-94-94-94$ $91-94-94-94-94-94$ $91-94-94-94-94-94-94-94$ $591-93-94$ $71-94-94-94-94-94-94-94-94-94-94-94-94-94-$                                                                                                                                                                                                                                                                                                                                                                                                                                                                                                                                                                                                                                                                                                                                                                                                                                                                                                                                                                                                                                                                                                                                                                                                                                                                                                                                                                                                                                                                                                                                                                                                                                                                                                                                                                                                                                                                                                                                      | Other Decreases   | in Fund Resources               |              |              |              |              |              |              |              |              |           |          |          |          |              |
| 597 $7nsfer-Out$ $(110)$ $(120)$ $(120)$ $(120)$ $(120)$ $(120)$ $(120)$ $(120)$ $(120)$ $(120)$ $(120)$ $(120)$ $(120)$ $(120)$ $(120)$ $(120)$ $(120)$ $(120)$ $(120)$ $(120)$ $(120)$ $(120)$ $(120)$ $(120)$ $(120)$ $(120)$ $(120)$ $(120)$ $(120)$ $(120)$ $(120)$ $(120)$ $(120)$ $(120)$ $(120)$ $(120)$ $(120)$ $(120)$ $(120)$ $(120)$ $(120)$ $(120)$ $(120)$ $(120)$ $(120)$ $(120)$ $(120)$ $(120)$ $(120)$ $(120)$ $(120)$ $(120)$ $(120)$ $(120)$ $(120)$ $(120)$ $(120)$ $(120)$ $(120)$ $(120)$ $(120)$ $(120)$ $(120)$ $(120)$ $(120)$ $(120)$ $(120)$ $(120)$ $(120)$ $(120)$ $(120)$ $(120)$ $(120)$ $(120)$ $(120)$ $(120)$ $(120)$ $(120)$ $(120)$ $(120)$ $(120)$ $(120)$ $(120)$ $(120)$ $(120)$ $(120)$ <td>594-595</td> <td>Capital Expenditures</td> <td>-</td> <td>-</td> <td>-</td> <td>-</td> <td>-</td> <td>-</td> <td>-</td> <td>-</td> <td></td> <td></td> <td></td> <td></td> <td>-</td>                                                                                                                                                                                                                                                                                                                                                                                                                                                                                                                                                                                                                                                                                                                                                                                                                                                                                                                                                                                                                                                                                                                                                             | 594-595           | Capital Expenditures            | -            | -            | -            | -            | -            | -            | -            | -            |           |          |          |          | -            |
| 587Special or Extraording thems $(1, 0)$ $(1, 0)$ $(1, 0)$ $(1, 0)$ $(1, 0)$ $(1, 0)$ $(1, 0)$ $(1, 0)$ $(1, 0)$ $(1, 0)$ $(1, 0)$ $(1, 0)$ $(1, 0)$ $(1, 0)$ $(1, 0)$ $(1, 0)$ $(1, 0)$ $(1, 0)$ $(1, 0)$ $(1, 0)$ $(1, 0)$ $(1, 0)$ $(1, 0)$ $(1, 0)$ $(1, 0)$ $(1, 0)$ $(1, 0)$ $(1, 0)$ $(1, 0)$ $(1, 0)$ $(1, 0)$ $(1, 0)$ $(1, 0)$ $(1, 0)$ $(1, 0)$ $(1, 0)$ $(1, 0)$ $(1, 0)$ $(1, 0)$ $(1, 0)$ $(1, 0)$ $(1, 0)$ $(1, 0)$ $(1, 0)$ $(1, 0)$ $(1, 0)$ $(1, 0)$ $(1, 0)$ $(1, 0)$ $(1, 0)$ $(1, 0)$ $(1, 0)$ $(1, 0)$ $(1, 0)$ $(1, 0)$ $(1, 0)$ $(1, 0)$ $(1, 0)$ $(1, 0)$ $(1, 0)$ $(1, 0)$ $(1, 0)$ $(1, 0)$ $(1, 0)$ $(1, 0)$ $(1, 0)$ $(1, 0)$ $(1, 0)$ $(1, 0)$ $(1, 0)$ $(1, 0)$ $(1, 0)$ $(1, 0)$ $(1, 0)$ $(1, 0)$ $(1, 0)$ $(1, 0)$ $(1, 0)$ $(1, 0)$ $(1, 0)$ $(1, 0)$ $(1, 0)$ $(1, 0)$ $(1, 0)$ $(1, 0)$ $(1, 0)$ $(1, 0)$ $(1, 0)$ $(1, 0)$ $(1, 0)$ $(1, 0)$ $(1, 0)$ $(1, 0)$ $(1, 0)$ $(1, 0)$ $(1, 0)$ $(1, 0)$ $(1, 0)$ $(1, 0)$ $(1, 0)$ $(1, 0)$ $(1, 0)$ $(1, 0)$ $(1, 0)$ $(1, 0)$ $(1, 0)$ $(1, 0)$ $(1, 0)$ $(1, 0)$ $(1, 0)$ $(1, 0)$ $(1, 0)$ $(1, 0)$ $(1, 0)$ $(1, 0)$ $(1, 0)$ $(1, 0)$                                                                                                                                                                                                                                                                                                                                                                                                                                                                                                                                                                                                                                                                                                                                                                                                                                                                                                                                                           | 591-593, 599      | Debt Service                    | -            | -            | -            | -            | -            | -            | -            | -            |           |          |          |          | -            |
| 586/589 $1000$ $1000$ $1000$ $1000$ $1000$ $1000$ $1000$ $1000$ $1000$ $1000$ $1000$ $1000$ $1000$ $1000$ $1000$ $1000$ $1000$ $1000$ $1000$ $1000$ $1000$ $1000$ $1000$ $1000$ $1000$ $1000$ $1000$ $1000$ $1000$ $1000$ $1000$ $1000$ $1000$ $1000$ $1000$ $1000$ $1000$ $1000$ $1000$ $1000$ $1000$ $1000$ $1000$ $1000$ $1000$ $1000$ $1000$ $1000$ $1000$ $1000$ $1000$ $1000$ $1000$ $1000$ $1000$ $1000$ $1000$ $1000$ $1000$ $1000$ $1000$ $1000$ $1000$ $1000$ $1000$ $1000$ $1000$ $1000$ $1000$ $1000$ $1000$ $1000$ $1000$ $1000$ $1000$ $1000$ $1000$ $1000$ $1000$ $1000$ $1000$ $1000$ $1000$ $1000$ $1000$ $1000$ $1000$ $1000$ $1000$ $1000$ $1000$ $1000$ $1000$ $1000$ $1000$ $1000$ $1000$ $1000$ $1000$ $1000$ $1000$ $1000$ $1000$ $1000$ $1000$ $1000$ $1000$ $1000$ $1000$ $1000$ $1000$ $1000$ $1000$ $1000$ $1000$ $1000$ $1000$ $1000$ $1000$ $1000$ $1000$ $1000$ $1000$ $1000$ $1000$ $1000$ $1000$ $1000$ $1000$ $1000$ $1000$ $1000$ $1000$ $1000$                                                                                                                                                                                                                                                                                                                                                                                                                                                                                                                                                                                                                                                                                                                                                                                                                                                                                                                                                                                                                                                                                                      | 597               | Transfers-Out                   | -            | -            | 765,251.00   | 57,175.00    | 22,266.00    | 5,896.00     | 2,304.00     | 93,505.00    |           |          |          |          | 946,397.00   |
| Total Other Decression Fund Resources:       Mathematical Constraints                                                                                                                                                                                                                                                                                                                                                                                                                                                                  | 585               | Special or Extraordinary Items  | -            | -            | -            | -            | -            | -            | -            | -            |           |          |          |          | -            |
| Increase (Decression)       Increase (Decress                                                                                                                                                                                                                                                                                                                                                                                                                                                                                              | 586 / 589         | Custodial Activities            | -            | -            | -            | -            | -            | -            | -            | -            |           |          |          |          | -            |
| Ending Cash and Investments       Image: Cash and Imad | Total Other Dec   | reases in Fund Resources:       | -            | -            | 765,251.00   | 57,175.00    | 22,266.00    | 5,896.00     | 2,304.00     | 93,505.00    | -         | -        | -        | -        | 946,397.00   |
| 50810         Reserved         A         A         A         A         A         A         A         A         A         A         A         A         A         A         A         A         A         A         A         A         A         A         A         A         A         A         A         A         A         A         A         A         A         A         A         A         A         A         A         A         A         A         A         A         A         A         A         A         A         A         A         A         A         A         A         A         A         A         A         A         A         A         A         A         A         A         A         A         A         A         A         A         A         A         A         A         A         A         A         A         A         A         A         A         A         A         A         A         A         A         A         A         A         A         A         A         A         A         A         A         A         A         A         A <t< td=""><td>Increase (Decrea</td><td>ase) in Cash and Investments</td><td>112,741.71</td><td>298,796.30</td><td>(612,063.81)</td><td>166,052.52</td><td>(420,061.12)</td><td>213,219.72</td><td>2,335,808.79</td><td>502,624.03</td><td>-</td><td>-</td><td>-</td><td>-</td><td>2,597,118.14</td></t<>                                                                                                                                                                                                                                                                                                                                                                                                                                                                                                                                                                                                                                                                        | Increase (Decrea  | ase) in Cash and Investments    | 112,741.71   | 298,796.30   | (612,063.81) | 166,052.52   | (420,061.12) | 213,219.72   | 2,335,808.79 | 502,624.03   | -         | -        | -        | -        | 2,597,118.14 |
|                                                                                                                                                                                                                                                                                                                                                                                                                                                                                                                                                                                                                                                                                                                                                                                                                                                                                                                                                                                                                                                                                                                                                                                                                                                                                                                                                                                                                                                                                                                                                                                                                                                                                                                                                                                                                                                                                                                                                                                                                                                                                        | Ending Cash and   | Investments                     |              |              |              |              |              |              |              |              |           |          |          |          |              |
| 50880 Unreserved 2,231,841.84 2,530,638.14 1,918,574.33 2,084,626.85 1,664,565.73 1,877,785.45 4,213,594.24 4,716,218.27 4,716,218.27                                                                                                                                                                                                                                                                                                                                                                                                                                                                                                                                                                                                                                                                                                                                                                                                                                                                                                                                                                                                                                                                                                                                                                                                                                                                                                                                                                                                                                                                                                                                                                                                                                                                                                                                                                                                                                                                                                                                                  | 50810             | Reserved                        | -            | -            | -            | -            | -            | -            | -            | -            | -         | -        | -        | -        | -            |
|                                                                                                                                                                                                                                                                                                                                                                                                                                                                                                                                                                                                                                                                                                                                                                                                                                                                                                                                                                                                                                                                                                                                                                                                                                                                                                                                                                                                                                                                                                                                                                                                                                                                                                                                                                                                                                                                                                                                                                                                                                                                                        | 50880             | Unreserved                      | 2,231,841.84 | 2,530,638.14 | 1,918,574.33 | 2,084,626.85 | 1,664,565.73 | 1,877,785.45 | 4,213,594.24 | 4,716,218.27 | -         | -        | -        | -        | 4,716,218.27 |
|                                                                                                                                                                                                                                                                                                                                                                                                                                                                                                                                                                                                                                                                                                                                                                                                                                                                                                                                                                                                                                                                                                                                                                                                                                                                                                                                                                                                                                                                                                                                                                                                                                                                                                                                                                                                                                                                                                                                                                                                                                                                                        |                   | •                               | -            |              |              |              |              |              |              |              |           | <u>.</u> | •        | <u>.</u> |              |

| 384 | Proceeds From Sales of Investments | -          | -          | 614,195.00 | 57,175.00  | 905,786.00 | 3,808.00   | -          | 121,848.00   |  |  | 1,702,812.00 |
|-----|------------------------------------|------------|------------|------------|------------|------------|------------|------------|--------------|--|--|--------------|
| 584 | Purchase of Investments            | 112,741.50 | 298,795.88 | 2,131.40   | 223,227.56 | 485,724.95 | 216,183.99 | 828,596.32 | 2,131,553.21 |  |  | 4,298,954.81 |

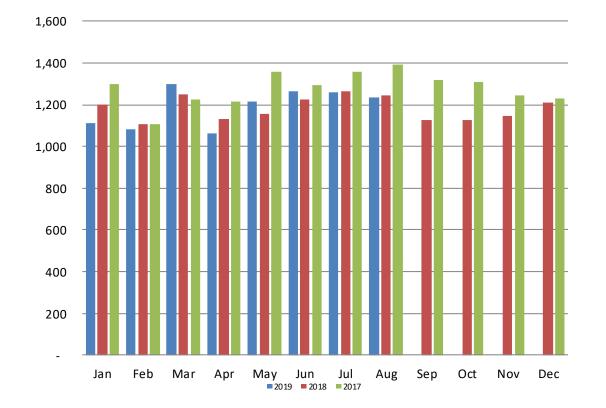
|       | 2019  | 2018   | Diff |
|-------|-------|--------|------|
| Jan   | 1,110 | 1,202  | (92) |
| Feb   | 1,083 | 1,106  | (23) |
| Mar   | 1,299 | 1,247  | 52   |
| Apr   | 1,064 | 1,129  | (65) |
| May   | 1,217 | 1,158  | 59   |
| Jun   | 1,265 | 1,226  | 39   |
| Jul   | 1,258 | 1,264  | (6)  |
| Aug   | 1,236 | 1,246  | (10) |
| Sep   |       | 1,126  |      |
| Oct   |       | 1,127  |      |
| Nov   |       | 1,145  |      |
| Dec   |       | 1,208  |      |
| Total | 9,532 | 14,184 | (46) |

### TOTAL MONTHLY INCIDENTS

| $\triangleright$ | Incidents Over 2018 | (46) |
|------------------|---------------------|------|
| ·                |                     | (10) |

#### Annual Averages

| Daily Alarms              | 39      |
|---------------------------|---------|
| Monthly Alarms            | 1,192   |
| Response Time             | 06:47   |
| Monthly Transports        | 514     |
| Response % – EMS vs. Fire | 88%/12% |



Call counts reported in previous months may have been updated to reflect most current and accurate data; this can occur due to corrections in dispatch error or other findings that were subsequently corrected.

|              | JAN   | FEB   | MAR   | APR   | MAY   | JUN   | JUL   | AUG   | SEP | OCT | NOV | DEC | TOTAL |
|--------------|-------|-------|-------|-------|-------|-------|-------|-------|-----|-----|-----|-----|-------|
| EMS          | -     |       |       |       |       |       |       |       | -   |     | _   |     | -     |
| AID          | -     | -     | 7     | -     | -     | -     | -     | -     |     |     |     |     | 7     |
| BLS          | 308   | 308   | 366   | 345   | 341   | 373   | 357   | 361   |     |     |     |     | 2,759 |
| BLSN         | 210   | 226   | 251   | 208   | 262   | 252   | 280   | 236   |     |     |     |     | 1,925 |
| MED          | 379   | 342   | 431   | 333   | 385   | 393   | 359   | 359   |     |     |     |     | 2,981 |
| MEDX         | 28    | 20    | 30    | 16    | 25    | 24    | 20    | 25    |     |     |     |     | 188   |
| MVC          | 25    | 18    | 20    | 22    | 18    | 25    | 20    | 31    |     |     |     |     | 179   |
| MVCE         | 1     | 4     | 7     | 1     | 3     | 4     | 8     | 5     |     |     |     |     | 33    |
| MVCM         | 4     | 9     | 10    | 6     | 4     | 7     | 16    | 14    |     |     |     |     | 70    |
| MVCN         | 17    | 29    | 24    | 18    | 28    | 27    | 14    | 17    |     |     |     |     | 174   |
| MVCP         | 3     | 3     | 1     | 6     | 3     | 3     | 3     | 5     |     |     |     |     | 27    |
| SUBTOTAL     | 975   | 959   | 1,147 | 955   | 1,069 | 1,108 | 1,077 | 1,053 | -   | -   | -   | -   | 8,343 |
| <u>FIRE</u>  |       |       |       |       |       |       |       |       |     |     |     |     |       |
| FAC          | 16    | 13    | 14    | 15    | 17    | 17    | 8     | 12    |     |     |     |     | 112   |
| FAR          | 8     | 20    | 16    | 10    | 16    | 14    | 11    | 19    |     |     |     |     | 114   |
| FAS          | 4     | 10    | 1     | 2     | -     | 3     | -     | 2     |     |     |     |     | 22    |
| FB           | -     | 2     | 5     | -     | 1     | 5     | 10    | 13    |     |     |     |     | 36    |
| FC           | 6     | 3     | 4     | 3     | 2     | 7     | 3     | 5     |     |     |     |     | 33    |
| FCC          | -     | -     | -     | 2     | 2     | 2     | 1     | 2     |     |     |     |     | 9     |
| FIRE         | 3     | 1     | 7     | 4     | 3     | 2     | 9     | 6     |     |     |     |     | 35    |
| FR           | 15    | 5     | 9     | 9     | 7     | 6     | 10    | 4     |     |     |     |     | 65    |
| FRC          | -     | -     | -     | 4     | 4     | 4     | 12    | 3     |     |     |     |     | 27    |
| FS           | 23    | 21    | 29    | 24    | 44    | 37    | 47    | 35    |     |     |     |     | 260   |
| FTU          | 4     | 1     | 1     | 2     | 2     | 7     | 4     | 7     |     |     |     |     | 28    |
| MVCF         | 1     | -     | -     | -     | 1     | 2     | -     | -     |     |     |     |     | 4     |
| SUBTOTAL     | 80    | 76    | 86    | 75    | 99    | 106   | 115   | 108   | -   | -   | -   | -   | 745   |
| <u>OTHER</u> |       |       |       |       |       |       |       |       |     |     |     |     |       |
| COA          | 4     | 6     | 5     | 5     | 3     | 2     | 3     | 5     |     |     |     |     | 33    |
| COAM         | -     | -     | -     | -     | -     | -     | 1     | 1     |     |     |     |     |       |
| GLI          | 4     | 4     | 4     | 1     | 2     | 2     | 2     | -     |     |     |     |     | 19    |
| GLO          | 8     | 3     | 1     | 1     | 1     | 1     | 2     | 2     |     |     |     |     | 19    |
| HZ           | 1     | 2     | -     | 1     | 2     | 2     | 3     | 1     |     |     |     |     | 12    |
| MU           | -     | -     | 1     | -     | -     | -     | -     | -     |     |     |     |     | 1     |
| SC           | 37    | 33    | 54    | 26    | 40    | 42    | 55    | 65    |     |     |     |     | 352   |
| RESST        | -     | -     | -     | -     | -     | 1     | -     | -     |     |     |     |     | 1     |
| RESSW        | -     | -     | 1     | -     | 1     | 1     | -     | -     |     |     |     |     | 3     |
| RESWA        | 1     | -     | -     | -     | -     | -     | -     | 1     |     |     |     |     | 2     |
| SUBTOTAL     | 55    | 48    | 66    | 34    | 49    | 51    | 66    | 75    | -   | -   | -   | -   | 442   |
| TOTAL        | 1,110 | 1,083 | 1,299 | 1,064 | 1,217 | 1,265 | 1,258 | 1,236 | -   | -   | -   | -   | 9,532 |

1. Includes all dispatched alarms

|                 | JAN     | FEB     | MAR     | APR     | MAY     | JUN     | JUL     | AUG     | SEP | OCT | NOV | DEC | TOTAL   |
|-----------------|---------|---------|---------|---------|---------|---------|---------|---------|-----|-----|-----|-----|---------|
| EMS             |         |         |         |         |         |         |         |         |     |     |     |     |         |
| BLS             | 0:06:03 | 0:06:40 | 0:06:39 | 0:06:28 | 0:06:33 | 0:06:14 | 0:06:23 | 0:06:02 |     |     |     |     | 0:06:22 |
| BLSN            | 0:07:25 | 0:08:22 | 0:07:46 | 0:07:52 | 0:07:46 | 0:07:22 | 0:07:31 | 0:07:31 |     |     |     |     | 0:07:41 |
| MED             | 0:06:01 | 0:06:48 | 0:06:05 | 0:06:22 | 0:06:17 | 0:06:12 | 0:06:06 | 0:06:12 |     |     |     |     | 0:06:15 |
| MEDX            | 0:07:09 | 0:07:19 | 0:05:04 | 0:06:00 | 0:05:38 | 0:05:26 | 0:04:51 | 0:05:25 |     |     |     |     | 0:05:53 |
| MVC             | 0:07:29 | 0:08:10 | 0:06:54 | 0:07:05 | 0:08:15 | 0:06:38 | 0:06:33 | 0:07:33 |     |     |     |     | 0:07:16 |
| MVCE            |         | 0:10:53 | 0:05:07 | 0:04:47 | 0:07:03 | 0:04:10 | 0:06:23 | 0:04:43 |     |     |     |     | 0:06:23 |
| MVCM            |         | 0:05:34 | 0:07:47 | 0:07:20 | 0:08:28 | 0:07:11 | 0:07:32 | 0:06:13 |     |     |     |     | 0:06:57 |
| MVCN            | 0:07:32 |         | 0:07:52 | 0:09:34 | 0:07:06 | 0:07:44 | 0:07:05 | 0:07:13 |     |     |     |     | 0:07:50 |
| MVCP            | 0:05:47 | 0:04:20 | 0:01:53 | 0:04:07 | 0:03:51 | 0:05:47 | 0:04:09 | 0:01:59 |     |     |     |     | 0:03:54 |
| SUBTOTAL        | 0:06:47 | 0:07:16 | 0:06:07 | 0:06:37 | 0:06:46 | 0:06:18 | 0:06:17 | 0:05:52 |     |     |     |     | 0:06:30 |
| FIRE            |         |         |         |         |         |         |         |         |     |     |     |     |         |
| FAC             | 0:07:00 | 0:07:53 | 0:06:21 | 0:06:53 | 0:07:56 | 0:06:25 | 0:05:09 | 0:04:58 |     |     |     |     | 0:06:44 |
| FAR             | 0:07:44 | 0:08:21 | 0:09:08 | 0:07:20 | 0:07:46 | 0:06:26 | 0:08:10 | 0:06:40 |     |     |     |     | 0:07:37 |
| FAS             | 0:07:06 | 0:06:31 | 0:07:44 | 0:05:18 |         | 0:06:20 |         | 0:05:14 |     |     |     |     | 0:06:21 |
| FB              |         |         | 0:11:52 |         | 0:09:31 | 0:05:55 | 0:10:11 | 0:08:30 |     |     |     |     | 0:08:50 |
| FC              | 0:06:27 | 0:08:37 | 0:03:32 | 0:05:19 | 0:08:26 | 0:06:18 | 0:04:43 | 0:07:22 |     |     |     |     | 0:06:09 |
| FCC             |         |         |         | 0:04:36 | 0:07:43 | 0:06:51 |         | 0:07:42 |     |     |     |     | 0:06:45 |
| FIRE            |         | 0:11:57 | 0:05:03 |         | 0:00:06 |         | 0:01:04 | 0:07:20 |     |     |     |     | 0:04:31 |
| FR              | 0:08:44 | 0:08:12 | 0:06:11 | 0:05:19 | 0:06:54 |         | 0:06:02 | 0:05:49 |     |     |     |     | 0:06:51 |
| FRC             |         |         |         | 0:05:31 | 0:09:12 | 0:07:58 | 0:07:21 | 0:03:37 |     |     |     |     | 0:07:17 |
| FS              | 0:07:52 | 0:07:52 | 0:08:44 | 0:07:23 | 0:07:32 | 0:06:49 | 0:07:14 | 0:07:28 |     |     |     |     | 0:07:33 |
| FTU             | 0:07:07 | 0:07:19 |         | 0:06:31 | 0:05:27 | 0:07:25 | 0:07:31 | 0:06:37 |     |     |     |     | 0:07:02 |
| SUBTOTAL        | 0:07:26 | 0:08:20 | 0:07:19 | 0:06:01 | 0:07:03 | 0:06:43 | 0:06:23 | 0:06:29 |     |     |     |     | 0:06:53 |
| OTHER           |         |         |         |         |         |         |         |         |     |     |     |     |         |
| COA             | 0:07:48 | 0:09:48 | 0:07:07 | 0:06:40 | 0:07:56 | 0:06:08 | 0:07:32 | 0:08:01 |     |     |     |     | 0:07:54 |
| GLO             | 0:05:12 | 0:07:14 | 0:04:10 | 0:08:50 | 0:04:17 | 0:06:18 | 0:09:15 | 0:07:57 |     |     |     |     | 0:06:28 |
| GLI             | 0:07:48 | 0:07:00 | 0:07:33 | 0:06:20 | 0:06:42 | 0:05:44 |         |         |     |     |     |     | 0:06:58 |
| HZ              | 0:04:53 | 0:08:08 |         |         | 0:07:05 | 0:06:23 | 0:09:17 | 0:07:14 |     |     |     |     | 0:07:18 |
| SC              | 0:08:51 | 0:07:51 | 0:08:27 | 0:08:37 | 0:08:12 | 0:07:28 | 0:08:43 | 0:08:14 |     |     |     |     | 0:08:19 |
| SUBTOTAL        | 0:06:54 | 0:08:00 | 0:06:49 | 0:07:37 | 0:06:50 | 0:06:24 | 0:08:42 | 0:07:52 |     |     |     |     | 0:07:24 |
| TOTAL AVG       | 0:06:35 | 0:07:16 | 0:06:50 | 0:06:51 | 0:06:51 | 0:06:33 | 0:06:45 | 0:06:37 |     |     |     |     | 0:06:47 |
|                 |         |         |         |         |         |         |         |         |     |     |     |     |         |
| 90th Percentile | 0:09:58 | 0:11:24 | 0:10:33 | 0:10:46 | 0:10:41 | 0:10:18 | 0:10:24 | 0:10:00 |     |     |     |     | 0:10:26 |

<sup>1.</sup> Excludes dispatched and cancelled alarms, mutual aid given alarms, "zero" response times, and those on-scene times resulting in response times in excess of 15 minutes due to a staging (standby) event where our actual unit on-scene time is earlier than reported by dispatch.

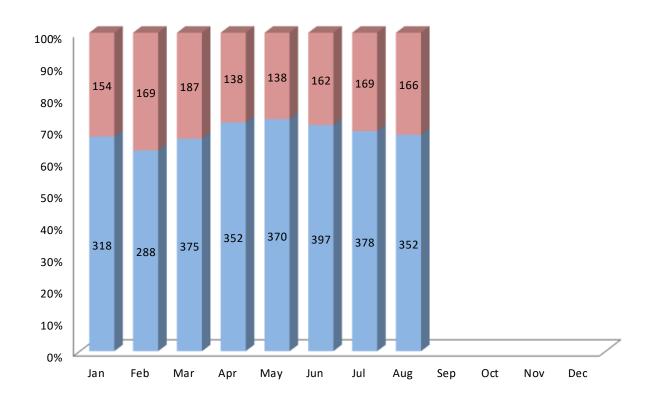
- 2. Subtotal averages are approximate.
- 3. 90<sup>th</sup> Percentile time is relative to all calls (emergent and non-emergent), excluding those noted above.
- 4. 90<sup>th</sup> Percentile Translation "90% of the time, Marysville Fire District arrived at a dispatched alarm within the time noted."
- 5. Response times reported in previous months may have been updated to reflect most current data.

### ALS/BLS TRANSPORTS

|       |      | 2019 |       | 2018  |       |
|-------|------|------|-------|-------|-------|
|       | ALS  | BLS  | TOTAL | TOTAL | +/(-) |
| Jan   | 154  | 318  | 472   | 550   | (78)  |
| Feb   | 169  | 288  | 457   | 454   | 3     |
| Mar   | 187  | 375  | 562   | 537   | 25    |
| Apr   | 138  | 352  | 490   | 501   | (11)  |
| May   | 138  | 370  | 508   | 473   | 35    |
| Jun   | 162  | 397  | 559   | 492   | 67    |
| Jul   | 169  | 378  | 547   | 508   | 39    |
| Aug   | 166  | 352  | 518   | 522   | (4)   |
| Sep   |      |      | 0     | 497   |       |
| Oct   |      |      | 0     | 465   |       |
| Nov   |      |      | 0     | 490   |       |
| Dec   |      |      | 0     | 482   |       |
| Total | 1283 | 2830 | 4113  | 5971  | 76    |

#### PATIENT DESTINATION

| Providence     | 96.33% |
|----------------|--------|
| Cascade Valley | 3.45%  |
| Other Facility | 0.22%  |



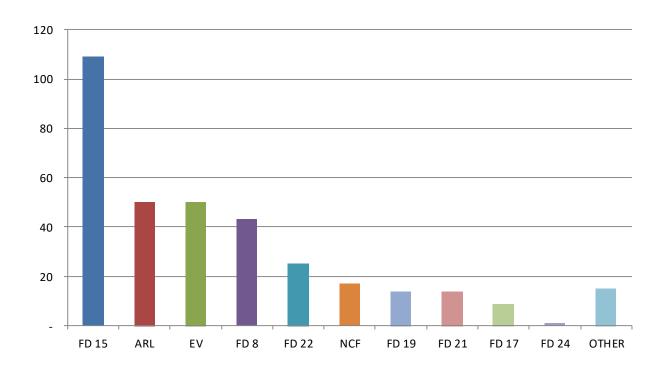
## MUTUAL AID GIVEN

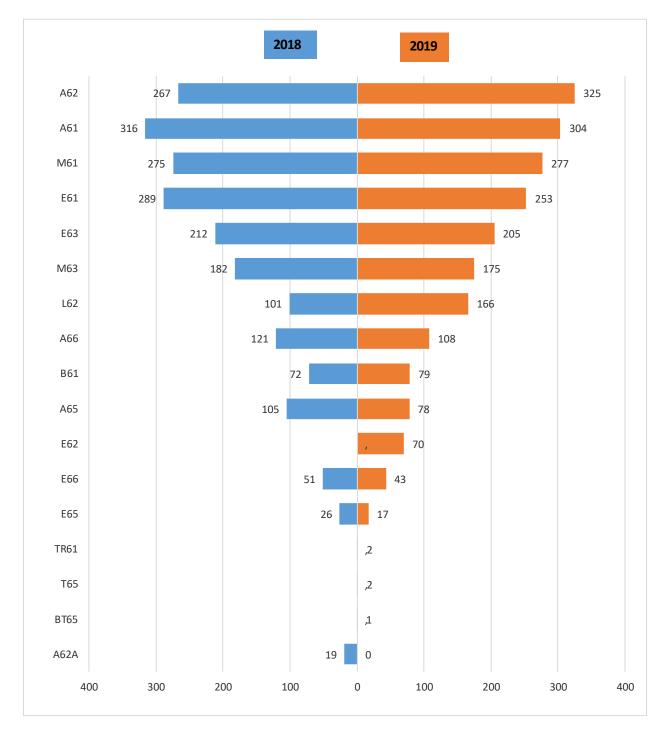
#### ARRIVED ON SCENE

|       | JAN | FEB | MAR | APR | MAY | JUN | JUL | AUG | SEP | OCT | NOV | DEC | TOTAL |
|-------|-----|-----|-----|-----|-----|-----|-----|-----|-----|-----|-----|-----|-------|
| ARL   | 8   | 4   | 6   | 7   | 4   | 6   | 8   | 7   |     |     |     |     | 50    |
| EV    | 2   | 3   | 5   | 4   | 7   | 4   | 6   | 19  |     |     |     |     | 50    |
| FD 15 | 13  | 9   | 13  | 8   | 15  | 11  | 17  | 23  |     |     |     |     | 109   |
| FD 17 | -   | 1   | -   | 1   | -   | 3   | 3   | 1   |     |     |     |     | 9     |
| FD 19 | 2   | 1   | -   | -   | 3   | 3   | 2   | 3   |     |     |     |     | 14    |
| FD 21 | -   | 2   | 5   | 2   | -   | 1   | 3   | 1   |     |     |     |     | 14    |
| FD 22 | 2   | -   | 4   | 2   | 6   | 3   | 6   | 2   |     |     |     |     | 25    |
| FD 24 | -   | -   | -   | -   | 1   | -   | -   | -   |     |     |     |     | 1     |
| FD 8  | 7   | 1   | 8   | 7   | 4   | 7   | 8   | 1   |     |     |     |     | 43    |
| NCF   | 5   | -   | 3   | 2   | 1   | -   | 3   | 3   |     |     |     |     | 17    |
| OTHER | 3   | 2   | 2   | 3   | -   | 3   | 2   |     |     |     |     |     | 15    |
| TOTAL | 42  | 23  | 46  | 36  | 41  | 41  | 58  | 60  | -   | -   | -   | -   | 347   |

#### TOTAL MUTUAL AID GIVEN BY MFD

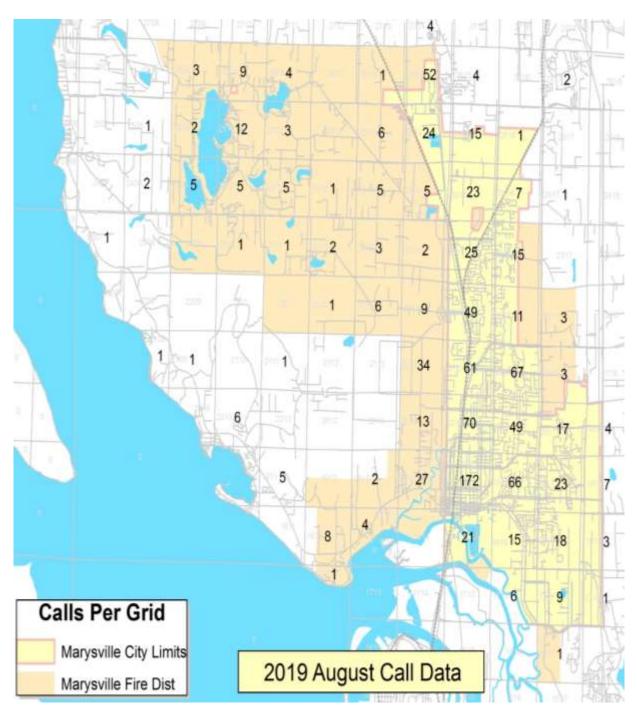
| Arrived   | 42  | 23 | 46  | 36  | 41  | 41  | 58  | 60  |   |   |   |   | 347 |
|-----------|-----|----|-----|-----|-----|-----|-----|-----|---|---|---|---|-----|
| Cancelled | 72  | 46 | 62  | 67  | 69  | 60  | 78  | 77  |   |   |   |   | 531 |
| TOTAL     | 114 | 69 | 108 | 103 | 110 | 101 | 136 | 137 | - | - | - | - | 878 |





#### APPARATUS RESPONSE TOTALS

1. Includes all dispatched alarms



## CALL COUNT BY GRID – ARRIVED AT SCENE

1. Excludes dispatched and cancelled alarms

## INCIDENT TYPE CODES

| ТҮРЕ   | DESCRIPTION                 | ТҮРЕ    | DESCRIPTION                          |
|--------|-----------------------------|---------|--------------------------------------|
| AID    | Generic Aid Call            | MAF     | Mutual Aid Fire Type                 |
| BLS *  | BLS Response                | MCI *   | Mass Casualty Incident               |
| BLSN   | BLS Non-code Response       | MED *   | Medic Response/ALS                   |
| СОА    | Carbon Monoxide Alarm       | MEDX *  | Medic Upgraded Response              |
| COAM * | Carbon Monoxide Medic       | MU      | Move Up                              |
| FAC *  | Fire Alarm Commercial       | MVC *   | Motor Vehicle Collision—Code         |
| FAR *  | Fire Alarm Residential      | MVCE *  | Motor Vehicle Collision—Entrap       |
| FAS *  | Fire Alarm—Sprinkler Flow   | MVCF *  | Motor Vehicle Collision—Fire         |
| FB *   | Fire—Brush Response         | MVCM *  | Motor Vehicle Collision—Medic        |
| FC *   | Fire - Commercial Response  | MVCN    | Motor Vehicle Collision—Non Code     |
| FCC *  | Fire - Commercial Confirmed | MVCP *  | Motor Vehicle Collision—Pedestrian   |
| FIRE   | Fire Call                   | RESA *  | Rescue—Aircraft                      |
| FR *   | Fire—Residential            | RESST*  | Rescue Structure                     |
| FRC *  | FireResidentail Confirmed   | RESSW * | Rescue—Swift Water                   |
| FS     | Fire—Single                 | RESWA * | Rescue—Water                         |
| FTU    | Fire—Type Unknown           | SC      | Service-Call                         |
| GLI *  | Gas Leak Inside Structure   | TRA *   | Technical Rescue High/Low Angle      |
| GLO *  | Gas Leak Outside            | TRWR *  | Technical Rescue Water—River         |
| HZ *   | Hazmat Response             | TRWS *  | Technical Rescue Water/Surface Water |
| MAA    | Mutual Aid Aid Type         |         |                                      |

\*Incident types with an asterisk are classified as emergent.

#### CITY OF MARYSVILLE JOINT RESOLUTION NO.

#### SNOHOMISH COUNTY FIRE PROTECTION DISTRICT NO. 12 JOINT RESOLUTION NO. 2019A - 2

# MARYSVILLE FIRE DISTRICT A CONSOLIDATED FIRE DEPARTMENT JOINT RESOLUTION NO. 2098 - 8

A JOINT RESOLUTION OF THE CITY OF MARYSVILLE, THE SNOHOMISH COUNTY FIRE PROTECTION DISTRICT NO. 12, AND THE MARYSVILLE FIRE DISTRICT, A CONSOLIDATED FIRE DEPARTMENT, AUTHORIZING THE TRANSFER OF PERSONAL PROPERTY ASSETS TO THE DULY ESTABLISHED MARYSVILLE FIRE DISTRICT, REGIONAL FIRE AUTHORITY.

WHEREAS, the City of Marysville ("City") and the Snohomish County Fire Protection District No. 12 ("District 12"), by Interlocal Agreement in 1991, created the Marysville Fire District (District) to provide fire and emergency response services within the corporate limits of the City of Marysville and the boundaries of the Snohomish County Fire Protection District No. 12; and

WHEREAS, pursuant to that certain Agreement for Joint Operations of Fire and Emergency Medical Protection Facilities dated April 18, 2016, as amended by amendments one through four thereto (the "Agreement") the City and District 12 continued the relationship established by agreement in 1991 and established a Consolidated Fire Department known as the Marysville Fire District; and

WHEREAS, pursuant to paragraph 17 of the Agreement, upon termination of the Agreement, all property owned by District 12 shall remain the property of District 12, all property owned by City shall remain the property of City, and all jointly owned property and jointly purchased property acquired under the terms of the Agreement shall be disposed of on an equitable basis and in such manner as may be agreed upon between the City and District 12; and

WHEREAS, with the growing needs of the community within the service area and the demands for enhanced fire and EMS services the City and the District determined that it was in the public interest to place a measure before the voters that if approved would result in formation of a regional fire authority (RFA); and

WHEREAS, pursuant to RCW 52.26.030 and 52.26.040 the City and the District formed an RFA Planning Committee to evaluate the feasibility of creating a new and separate regional fire authority to provide the fire protection and emergency services within the boundaries of the City and the District; and

**WHEREAS**, the members of the Planning Committee included the Marysville Mayor, three City Council members and the three Fire District Commissioners. Over a period

1

of several months, the Planning Committee met and created a Marysville Fire District Regional Fire Authority Plan ("Plan") providing for the governance, design, financing, and development of fire protection and emergency services; and

WHEREAS, the Planning Committee held its final meeting on November 27, 2018, and unanimously recommended the City Council and District Commissioners approve and adopt the Plan by Joint Resolution; and

WHEREAS, pursuant to City Resolution No. 2460 passed February 11, 2019, and District No. 12 Resolution No. 2019 A-1 passed February 20, 2019, the City and District approved and adopted the Plan which certified the Plan to be placed on the ballot for approval pursuant RCW 52.26.060; and

WHEREAS, authority to form a Regional Fire Authority is set forth in Chapter RCW 52.26 which requires that voters of the area affected by the Plan must approve the formation of a Regional Fire Authority; and

WHEREAS, pursuant to the special election was held on April 23, 2019, for consideration of Ballot Measure Proposition No. 1, the voters approved and authorized the creation of the Marysville Fire District, a regional fire authority effective October 1, 2019; and

WHEREAS, RCW 52.26.100(2)(a) states in pertinent part "all reports, documents, surveys, books, records, files, papers, or written material in the possession of the participating fire protection jurisdiction pertaining to fire protection and emergency services powers, functions, and duties shall be delivered to the regional fire protection service authority; all real property and personal property including cabinets, furniture, office equipment, motor vehicles, and other tangible property employed by the participating fire protection jurisdiction in carrying out the fire protection and emergency services powers, functions, and duties shall be transferred to the regional fire protection and emergency services authority"; and

**WHEREAS,** RCW 52.26.100(4) states that "[t]he transfer of the powers, duties, functions, and personnel of the participating fire protection jurisdiction shall not affect the validity of any act performed before creation of the regional fire protection service authority"; and

WHEREAS, by this Joint Resolution the City of Marysville, the Snohomish County Fire Protection District No. 12, and the Marysville Fire District a consolidated fire department desires to transfer certain personal property assets as identified in Exhibit A pursuant to RCW 52.26.100(2)(a) and the Plan, to the Marysville Fire District, a regional fire authority; and

**WHEREAS**, the Marysville Fire District, a regional fire authority, pursuant to RCW 52.26.100(2)(a) and the Plan, desires to accept the transfer of the assets identified in Exhibit A, which transfer is made pursuant to the terms of RCW 52.26.100(2)(a) and the Plan;

# NOW, THEREFORE, BE IT RESOLVED BY THE CITY COUNCIL FOR THE CITY OF MARYSVILLE AS FOLLOWS:

Section 1. TRANSFER AND AUTHORIZATION The City of Marysville transfers the assets as identified in Exhibit A attached hereto, to the Marysville Fire Protection District, a regional fire authority, pursuant to the terms of RCW 52.26.100(2)(a) and the Plan, and further authorizes the Mayor to execute any and all documents necessary to effectuate the authorization of this Resolution.

#### NOW, THEREFORE, BE IT RESOLVED BY THE BOARD OF COMMISSIONERS FOR THE SNOHOMISH COUNTY FIRE PROTECTION DISTRICT NO. 12 AS FOLLOWS:

Section 1. TRANSFER AND AUTHORIZATION The Snohomish County Fire Protection District No. transfers the assets as identified in Exhibit A attached hereto, to the Marysville Fire Protection District, a regional fire authority, pursuant to the terms of RCW 52.26.100(2)(a) and the Plan, and further authorizes the Chair, or designee, to execute any and all documents necessary to effectuate the authorization of this Resolution.

#### NOW, THEREFORE, BE IT RESOLVED BY THE BOARD OF COMMISSIONERS FOR THE MARYSVILLE FIRE DISTRICT AS FOLLOWS:

Section 1. TRANSFER AND AUTHORIZATION The Marysville Fire District, a consolidated fire department, does hereby adopt this Resolution transferring the assets as identified in Exhibit A attached hereto, to the Marysville Fire Protection District, a regional fire authority, pursuant to the terms of RCW 52.26.100(2)(a) and the Plan, and further authorizes the Chair, or designee, to execute any and all documents necessary to effectuate the authorization of this Resolution.

## **CITY OF MARYSVILLE**

ADOPTED by the City Council at an open public meeting this \_\_\_\_\_ day of September, 2019.

#### CITY OF MARYSVILLE

By

Jon Nehring, Mayor

ATTEST:

APPROVED AS TO FORM:

By

Jan Berg, City Clerk

By

Jon Walker, City Attorney

## **SNOHOMISH COUNTY FIRE PROTECTION DISTRICT NO. 12**

ADOPTED by the Snohomish County Fire Protection District No. 12 this \_\_\_\_\_ day of September, 2019.

BOARD OF COMMISSIONERS

Chair

Commissioner

ATTEST:

Commissioner

**District Secretary** 

# MARYSVILLE FIRE DISTRICT, A CONSOLIDATED FIRE DEPARTMENT

ADOPTED by the Marysville Fire District, a consolidated fire department this \_\_\_\_\_ day of September, 2019.

**BOARD OF DIRECTORS** 

Chair

Member

Member

Member

Member

Member

ATTEST:

Member

**District Secretary** 

# EXHIBIT A

#### ASSET TRANSFER

WHEREAS, pursuant to that certain Agreement for Joint Operations of Fire and Emergency Medical Protection Facilities dated April 18, 2016, as amended by amendments one through four thereto (the "Agreement"), the City of Marysville ("City") and Snohomish County Fire Protection District No. 12 ("District 12") entered into an agreement to establish a Consolidated Fire Department known as the Marysville Fire District; and

WHEREAS, pursuant to paragraph 17 of the Agreement, upon termination of the Agreement, all property owned by District 12 shall remain the property of District 12, all property owned by City shall remain the property of City, and all jointly owned property and jointly purchased property acquired under the terms of the Agreement shall be disposed of on an equitable basis and in such manner as may be agreed upon between the City and District 12; and

WHEREAS, pursuant to that certain Marysville Fire District Regional Fire Authority (RFA) Plan adopted by Joint Resolution of the City of Marysville, Resolution 2460 passed February 11, 2019, and Marysville Fire Protection District No. 12, Resolution 2019A-1 passed February 20, 2019, and approved by the voters in the special election held April 23, 2019, all in accordance with RCW 52.26.100(2)(a), the City and District 12 have moved to terminate the Marysville Fire District Consolidated Fire Department and to establish a regional fire authority to replace it; and

WHEREAS, pursuant to RCW 52.26.100(2)(a), all reports, documents, surveys, books, records, files, papers, or written material in the possession of the participating fire protection jurisdiction pertaining to fire protection and emergency services powers, functions, and duties shall be delivered to the regional fire protection service authority; all real property and personal property including cabinets, furniture, office equipment, motor vehicles, and other tangible property employed by the participating fire protection jurisdiction in carrying out the fire protection and emergency services powers, functions, and duties shall be transferred to the regional fire protection in carrying out the fire protection and emergency services authority; and all funds, credits, or other assets held by the participating fire protection in connection with the fire protection and emergency services powers, functions, and duties shall be transferred to the regional fire protection jurisdiction in connection with the fire protection and emergency services powers, functions, and credited to the regional fire protections, and duties shall be transferred and credited to the regional fire protection service authority; NOW, THEREFORE.

KNOW ALL MEN BY THESE PRESENTS that Grantors, the City of Marysville, a municipal corporation of the State of Washington, Snohomish County Fire Protection District No. 12 and Marysville Fire District, a Consolidated Fire Department composed of the City of Marysville and Snohomish County Fire Protection District No. 12, in consideration of establishment of a regional fire authority, in accordance with RCW 52.26.100(2)(a), hereby convey and quit claim to Marysville Fire District, a Regional Fire Authority, all of their respective interests in the following-described personal property:

All reports, documents, surveys, books, records, files, papers, or written material in the possession of the City, the District and/or Marysville Fire District Consolidated Fire Department pertaining to fire protection and emergency services powers, functions and duties, and all personal property including cabinets, furniture, office equipment, and other tangible property employed by the Marysville Fire District Consolidated Fire Department in carrying out the fire protection and emergency

services powers, functions, and duties, and all funds, credits, or other assets held by the Marysville Fire District Consolidated Fire Department, including, but not limited to, the equipment specifically described in in EXHIBIT A attached hereto and incorporated herein by this reference.

All of said personal property is conveyed "as is," "where is," without warranty expressed or implied.

DATED this \_\_\_\_\_ day of September, 2019.

## CITY OF MARYSVILLE

By\_\_\_\_\_ JON NEHRING, Mayor

DATED this \_\_\_\_\_ day of September, 2019.

SNOHOMISH COUNTY FIRE PROTECTION **DISTRICT NO. 12** 

By

MARTIN McFALLS, Chief

DATED this \_\_\_\_\_ day of September, 2019.

MARYSVILLE FIRE DISTRICT, a consolidated fire department composed of the City of Marysville and Snohomish County Fire Protection District No. 12

By\_\_\_

MARTIN McFALLS, Chief

Accepted this \_\_\_\_ day of October, 2019:

MARYSVILLE FIRE DISTRICT A Regional Fire Authority, pursuant to authority of the Board of Directors

By

MARTIN McFALLS, Chief

#### STATE OF WASHINGTON ) ) ss. COUNTY OF SNOHOMISH )

I certify that I know or have satisfactory evidence that JON NEHRING is the person who appeared before me, and said person acknowledged that he signed this instrument, on oath stated that he was authorized to execute the instrument and acknowledged it as the Mayor of the CITY OF MARYSVILLE to be the free and voluntary act of such party for the uses and purposes mentioned in the instrument.

DATED this \_\_\_\_\_ day of September, 2019.

(Legibly print name of notary) NOTARY PUBLIC in and for the State of Washington, residing at \_\_\_\_\_\_ My commission expires \_\_\_\_\_

#### STATE OF WASHINGTON ) ) ss. COUNTY OF SNOHOMISH )

I certify that I know or have satisfactory evidence that MARTIN McFALLS is the person who appeared before me, and said person acknowledged that he signed this instrument, on oath stated that he was authorized to execute the instrument and acknowledged it as the Chief of SNOHOMISH COUNTY FIRE PROTECTION DISTRICT NO. 12 to be the free and voluntary act of such party for the uses and purposes mentioned in the instrument.

DATED this \_\_\_\_\_ day of September, 2019.

(Legibly print name of notary) NOTARY PUBLIC in and for the State of Washington, residing at \_\_\_\_\_\_ My commission expires \_\_\_\_\_\_

# STATE OF WASHINGTON ) ) ss.

#### COUNTY OF SNOHOMISH )

I certify that I know or have satisfactory evidence that MARTIN McFALLS is the person who appeared before me, and said person acknowledged that he signed this instrument, on oath stated that he was authorized to execute the instrument and acknowledged it as the Chief of MARYSVILLE FIRE DISTRICT, a consolidated fire department composed of the City of Marysville and Snohomish County Fire Protection District No. 12, to be the free and voluntary act of such party for the uses and purposes mentioned in the instrument.

DATED this \_\_\_\_\_ day of September, 2019.

(Legibly print name of notary) NOTARY PUBLIC in and for the State of Washington, residing at \_\_\_\_\_\_ My commission expires **EXHIBIT A** List of personal property valued \$5,000 or more

| JOINTLY  | IELD INVENTORIED ASSETS (EXCL<br>I | USIVE OF REAL PROPERTY & APP | PARATUS/VEHICL | ES)      |
|----------|------------------------------------|------------------------------|----------------|----------|
| Bar Code | Description                        | s/n                          | DOP            | Cost     |
|          | computer, laptop                   | 0LKSA18693                   | 03/17/2011     | 0.00     |
|          | computer, laptop                   | 0LKSA18695                   | 03 / 17 / 2011 | 0.00     |
| 0000003  | computer, laptop                   | 0LKSA21756                   | 03 / 17 / 2011 |          |
|          | computer, laptop                   | 0LKSA18692                   | 03 / 17 / 2011 | 0.00     |
|          | computer, laptop                   | 0LKSA18702                   | 03 / 17 / 2011 | 0.00     |
|          | computer, laptop                   | 0LKSA21739                   | 03 / 17 / 2011 | 0.00     |
|          | FIT TESTER                         | 8030101105                   | 03 / 18 / 2010 | 11015.43 |
|          | TABLE, CONFERENCE                  |                              | 10 / 10 / 2006 | 1953.00  |
|          | SAW VENT                           | 4HVXS.0715AA                 | 09 / 01 / 2004 | 1052.01  |
|          | SPREADER, JAWS                     | 01124563                     | 01 / 25 / 2002 | 5390.00  |
|          | PUSH PULL RAM, JAWS                | 01123720                     | 01 / 25 / 2002 | 1669.00  |
|          | CUTTERS, JAWS                      | 01110330                     | 01 / 25 / 2002 | 3490.00  |
|          | SAW, CHAIN                         | 271213650                    | 06 / 11 / 2007 | 585.90   |
|          | STRETCHER                          | 080139053                    | 01 / 15 / 2008 | 4216.93  |
| 00000028 |                                    | 115S0951004461               | 12 / 23 / 2009 |          |
| 00000029 |                                    | 115S0951004459               | 12 / 23 / 2009 |          |
| 00000031 |                                    | 115S0951004453               | 12 / 23 / 2009 |          |
|          | FILL STATION, SCBA                 | 116751                       |                | 20637.01 |
|          | COMPRESSOR, SCBA                   | 116751                       |                | 35684.50 |
|          | RADIO, PORTABLE                    | 205CFL0019                   | 02 / 01 / 2005 | -        |
|          | RADIO, PORTABLE                    | 205CFL0011                   | 02/01/2005     |          |
|          | PORT SWITCH, 26                    | TW430PC02C                   | 11 / 01 / 2005 |          |
|          | PORT SWITCH, 26                    | TW430PC035                   | 11 / 01 / 2005 |          |
|          | REFRIGERATOR                       | KW2303092                    | 10 / 22 / 2009 | 1972.47  |
|          | DISHWASHER                         | FW3715624                    | 10 / 22 / 2008 | 749.45   |
|          | THERMAL IMAGING CAMERA             | 49579                        | 06 / 08 / 2010 | 10642.80 |
|          | SAW K12                            | 968 30 44-00 02 4200192      | 0070072010     | 0.00     |
|          | DOPPLER                            | BS-030981                    | 01 / 01 / 1995 |          |
|          | RADIO, PORTABLE                    | 205CFL0061                   | 02/01/2005     |          |
|          | RADIO, PORTABLE                    | 205CFL0085                   | 02 / 01 / 2005 |          |
|          | RADIO, PORTABLE                    | 205CFL0083                   | 02 / 01 / 2005 |          |
|          | STAIR CHAIR                        | 100141121                    | 02 / 11 / 2010 |          |
| 00000053 |                                    | 115S0951002399               | 12 / 23 / 2009 |          |
| 00000054 |                                    | 115S0950005079               | 12 / 23 / 2009 |          |
| 00000055 |                                    | 115S0951004474               | 12/23/2009     |          |
|          | RADIO, MOBILE                      | 722CFL0006                   | 02 / 01 / 2005 |          |
|          | RADIO, MOBILE                      | 722CFL0024                   | 02 / 01 / 2005 |          |
|          | RADIO, MOBILE                      | 722CFL0020                   | 02 / 01 / 2005 |          |
|          | RADIO, MOBILE<br>RADIO, PORTABLE   | 205CFL0020                   | 02 / 01 / 2005 |          |
|          | RADIO, PORTABLE                    | 205CFL0078<br>205CFL0090     | 02 / 01 / 2005 |          |
|          | RADIO, PORTABLE                    | 205CFL0090                   |                |          |
|          | SCBA 49-1                          | 115S0951004472               | 02 / 01 / 2005 |          |
|          | SCBA 49-1<br>SCBA 49-2             |                              | 12 / 23 / 2009 |          |
|          | SCBA 49-2<br>SCBA 49-3             | 115S0951002398               |                |          |
|          |                                    | 115S0951002376               | 12/23/2009     |          |
|          |                                    | 205CFL0064                   | 02/01/2005     |          |
|          |                                    | 39847                        | 12/13/2006     |          |
|          | Defib / LP-12                      | 31449274                     | 10 / 14 / 2003 |          |
| 0000073  |                                    | 115S0951002394               | 12/23/2009     |          |
|          |                                    | 50800088Q                    | 09 / 08 / 2005 |          |
|          |                                    | 205CFL0075                   | 02/01/2005     |          |
|          |                                    | 205CFL0077                   | 02/01/2005     |          |
| 0000079  | RADIO, MOBILE                      | 722CFL0007                   | 02 / 01 / 2005 | 2883.49  |

| 08000000 | RADIO, PORTABLE                         | 205CFL0079        | 02/01/2005     | 3102.87   |
|----------|-----------------------------------------|-------------------|----------------|-----------|
|          | DOPPLER                                 | CB10159           |                | 545.00    |
|          | SCBA 26-1                               | 115S0951002390    | 12 / 23 / 2009 |           |
|          | SCBA 26-2                               | 115S0951002391    | 12 / 23 / 2009 |           |
|          | STAIR CHAIR                             | 060239839         | 02 / 19 / 2006 |           |
|          | STRETCHER                               | 080139051         |                |           |
|          |                                         |                   |                | 4216.93   |
|          |                                         | JJ-302114         |                | 1251.20   |
|          | POWER PLANT, RESCUE                     | DPU3100586        | 10 / 16 / 2008 | 7970.00   |
|          | RAM, RESCUE                             | 435001615         |                | 4320.00   |
|          | SPREADERS, RESCUE                       | 424201706         |                | 5500.00   |
|          | CUTTERS, RESCUE                         | 4050NCT01728      | 10 / 16 / 2008 | 5115.00   |
| 00000100 | BAG AIR LIFT                            |                   |                | 0.00      |
|          | BAG AIR RESCUE                          |                   |                | 0.00      |
|          | BAG AIR RESCUE                          |                   |                | 0.00      |
|          | SAW, VENT                               | 045100467         | 08 / 12 / 2005 |           |
|          | SAW, ROTARY                             | 20080600219       | 04 / 01 / 2009 |           |
|          | SAW, CHAIN                              | 271888990         |                | 585.90    |
|          | ENGINE, FIRE                            | 4EN6AAA80A1005812 | P.1            | 500000.00 |
| 00000108 |                                         | 38720330          |                | 30249.56  |
|          | OXIMETER                                | 706762            | 02 / 14 / 2008 | 3810.52   |
| 00000112 | СОТ                                     | 061040675         | 11 / 01 / 2006 | 9493.75   |
| 00000113 | RADIO, MOBILE                           | 514CHT0324        | 09 / 20 / 2007 | 2479.72   |
| 00000114 | SCBA 29-1                               | 115S20951002402   | 12 / 23 / 2009 | 4046.36   |
| 00000116 | RADIO, PORTABLE                         | 205CFL0074        | 02 / 01 / 2005 | 3192.87   |
| 00000117 | RADIO, PORTABLE                         | 205CFL0076        | 02 / 01 / 2005 | 3192.87   |
|          | STAIR CHAIR                             | 060239840         | 02 / 19 / 2006 |           |
|          | RADIO, PORTABLE                         | 205CFL0066        | 02 / 01 / 2005 |           |
|          | RADIO, PORTABLE                         | 205CFL0098        | 02 / 01 / 2005 |           |
|          | COASTAL-WEATHER PACK WEATHER ST         |                   | 06 / 21 / 2006 |           |
|          | RADIO, PORTABLE                         | 442TFQJ892        |                | 642.68    |
|          | RADIO, PORTABLE                         | 442TFQJ872        | 09 / 23 / 2005 |           |
|          | RADIATION MONITOR                       | 215502            | 08 / 10 / 2005 |           |
|          | HELMET COMM SYSTEM - HZMT               | 210002            | 08 / 10 / 2005 |           |
|          | HELMET COMM SYSTEM - HAMT               |                   | 08 / 10 / 2005 |           |
|          | HELMET COMM SYSTEM - HZMT               |                   | 08 / 10 / 2005 |           |
| *        | HELMET COMM SYSTEM - HZMT               |                   | 08 / 10 / 2005 |           |
|          | RADIO, BASE STATION                     | 514CJT0915        | 09 / 26 / 2008 |           |
|          | RADIO, MOBILE                           | 722CFL0023        | 02 / 01 / 2005 |           |
| 00000150 |                                         | 115\$0951002383   | 12 / 23 / 2009 |           |
| 00000151 |                                         | 115S0951002383    | 12 / 23 / 2009 |           |
|          | SEARCH CAMERA                           | SC2731-990        |                |           |
|          |                                         |                   | 05 / 13 / 2005 |           |
| 00000154 |                                         | 115S0951002354    | 12 / 23 / 2009 |           |
| 00000155 |                                         | 115S0951004480    | 12/23/2009     |           |
|          | Confined Space Communications System Co |                   | 04 / 12 / 2005 |           |
|          |                                         | 186               | 04 / 12 / 2005 |           |
|          |                                         | 01275             | 04 / 12 / 2005 |           |
|          |                                         | 2475              | 01 / 31 / 2006 |           |
|          | POWER PLANT                             |                   | 12 / 11 / 2007 |           |
|          | SPREADERS                               | 158.012.060       | 12 / 11 / 2007 |           |
| 00000162 |                                         | 158.012.078       | 12 / 11 / 2007 |           |
| 00000163 |                                         | 158.032.014       | 12 / 11 / 2007 |           |
|          | AIRBAG, 74 TON                          | 053386            | 08 / 31 / 2005 |           |
|          | AIRBAG, 32 TON                          | 056302            | 08 / 31 / 2005 |           |
| 00000166 | AIRBAG, 12 TON                          | 056117            | 08 / 31 / 2005 |           |
|          | UNIFIRE GAS CORING TOOL                 | 5714263415        | 04 / 12 / 2005 |           |
| 00000168 | PUMP, BUCKET                            | MI-MJ-MF          | 11 / 21 / 2007 |           |
|          |                                         |                   |                |           |

| 00000170                              | RESCUE TOOL - AIRSHORE |                | 00/10/0004     | 000 50   |
|---------------------------------------|------------------------|----------------|----------------|----------|
|                                       |                        |                | 08 / 10 / 2004 |          |
|                                       | RESCUE TOOL - AIRSHORE |                | 08 / 10 / 2004 |          |
|                                       | RESCUE TOOL - AIRSHORE |                | 08 / 10 / 2004 |          |
|                                       | RESCUE TOOL - AIRSHORE |                | 08 / 10 / 2004 |          |
|                                       | RESCUE TOOL - AIRSHORE |                |                | 603.50   |
|                                       | RESCUE TOOL - AIRSHORE |                |                | 603.50   |
|                                       | RESCUE TOOL AIRSHORE   |                |                | 525.30   |
|                                       | RESCUE TOOL - AIRSHORE |                |                | 525.30   |
|                                       | RESCUE TOOL - AIRSHORE |                | 08 / 10 / 2004 | 525.30   |
|                                       | RESCUE TOOL -AIRSHORE  |                | 08 / 10 / 2004 | 525.30   |
|                                       | RESCUE TOOL - AIRSHORE |                | 08 / 10 / 2004 | 525.30   |
|                                       | RESCUE TOOL - AIRSHORE |                |                | 525.30   |
|                                       | TORCH, CUTTING         |                |                | 2011.22  |
|                                       | THERM IMAGE CAMERA     | 36926          | 09 / 29 / 2005 |          |
|                                       | TRAILER, 21'           | TBT405985      | 10 / 26 / 2005 | 6903.73  |
| 00000186                              |                        | 115S0951002396 | 12 / 23 / 2009 |          |
|                                       | RADIO, PORTABLE        | 205CFL0094     | 02 / 01 / 2005 |          |
|                                       | RADIO, PORTABLE        | 205CFL0004     | 02 / 01 / 2005 |          |
| 00000189                              |                        | 115S0951004455 | 12 / 23 / 2009 |          |
| 00000190                              |                        | 115S0951002377 | 12 / 23 / 2009 |          |
|                                       | RADIO, PORTABLE        | 205CFL0092     | 02 / 01 / 2005 | 3192.87  |
| 00000192                              |                        | 115S0951004457 | 12 / 23 / 2009 | 4046.36  |
| 00000193                              | SCBA RIT PAK           | 50800081Q      | 09 / 08 / 2005 | 1410.14  |
| 00000194                              | SAW, CHAIN             | 071300572      | 12 / 07 / 2007 | 1408.85  |
| 00000196                              | RESCUE SAW             | 07-4000154     | 11 / 30 / 2007 | 1321.14  |
| 00000197                              | FAN, CONFINED SPACE    | 205671         | 04 / 12 / 2005 | 1263.50  |
| 00000198                              | SAW, ROTARY            | 04-1500441     | 08 / 16 / 2005 | 1278.40  |
| 00000199                              | RADIO, PORTABLE        | 205CFL0010     | 02/01/2005     | 3192.87  |
| 00000200                              | RADIO, PORTABLE        | 205CFL0086     | 02/01/2005     | 3192.87  |
| 00000203                              | SCBA                   | 115S0951002393 | 12 / 23 / 2009 | 4046.36  |
| 00000204                              | SCBA                   | 115S0951002388 | 12 / 23 / 2009 | 4046.36  |
| 00000206                              | RADIO, MOBILE          | 722CFL0021     | 02/01/2005     | 3279.45  |
| 00000208                              | SAW, CHAIN             | 07Q300092      | 12 / 07 / 2007 |          |
| 00000210                              | COMPRESSOR SCBA        | F-1851-05      | 07 / 29 / 2005 | 31503.17 |
| 00000215                              | PORT SWITCH, 26        | TW532PC014     | 11/01/2005     |          |
| 00000218                              | BATTERY CHARGER        |                | 02 / 23 / 2005 |          |
|                                       | LIFT POST              | F-631217 0141  | 01 / 29 / 2008 |          |
|                                       | LIFT POST              | F-631217 0140  | 01 / 29 / 2008 |          |
|                                       | TRANSMISSION JACK      |                | 05 / 06 / 2005 |          |
| 00000222                              | Computer, LAPTOP       | S4JKSA65660    | 11 / 22 / 2004 |          |
|                                       | SCAN TOOL              | 7003325        | 02 / 21 / 2005 |          |
|                                       | SAW, BAND              | 373098         | 01 / 13 / 2004 |          |
|                                       | RADIO, MOBILE          | 722CFL008      | 02 / 01 / 2005 |          |
|                                       | AC MAINT. SYSTEM       | 169117         | 07 / 24 / 2006 |          |
|                                       | OIL METER              |                | 01 / 13 / 2004 |          |
|                                       | PRESSURE WASHER        | 15017131       | 03 / 21 / 2004 |          |
|                                       | RADIO, MOBILE          | 722CFL0025     | 02 / 01 / 2005 |          |
|                                       | RADIO, PORTABLE        | 205CFL0001     | 02 / 01 / 2005 |          |
|                                       | EZ-IO DRIVER           | G13865         | 10 / 18 / 2006 |          |
| 00000241                              |                        | 061040674      | 11 / 01 / 2006 |          |
| · · · · · · · · · · · · · · · · · · · | RADIO, MOBILE          | 722CFL0003     | 02 / 01 / 2005 |          |
|                                       | RADIO, PORTABLE        | 205CFL0003     | 02 / 01 / 2005 |          |
| A                                     | RADIO, PORTABLE        | 205CFL0099     | 02 / 01 / 2005 |          |
|                                       | DOPPLER                | CB-08931       | 10 / 15 / 2007 |          |
|                                       | Rad 57 CO Detector     | 706581         | 02 / 14 / 2008 |          |
|                                       | STAIR CHAIR            | 060239838      | 02 / 14 / 2008 |          |
| 0000250                               |                        | 000203000      | 02/19/2000     | 2130.00  |

| 00000251 | ISCBA                      | 115S0951004469 | 12 / 23 / 2009 | 4046 36  |
|----------|----------------------------|----------------|----------------|----------|
| 00000252 |                            | 115S0951002382 | 12 / 23 / 2009 | 4046.36  |
| 00000253 |                            | 38738220       | 04 / 12 / 2010 | 30249.56 |
|          | ELLIPTICAL CROSSTRAINER    | AA72K30070079  | 06 / 09 / 2008 | 4954.05  |
|          | SAW, VENT                  | 045100799      | 08 / 12 / 2005 | 1107.72  |
|          | RADIO, PORTABLE            | 205CFL0008     | 02 / 01 / 2005 | 3192.87  |
|          | RADIO, PORTABLE            | 205CFL0089     | 02 / 01 / 2005 | 3192.87  |
| 00000262 |                            | 115S0951002387 | 12 / 23 / 2009 | 4046.36  |
| 00000263 |                            | 115S0951002385 | 12 / 23 / 2009 | 4046.36  |
| 00000264 | SCBA                       | 115S0951002386 | 12 / 23 / 2009 | 4046.36  |
| 00000265 | SCBA                       | 115S0951004466 | 12 / 23 / 2009 | 4046.36  |
| 00000266 | RADIO, PORTABLE            | 205CFL0009     | 02 / 01 / 2005 | 3192.87  |
| 00000268 | RAM, EXTRICATION           | 435001694      | 12 / 11 / 2008 | 4226.08  |
| 00000269 | SPREADERS, EXTRICATION     | 424201814      | 12 / 11 / 2008 |          |
| 00000270 | CUTTERS, EXTRICATION       | 4050NCT01859   | 12 / 11 / 2008 |          |
| 00000272 | LOADER, OXYGEN TANK        | JJ-317723      | 07 / 17 / 2007 | 1447.98  |
| 00000273 | RADIO, MOBILE              | 722CFL0019     | 02 / 01 / 2005 | 3279.45  |
| 00000277 | RADIO, PORTABLE            | 205CFL0012     | 02 / 01 / 2005 | 3192.87  |
|          | Computer, Laptop Toughbook |                |                | 0.00     |
| 00000279 | RADIO, MOBILE              | 722CFL0014     | 02 / 01 / 2005 | 3279.45  |
| 00000280 | RADIO, MOBILE              | 722CFL0001     | 02 / 01 / 2005 | 3279.46  |
| 00000281 | SCBA                       | 115S0951002400 | 12 / 23 / 2009 | 4046.36  |
| 00000283 | RADIO, PORTABLE            | 205CFL0016     | 02 / 01 / 2005 | 3192.92  |
| 00000284 | RADIO, PORTABLE            | 205CFL0003     | 11 / 01 / 2011 | 3192.87  |
| 00000285 | RADIO, PORTABLE            | 205CFL0096     | 02 / 01 / 2005 | 3192.87  |
|          | LAWNMOWER, RIDING          | 011509D001187  | 03 / 27 / 2001 | 1498.00  |
| 00000287 | Fill Station, SCBA         |                |                | 0.00     |
| 00000288 | SCBA                       | 115S0951002395 | 12 / 23 / 2009 | 4046.36  |
| 00000289 |                            | 115S0951002380 | 12 / 23 / 2009 | 4046.36  |
| 00000291 |                            | 115S0951004478 | 12 / 23 / 2009 |          |
|          | SCBA RIT PAK               | 50800065Q      | 09 / 08 / 2005 |          |
| 00000293 |                            | 115S0951004471 | 12 / 23 / 2009 |          |
|          | RADIO, MOBILE              | 722CFL0017     | 02 / 01 / 2005 |          |
| 00000295 |                            | 115S0951002378 | 12 / 23 / 2009 |          |
|          | THERMAL IMAGER             | 40346          | 09 / 19 / 2008 |          |
| 00000297 |                            | 115S0951004473 | 12 / 23 / 2009 |          |
| 00000299 | SPREADERS, EXTRICATION     | 424201813      | 12 / 11 / 2008 |          |
|          | RAM, EXTRICATION           | 435001695      | 12 / 11 / 2008 |          |
|          | CUTTERS, EXTRICATION       | 4050NCT01855   | 12 / 11 / 2008 | 5170.03  |
|          | SAW, CHAIN                 | 19977460151    |                |          |
|          | SAW, CHAIN                 | 271889105      | 06 / 11 / 2007 |          |
|          | SAW, ROTARY                | 27869          | 09 / 23 / 2002 |          |
|          | RADIO, MOBILE              | 722CFL0012     | 02 / 01 / 2005 |          |
|          |                            | 205CFL0006     | 02 / 01 / 2005 |          |
| 00000309 |                            | 115S0951004456 | 12 / 23 / 2009 |          |
| 00000310 |                            | 115S0951002389 | 12 / 23 / 2009 |          |
|          | RADIO, PORTABLE            | 205CFL0081     | 02 / 01 / 2005 |          |
|          | RADIO, PORTABLE            | 205CFL0097     | 02 / 01 / 2005 |          |
|          | RADIO, PORTABLE            | 205CFL0060     | 02 / 01 / 2005 |          |
|          | RADIO, PORTABLE            | 205CFL0063     | 02/01/2005     |          |
| 00000315 |                            | 115S0951002366 | 12 / 23 / 2009 |          |
| 00000317 |                            | 115S0951004454 | 12 / 23 / 2009 |          |
| 00000318 |                            | 115S0951002358 | 12 / 23 / 2009 |          |
|          | RADIO, MOBILE              | 722CFL0010     | 02 / 01 / 2005 |          |
|          | RADIO, MOBILE              | 722CFL0022     | 02/01/2005     |          |
| 00000325 | DOPPLEK                    | BS-038869      | 01 / 01 / 2002 | 575.00   |

| 00000327 | THERMOMETER                  | 07256365          | 07 / 17 / 2007 | 1338.26 |
|----------|------------------------------|-------------------|----------------|---------|
| 00000328 |                              | 115S0951002374    | 12 / 23 / 2009 |         |
| 00000329 |                              | 115S0951002371    | 12 / 23 / 2009 |         |
| 00000330 |                              | 115S0951002355    | 12 / 23 / 2009 |         |
|          | RADIO, PORTABLE              | 205CFL0005        | 02 / 01 / 2005 | 3192.87 |
|          | RADIO, PORTABLE              | 205CFL0005        | 02 / 01 / 2005 |         |
|          | RADIO, PORTABLE              |                   |                | 3192.87 |
|          |                              | 205CFL0082        | 02/01/2005     | 3192.87 |
|          | PHONE, OUTSIDE               | D100 05170        | 09/09/2004     | 524.20  |
| 00000336 |                              | B10G-05470        | 12 / 09 / 2010 | 1720.29 |
|          |                              | 205CFL0067        | 02/01/2005     | 3192.87 |
|          | RADIO, PORTABLE              | 205CFL0095        | 02/01/2005     | 3192.87 |
|          |                              | 0870215348        | 11 / 02 / 2009 | 847.06  |
|          | BATTERY CHARGER              |                   | 02 / 23 / 2005 | 752.08  |
|          | BATTERY CHARGER              |                   | 02 / 23 / 2005 |         |
|          | BATTERY CHARGER              |                   | 02 / 23 / 2005 |         |
|          | BATTERY CHARGER              |                   | 02 / 23 / 2005 |         |
| 00000346 |                              | 115S0951002392    | 04 / 18 / 2011 | 4046.36 |
|          | RADIO, MOBILE                | 722CFL0004        | 02 / 01 / 2005 |         |
| 00000350 |                              | 31449255          | 10 / 14 / 2003 |         |
|          | BATTERY CHARGER              |                   | 02 / 23 / 2005 |         |
|          | RADIO, PORTABLE              | 205CFL0084        | 02 / 01 / 2005 | 3192.87 |
|          | TREADMILL                    | 15050007          |                | 0.00    |
|          | ELIPTICAL - PRECOR           | AA72H200700009    |                | 0.00    |
| 00000358 | STAIRMASTER                  | 20000051117001    |                | 0.00    |
| 00000359 | COPY/PRINT/FAX               | (21)DKF14743      | 11 / 25 / 2008 | 606.33  |
| 00000361 | PROJECTOR                    | 082G632AAACSS0854 | 12 / 13 / 2006 | 867.99  |
| 00000363 | STAIRSTEPPER                 |                   |                | 0.00    |
| 00000364 | RADIO, PORTABLE              | 205CFL0093        | 02 / 01 / 2005 | 3192.87 |
| 00000365 | RADIO, PORTABLE              | 205CFL0002        | 02/01/2005     |         |
| 00000367 | DEFIB                        | 401029547         | 01 / 20 / 2005 |         |
| 00000368 | REFRIGERATOR                 | ET3103568         | 12 / 06 / 2006 |         |
| 00000379 | ELLIPTICAL CROSSTRAINER      | AA72C12070033     | 04 / 02 / 2007 |         |
|          | EZ-IO DRIVER                 | 015365            | 10 / 18 / 2006 |         |
|          | STRETCHER - CLAM- FERNO      | C-97432           |                | 0.00    |
|          | SPREADERS AMKUS -            | 99053961          |                | 0.00    |
|          | CUTTERS - AMKUS -            |                   |                | 0.00    |
|          | REFRIGERATOR - 65            | BA74403176        | 02 / 07 / 2008 |         |
|          | SAW - CHAINSAW               |                   | 0210112000     | 0.00    |
|          | OUTBOARD MOTOR - 15 HP       | L15947OU          |                | 0.00    |
|          | Boat Trailer                 | 1CXBTH10X5903372  |                | 0.00    |
|          | POWER UNIT - HYDRAULIC       | 053867            | -              | 0.00    |
|          | CUTTERS - HYDRAULIC          | 99056577          |                | 0.00    |
|          | RAM -HYDRAULIC               | 33081492-4R       |                | 0.00    |
|          | SPREADERS - HYDRAULIC        | 93032393/5        |                | 0.00    |
|          | Chain Saw                    | 4160210           |                |         |
|          | Ventilation Fan, Gas Powered | 4100210           |                | 0.00    |
|          | FAN - HONDA GAS POWERED      |                   |                | 0.00    |
|          | SAW - K-12                   | 80ED#12           |                | 0.00    |
|          |                              | SCFD#12           |                | 0.00    |
|          | POWERPLANT HYDRAULIC AMKUS - | 97060219          |                | 0.00    |
|          | SPREADERS AMKUS -            | 873488S           |                | 0.00    |
|          |                              | STR-7000034       |                | 0.00    |
|          |                              | 205CFL0080        | 02/01/2005     |         |
|          | SAW, VENTILATION             | 02 4400395        | 06 / 06 / 2003 |         |
|          |                              | 205CFL0062        | 02 / 01 / 2005 |         |
|          | RADIO, PORTABLE              | 205CFL0065        | 02 / 01 / 2005 |         |
| 00000448 | STAIRMASTER                  | 20000040929010    | 10 / 04 / 2004 | 4609.86 |

| 00000449  | STAIR CHAIR                             | 060239841                 | 02 / 19 / 2006 | 2130.07 |
|-----------|-----------------------------------------|---------------------------|----------------|---------|
|           | PULSE OXIMITER                          | 340069463                 | 02/10/2000     | 0.00    |
|           | SCBA RIT Pack                           | OP234998                  | 11 / 14 / 2008 | 603.60  |
|           | PORT SWITCH, 26                         | TW503PC0A5                | 11 / 01 / 2005 | 1585.19 |
|           | SMOKE MACHINE - R0SC0 FOG MACHINE       |                           | 1170172003     | 0.00    |
|           | RADIO, PORTABLE                         | 205CFL0072                | 02 / 01 / 2005 | 3192.87 |
|           | RADIO, PORTABLE                         | 205CFL0069                | 02/01/2005     | 3192.87 |
|           | HANDYCAM                                | 2050120009                | 0270172005     |         |
|           | CAMERA - DIGITAL KODAK EASY SHARE       | KCXCT72502812             |                | 0.00    |
|           | DESK (CHERRY LAMINATE) - WITH CONS      |                           | 05 / 02 / 2006 |         |
|           | RADIO, PORTABLE                         | 205CFL0087                | 05/03/2006     | 522.37  |
|           | BATTERY CHARGER                         | 16427                     | 02 / 01 / 2005 | 3192.87 |
|           | GRIDDLE - 220V CT                       |                           | 03 / 22 / 2004 | 479.16  |
|           |                                         | 2138                      | 00/04/0005     | 0.00    |
|           |                                         | 205CFL0007                | 02 / 01 / 2005 | 3192.87 |
|           |                                         | 205CFL0071                | 02 / 01 / 2005 | 3192.87 |
| 00000484  |                                         |                           |                | 0.00    |
|           |                                         |                           | 07/40/00/1     | 0.00    |
|           | Computer, LAPTOP MFMDT01                | 0IKYA03144                | 07 / 13 / 2011 | 0.00    |
| 00000490  |                                         | CB09931                   | 07 / 19 / 2011 | 600.00  |
|           | Leaf Blower                             | 101100711                 | 08 / 18 / 2011 | 327.55  |
|           | RADIO, PORTABLE                         | 205CFL0088                |                | 3192.87 |
|           | RADIO, PORTABLE                         | 205CFL0073                | 02/01/2005     | 3192.87 |
|           | Computer, LAPTOP, MFMDT05               | 0KKYA12547                | 10 / 04 / 2011 | 3200.00 |
|           | Computer, LAPTOP MFMDT02                | 1GKYA65837                | 10 / 04 / 2011 | 0.00    |
|           | Computer, LAPTOP MFMDT03                | 1AKYA28212                | 10 / 04 / 2011 | 0.00    |
|           | Computer,                               | 1CKYA50883                | 10 / 21 / 2011 | 3200.00 |
| 00000498  |                                         | LSQF990643L               | 11 / 01 / 2011 | 0.00    |
| 00000499  |                                         | 15562                     | 11 / 01 / 2011 |         |
|           | RADIO, PORTABLE                         | 205CFL0000                | 02 / 01 / 2005 | 3192.87 |
|           | RADIO, PORTABLE                         | 205CFL0013                | 02 / 01 / 2005 | 3192.87 |
| 00000508  | Defib                                   | B10E 00166                |                | 0.00    |
| 00000509  | MSA MULTI GAS DETECTOR                  | A3-6261                   |                | 0.00    |
| 00000510  | SCBA 25-1                               | 200275-02 /115S0951002381 | 12 / 23 / 2009 | 4046.36 |
| 00000511  | SCBA 25-2                               | 00089295 / 115S0951002384 | 12 / 23 / 2009 | 4046.36 |
| 00000513  | RADIO, PORTABLE                         | 205CFL0018                |                | 0.00    |
| 00000514  | MAST PANTS                              |                           |                |         |
| 00000516  | SABA (Supplied Air Breathing Apparatus) |                           |                | 0.00    |
| 00000517  | SABA (Supplied Air Breathing Apparatus) |                           |                | 0.00    |
|           | SABA (Supplied Air Breathing Apparatus) |                           |                | 0.00    |
|           | SABA (Supplied Air Breathing Apparatus) |                           |                | 0.00    |
|           | Demolition Hammer                       | 302715                    |                | 0.00    |
|           | Rotary Hammer                           | 307290                    |                | 0.00    |
|           | WATER VACUUM                            | PLNP0009                  |                | 0.00    |
|           | CHAINSAW                                | 280998960                 |                |         |
|           | VACUUM, WATER                           | PGNP0013                  | 11 / 10 / 2006 | 1328 78 |
|           | CUTTERS AMKUS -                         |                           |                | 0.00    |
| 00000530  |                                         |                           |                | 0.00    |
|           | STAIRMASTER                             | 20000050427041            | 04 / 20 / 2005 |         |
|           | POWER PLANT AMKUS                       | 05041968                  | 05 / 06 / 2005 |         |
|           | SCBA RIT PAK                            | 50800057Q                 | 09 / 08 / 2005 |         |
|           | Computer, LAPTOP HAZMAT                 | 8EKSA38202                | 03/00/2005     | 0.00    |
|           | FAN - HONDA GAS POWERED                 |                           |                | 0.00    |
|           | MANIFOLD                                |                           |                |         |
|           | Computer, LAPTOP                        |                           |                | 0.00    |
|           | MANIFOLD                                | HN87RH1                   |                | 2230.83 |
|           | Pulse Oximeter                          | SCFD# 12<br>470351218     |                | 0.00    |
| 000000000 |                                         | 470301210                 | 07 / 17 / 2007 | 330.20  |

| 00000682         FAN - HONDA GAS POWERED         000000000000000000000000000000000000                                                                                                                                                                                                                                                                                                                                                                                                                                                                                                                                                                                                                                                                                                                                                                                                                                                                                                                                                                                                                                                                                                                                                                                                                                                                                | 00000560 | SCBA 29-2         | 200438-01              | 12 / 23 / 2009 | 4046.36  |
|----------------------------------------------------------------------------------------------------------------------------------------------------------------------------------------------------------------------------------------------------------------------------------------------------------------------------------------------------------------------------------------------------------------------------------------------------------------------------------------------------------------------------------------------------------------------------------------------------------------------------------------------------------------------------------------------------------------------------------------------------------------------------------------------------------------------------------------------------------------------------------------------------------------------------------------------------------------------------------------------------------------------------------------------------------------------------------------------------------------------------------------------------------------------------------------------------------------------------------------------------------------------------------------------------------------------------------------------------------------------|----------|-------------------|------------------------|----------------|----------|
| 00000572         AIR SUPPLY ASSEMBLY         06 / 10 / 2001         735.25           00000573         CAMERA, SNAKE         C/ND 54         11 / 02 / 2003         399.00           00000575         BAG, RESCUE AIR LIFT         D5 / 14 / 2002         0.00           00000575         BAG, RESCUE AIR LIFT         05 / 14 / 2002         0.00           00000575         BAG, RESCUE AIR LIFT         05 / 14 / 2002         0.00           00000577         FAN -HONDA GAS POWERED         0.00         0.00           00000589         SAW - K12         080600195         0.00         0.00           00000591         EZ-10         075812         07 / 12 / 2011         250.00           00000592         PROJECTOR         086K649AAAAAC0103         09 / 06 / 207         774.57           00000592         PROJECTOR         055K649AAAAAC0543         09 / 06 / 207         774.57           00000693         PROJECTOR         086K649AAAAAC0543         09 / 06 / 207         774.57           00000691         HELMET COMM SYSTEM - HZMT         0.00         0.00         0.00           00000692         PROJECTOR         086K649AAAAC0543         09 / 06 / 207         774.57           00000692         PROJECTOR         086K649AAAAC0543         09 / 06 /                                                                                  |          |                   |                        | 127 207 2000   |          |
| 00000573         CAMERA, SNAKE         C/NO 54         11 / 02 / 2006         399.00           00000574         BAG, RESCUE AIR LIFT         05 / 14 / 2002         0.00           00000576         BAG, RESCUE AIR LIFT         05 / 14 / 2002         0.00           00000576         BAG, RESCUE AIR LIFT         05 / 14 / 2002         0.00           00000576         BAG, RESCUE AIR LIFT         05 / 14 / 2002         0.00           00000588         POWER UNIT, EXTRICATION         DPU3100635         12 / 11 / 2008         7812.00           00000590         SAW, CHAIN         27189103         06 / 11 / 2007         585.90           00000592         PROJECTOR         086K649AAAAC0103         09 / 06 / 2007         774.57           00000592         Desk, Chenry (Asst FM)         0.00         0.00         0.00         0.00           00000592         Desk, Chenry (Asst FM)         0.00         0.00         0.00         0.00           00000594         Computer, Laptop         OJSVWM         01 / 18 / 2010         0.00         0.00           00000602         HELMET COMM SYSTEM - HZMT         0.00         0.00         0.00         0.00         0.00         0.00         0.00         0.00         0.00         0.00         0.00                                                                                       |          |                   |                        | 08 / 10 / 2004 |          |
| 00000574         BAG, RESCUE AIR LIFT         05 / 14 / 2002         0.00           00000575         BAG, RESCUE AIR LIFT         05 / 14 / 2002         0.00           00000576         BAG, RESCUE AIR LIFT         05 / 14 / 2002         0.00           00000587         FAN -HONDA GAS POWERED         0.00         0.00           00000589         SAW - K12         080600195         0.01         0.00           00000591         EZ-10         075812         07 / 12 / 2011         255.00           00000594         EZ-10         075812         07 / 12 / 2011         250.00           00000594         Desk, Cherry (Asst FM)         0.00         0.00         0.00         0.00           00000694         Desk, Cherry (Asst FM)         0.11 / 18 / 2010         0.00         0.00         0.00           000006051         HELMET COMM SYSTEM - HZMT         0.00         0.00         0.00         0.00           00000602         PROJECTOR         086K649AAAAC0543         09 / 06 / 2007         74.57           00000603         PROJECTOR         086K649AAAAC0543         09 / 06 / 2007         74.57           00000602         PROJECTOR         086K649AAAAC0543         09 / 06 / 2007         74.57           000000603 <td< td=""><td></td><td></td><td>C/NO 54</td><td></td><td></td></td<>                                      |          |                   | C/NO 54                |                |          |
| 00000757         IBAG; RESCUE AIR LIFT         05 / 14 / 2002         0.00           00000576         IBAG; RESCUE AIR LIFT         05 / 14 / 2002         0.00           00000577         FAN -HONDA GAS POWERED         0.00         0.00           00000588         POWER UNIT, EXTRICATION         DPU3100635         12 / 11 / 2008         7812.00           00000589         SAW - K12         080600195         0.00         0.00           00000590         SAW - K12         080600195         0.7 / 12 / 2011         250.00           00000592         PROJECTOR         086K649AAAAAC0103         09 / 06 / 2007         774.57           00000592         Computer, Laptop         OJSVWM         0.1 / 18 / 2010         0.00           00000600         HELMET COMM SYSTEM - HZMT         0.00         0.00         0.00           00000602         HELMET COMM SYSTEM - HZMT         0.00         0.00         0.00           00000602         HELMET COMM SYSTEM - HZMT         0.00         0.00         0.00           00000621         RAM - AMKUS         0.00         0.00         0.00         0.00           00000621         REAMT - JAWS         0.130         0.00         0.00         0.00         0.00         0.00         0.00                                                                                                      |          |                   |                        |                |          |
| 00000767         BAGS, RESCUE AIR LIFT         05/14/2002         0.00           00000577         BAGS, RESCUE AIR LIFT         0.00         0.00           00000576         BAGS, RAH-KONDA GAS POWERD         0.00         0.00           00000588         POWER UNIT, EXTRICATION         DPU3100635         12 / 11 / 2008         7812.00           00000599         BAW - K12         060600195         0.00         178510         06 / 11 / 2007         7851.00           000000591         EZ-10         075812         07 / 12 / 2011         250.00         0.00           000000594         Desk, Cherry (Asst FM)         0.00         0.00         0.00         0.00         0.00         0.00         0.00         0.00         0.00         0.00         0.00         0.00         0.00         0.00         0.00         0.00         0.00         0.00         0.00         0.00         0.00         0.00         0.00         0.00         0.00         0.00         0.00         0.00         0.00         0.00         0.00         0.00         0.00         0.00         0.00         0.00         0.00         0.00         0.00         0.00         0.00         0.00         0.00         0.00         0.00         0.00         0.00<                                                                                                  |          |                   |                        |                |          |
| 00000577         FAN -HONDA GAS POWERED         0.00           00000588         SAW - K12         080600195         12 / 11 / 2008           00000590         SAW - K12         080600195         0.01           00000591         SAW - K12         080600195         0.01           00000590         SAW - K12         080660195         0.01           00000591         DEX. Charry (Asst FM)         07 / 12 / 2011         250.00           00000592         PROJECTOR         086K649AAAAAC0103         09 / 06 / 2007         774.57           00000593         Computer, Laptop         OJ5VWM         01 / 18 / 2010         0.00           00000601         HELMET COMM SYSTEM - HZMT         0.00         0.00           00000602         GRUJECTOR         086K649AAAAC0543         09 / 06 / 2007         774.57           00000603         Computer, Desktop         698MFQ1         0.00         0.00           00000612         RAM - AMKUS         0.00         0.00         0.00           00000621         POWER PLANT - JAWS - OLD         344133         0.00         0.00           00000622         FAM - MKUS         0.00         0.00         0.00         0.00         0.00           00000623         SAW, CHAIL                                                                                                                          |          |                   |                        |                |          |
| 00000588         POWER UNIT, EXTRICATION         PPU310635         12 / 11 / 2008         7812 00           00000589         SAW, K12         06000195         0.00           00000591         EZ-10         075612         07 / 12 / 2011         255.00           00000592         Desk, Chary (Ast FM)         076612         07 / 06 / 2007         774.57           00000594         Desk, Charry (Ast FM)         0.00         0.00         0.00           00000594         Desk, Charry (Ast FM)         0.00         0.00         0.00           00000594         Desk, Charry (Ast FM)         0.00         0.00         0.00         0.00         0.00         0.00         0.00         0.00         0.00         0.00         0.00         0.00         0.00         0.00         0.00         0.00         0.00         0.00         0.00         0.00         0.00         0.00         0.00         0.00         0.00         0.00         0.00         0.00         0.00         0.00         0.00         0.00         0.00         0.00         0.00         0.00         0.00         0.00         0.00         0.00         0.00         0.00         0.00         0.00         0.00         0.00         0.00         0.00         0.                                                                                                           |          |                   |                        | 0071472002     |          |
| 00000589         SAW. K12         00000195         0.00           00000590         SAW, CHAIN         271889103         06 / 11 / 2007         585.90           00000591         EZ-10         0.75612         07 / 12 / 2011         250.00           00000592         PROJECTOR         088K649AAAAC0103         09 / 06 / 2007         774.57           00000598         Computer, Laptop         OJ5VWM         01 / 18 / 2010         0.00           00000600         HELMET COMM SYSTEM - HZMT         0.00         0.00           00000601         HELMET COMM SYSTEM - HZMT         0.00         0.00           00000602         Gonguter, Desktop         69RMFQ1         0.00         0.00           00000603         Computer, Desktop         69RMFQ1         0.00         0.00           00000612         RAM - AMKUS         0.10         0.00         0.00           00000621         POWER PLANT - JAWS - OLD         344133         0.00         0.00           00000627         BAG, RESCUE AIR LIFT - LARGE         0.00         0.00         0.00         0.00           00000628         SAW - STHIL         0.00         0.00         0.00         0.00         0.00         0.00         0.00         0.00         0.00                                                                                                                       |          |                   | DPU3100635             | 12/11/2008     |          |
| 00000590         SAW, CHAIN         27189103         06/11/2007         F85.90           00000591         EZ-10         075812         07/12/2011         250.00           00000592         PROJECTOR         086K649AAAAAC0103         09/06/2007         774.57           00000592         Desk, Cherry (Asst FM)         0.00         0.00           00000600         HELMET COMM SYSTEM - HZMT         0.00         0.00           00000601         HELMET COMM SYSTEM - HZMT         0.00         0.00           00000602         HELMET COMM SYSTEM - HZMT         0.00         0.00           00000603         PROJECTOR         086K649AAAAAC0543         09 / 06 / 2007         774.57           00000612         RAM - AMKUS         0.00         0.00         0.00         0.00           00000612         RAM - AMKUS         0.130         0.00         0.00         0.00         0.00         0.00         0.00         0.00         0.000         0.00         0.00         0.00         0.00         0.00         0.00         0.00         0.00         0.00         0.00         0.00         0.00         0.00         0.00         0.00         0.00         0.00         0.00         0.00         0.00         0.00         0.                                                                                                                 |          |                   |                        | 1271172000     |          |
| 00000591         EZ-10         075812         07/12/2011         250.00           00000592         PROJECTOR         086K649AAAAAC0103         09/66/2007         774.57           00000594         Desk, Cherry (Asst FM)         0.00         0.00         0.00         0.00         0.00         0.00         0.00         0.00         0.00         0.00         0.00         0.00         0.00         0.00         0.00         0.00         0.00         0.00         0.00         0.00         0.00         0.00         0.00         0.00         0.00         0.00         0.00         0.00         0.00         0.00         0.00         0.00         0.00         0.00         0.00         0.00         0.00         0.00         0.00         0.00         0.00         0.00         0.00         0.00         0.00         0.00         0.00         0.00         0.00         0.00         0.00         0.00         0.00         0.00         0.00         0.00         0.00         0.00         0.00         0.00         0.00         0.00         0.00         0.00         0.00         0.00         0.00         0.00         0.00         0.00         0.00         0.00         0.00         0.00         0.00         0.00                                                                                                               |          |                   |                        | 06/11/2007     |          |
| 00000592         PROJECTOR         086K649AAAAAC0103         09 / 06 / 2007         774.57           00000594         Desk, Cherry (Asst FM)         0.00         0.00           00000582         Computer, Laptop         0.07         0.00           00000600         HELMET COMM SYSTEM - HZMT         0.00         0.00           00000601         HELMET COMM SYSTEM - HZMT         0.00         0.00           00000602         MELMET COMM SYSTEM - HZMT         0.00         0.00           00000603         PROJECTOR         086K649AAAAAC0543         09 / 06 / 2007         774.57           00000612         RAM - AMKUS         0.00         0.00         0.00         0.00         0.00         0.00         0.00         0.00         0.00         0.00         0.00         0.00         0.00         0.00         0.00         0.00         0.00         0.00         0.00         0.00         0.00         0.00         0.00         0.00         0.00         0.00         0.00         0.00         0.00         0.00         0.00         0.00         0.00         0.00         0.00         0.00         0.00         0.00         0.00         0.00         0.00         0.00         0.00         0.00         0.00         0.00                                                                                                          |          |                   |                        |                |          |
| 00000594         Desk, Cherry (Asst FM)         0.00           00000509         Computer, Laptop         OJ5VWM         01 / 18 / 2010         0.00           00000600         HELMET COMM SYSTEM - HZMT         0.00         0.00           00000601         HELMET COMM SYSTEM - HZMT         0.00           00000602         PROJECTOR         086K649AAAAAC0543         09 / 06 / 2007         774.57           00000601         RAM - AMKUS         0.00         0.00         0.00         0.00           00000617         POWER PLANT - JAWS - OLD         344133         0.00         0.00           00000627         RAG, RESCUE AIR LIFT - LARGE         0.00         0.00         0.00         0.00           00000627         SAW, CHAIN         5450630         0.00         0.00         0.00         0.00         0.00         0.00         0.00         0.00         0.00         0.00         0.00         0.00         0.00         0.00         0.00         0.00         0.00         0.00         0.00         0.00         0.00         0.00         0.00         0.00         0.00         0.00         0.00         0.00         0.00         0.00         0.00         0.00         0.00         0.00         0.00         0.00                                                                                                              |          |                   |                        |                |          |
| 00000598         Computer, Laptop         OJ5VWM         01 / 18 / 2010         0.00           00000600         HELMET COMM SYSTEM - HZMT         0.00           00000601         HELMET COMM SYSTEM - HZMT         0.00           00000602         HELMET COMM SYSTEM - HZMT         0.00           00000602         ROJECTOR         086K649AAAAAC0543         09 / 06 / 2007         774.57           00000601         FROJECTOR         080RFQ1         0.00         0.00           00000612         RAM - AMKUS         0.00         0.00         0.00           00000612         RAM - AMKUS         0.00         0.00         0.00         0.00         0.00         0.00         0.00         0.00         0.00         0.00         0.00         0.00         0.00         0.00         0.00         0.00         0.00         0.00         0.00         0.00         0.00         0.00         0.00         0.00         0.00         0.00         0.00         0.00         0.00         0.00         0.00         0.00         0.00         0.00         0.00         0.00         0.00         0.00         0.00         0.00         0.00         0.00         0.00         0.00         0.00         0.00         0.00         0.00                                                                                                                   |          |                   | 0001004974747400105    | 0970072007     |          |
| 00000600         HELMET COMM SYSTEM - HZMT         0.00           00000601         HELMET COMM SYSTEM - HZMT         0.00           00000603         PROJECTOR         086K649AAAAC0543         09 / 06 / 2007         774.57           00000604         RAM - AMKUS         0.00         0.00         0.00           00000607         RAM - AMKUS         0.00         0.00           00000617         POWER PLANT - JAWS - OLD         344133         0.00           00000622         RAG. RESCUE AIR LIFT - LARGE         0.00         0.00           00000623         SAW - STHIL         0.00         0.00           00000624         RAG. RESCUE AIR LIFT - LARGE         0.00         0.00           00000625         SAW - STHIL         0.00         0.00           00000636         POWER UNIT - HOLMATRO         DPU3100625         0.00           00000637         Computer,         FXKG9P1         0.00           00000646         PID         SK310-003220         0.00           00000655         PULSEOX         700422278         0.00           00000666         PULSEOX         700422278         0.00           00000666         Stargen Thermometer         A283773         0.4 / 01 / 2012         450.00                                                                                                                                     |          |                   |                        | 01/18/2010     |          |
| 00000601         HELMET COMM SYSTEM - HZMT         0.00           00000602         HELMET COMM SYSTEM - HZMT         0.00           00000603         PROJECTOR         086K649AAAAAC0543         09 / 06 / 2007 77.4 57           00000609         Computer, Desktop         69RMFQ1         0.00           00000612         RAM - AMKUS         0.00           00000617         POWER PLANT - JAWS - OLD         344133         0.00           00000627         BAG, RESCUE AIR LIFT - LARGE         0.00         0.00           00000628         SAW, STHIL         0.00         0.00           00000638         POWER VINIT - HOLMATRO         DPU31000625         0.00           00000649         TREADMILL         AA67G31080025         02 / 11 / 2010         2558.81           00000656         PULSECX         T00422278         0.00         0.00           00000666         PULSECX         T00422278         0.00         0.00           00000666         PULSECXIMITER         703146032         0.00         0.00           00000666         Exergen Thermometer         A283773         04 / 01 / 2012         450.00           00000666         Exergen Thermometer         A283773         04 / 01 / 2012         450.00           <                                                                                                                |          |                   |                        | 0171072010     |          |
| 00000602         HELMET COMM SYSTEM - HZMT         0.00           00000603         PROJECTOR         086K649AAAAAC0543         09 / 06 / 2007         774.57           00000603         RAM - AMKUS         0.00         0.00           00000612         RAM - AMKUS         0.00           00000613         POWE PLANT - JAWS - OLD         344133         0.00           00000614         POWE RPLANT - JAWS - OLD         344133         0.00           00000622         PROJECTOR         082G628AAACSS0677         12 / 13 / 2006         867.99           00000623         SAW - STHIL         0.00         0.00         0.00           00000635         SAW, CHAIN         5450630         0.00         0.00           00000646         PID         SK310-003220         0.00         0.00           00000645         FULSEOX         700422278         0.00         0.00           00000665         FULSEOX         700422278         0.00         0.00         0.00           00000661         Sim-Man Training Manikin         200442110001         04 / 02 / 2012         2535.81           00000665         Evergen Thermometer         A28373         04 / 01 / 2012         250.00           00000666         Evergen Thermometer<                                                                                                                     |          |                   |                        |                |          |
| 00000603         PROJECTOR         086K649AAAAAC0543         09 / 06 / 2007         774.57           00000612         Computer, Desktop         69RMFQ1         0.00           00000617         POWER PLANT - JAWS - OLD         344133         0.00           00000618         POWER PLANT - JAWS         0130         0.00           00000627         BAG, RESCUE AIR LIFT - LARGE         0.00         0.00           00000628         SAW, - STHIL         0.00         0.00           00000637         Computer,         FXKG9P1         0.00           00000649         POWER UNIT - HOLMATRO         DPU31000625         0.00           000006649         PID         SK31-0.03220         0.00           00000665         ELLIPTCAL CROSSTRAINER         AA772L05060088         04 / 02 / 2007         4990.17           00000666         PULSEOX         704422278         0.00         0.00           00000666         FULSEOX         70442273         04 / 01 / 2012         450.00           00000666         ELUPTCAL CROSSTRAINER         A283773         04 / 01 / 2012         450.00           00000666         ELUPTCAL CROSSTRAINER         A283773         04 / 01 / 2012         450.00           00000666         ELUPTCAL CROSSTRAINER <td></td> <td></td> <td></td> <td></td> <td></td>                                                     |          |                   |                        |                |          |
| 00000609         Computer, Desktop         69RMFQ1         0.00           00000612         RAM - AMKUS         0.00           00000613         POWER PLANT - JAWS - OLD         344133         0.00           00000614         POWER PLANT - JAWS - OLD         344133         0.00           00000621         RAM - AMKUS         0.00         0.00           00000622         PROJECTOR         082G628AACSS0677         12 / 13 / 2006         867.99           00000623         SAW, STHIL         0.00         0.00         0.00           00000623         SAW, CHAIN         5450630         0.00         0.00           00000637         Computer,         FXKG9P1         0.00         0.00           00000640         PID         SK310-003220         0.00         0.00           00000650         ELLIPTCAL CROSSTRAINER         AA72L0506098         04 / 02 / 2007         4990.17           000006651         PULSEOXIMITER         700422278         0.00         0.00           00000661         Sim-Man Training Manikin         200M42110001         04 / 02 / 2007         4990.17           00000665         PULSEOXIMITER         703428773         04 / 01 / 2012         450.00           000006661         Kergen Therm                                                                                                                     |          |                   | 086K6404 4 4 4 6 05 43 | 00/06/0007     |          |
| 00000612         RAM - AMKUS         0.00           00000617         POWER PLANT - JAWS - OLD         344133         0.00           00000618         POWERPLANT - JAWS         0130         0.00           00000622         PROJECTOR         082G628AAACSS0677         12 / 13 / 2006         867.99           00000623         BAG, RESCUE AIR LIFT - LARGE         0.00         0.00           00000635         SAW, CHAIN         5450630         0.00           00000636         POWERP UNIT - HOLMATRO         DPU31000625         0.00           00000646         PID         SK310-003220         0.00           00000647         Computer,         FKKG9P1         0.00           00000655         PULSEOX         700422278         0.00           00000664         FULSEOXIMITER         703146032         0.00           00000664         Exergen Thermometer         A283773         04 / 01 / 2012         251.15           00000664         Exergen Thermometer         A283750         04 / 01 / 2012         450.00           00000666         Exergen Thermometer         A283750         04 / 01 / 2012         450.00           00000666         Exergen Thermometer         A283789         04 / 01 / 2012         450.00                                                                                                                       |          |                   |                        | 09/06/2007     |          |
| 00000617         POWER PLANT - JAWS - OLD         344133         0.00           00000618         POWERPLANT - JAWS         0130         0.00           00000627         BAG, RESCUE AIR LIFT - LARGE         0.00           00000628         SAW - STHIL         0.00           00000629         SAW, STHIL         0.00           00000620         SAW, CHAIN         5450630         0.00           00000637         Computer, INCLANTO         DPU31000625         0.00           00000649         IPID         SK310-003220         0.00           00000640         PID         SK310-003220         0.00           00000640         FULSEOX         700422278         0.00           00000655         PULSEOX         700422278         0.00           00000664         Isergen Thermometer         A283773         04 / 01 / 2012         251.55           00000665         Ewergen Thermometer         A283773         04 / 01 / 2012         450.00           000006664         Exergen Thermometer         A283789         04 / 01 / 2012         450.00           000006664         Exergen Thermometer         A283789         04 / 01 / 2012         450.00           00000667         Exergen Thermometer         A283789                                                                                                                               |          |                   |                        |                |          |
| 00000618         POWERPLANT - JAWS         0130         0.00           00000622         PROJECTOR         082G628AAACSS0677         12 / 13 / 2006         867.99           00000629         SAW - STHIL         0.00         0.00           00000635         SAW, CHAIN         5450630         0.00           00000636         POWER UNIT - HOLMATRO         DPU31000625         0.00           00000646         PID         SK310-003220         0.00           00000655         PLIPTCAL CROSSTRAINER         AA67G31080025         02 / 11 / 2010         253.81           00000656         PLISEOXIMITER         700422278         0.00         0.00           00000666         PULSEOXIMITER         703146032         0.00         0.00           00000667         Sim-Man Training Manikin         200M42110001         04 / 23 / 2012         7000.00           00000666         Exergen Thermometer         A283773         04 / 01 / 2012         450.00           00000667         Exergen Thermometer         A283750         04 / 01 / 2012         450.00           00000667         Exergen Thermometer         A283789         04 / 01 / 2012         450.00           00000668         Exergen Thermometer         A283789         04 / 01 / 2012         <                                                                                       |          |                   | 244122                 |                |          |
| 00000622         PROJECTOR         082G628AAACSS0677         12 / 13 / 2006         867.99           00000627         BAG, RESCUE AIR LIFT - LARGE         0.00           00000639         SAW - STHIL         0.00           00000639         SAW - STHIL         0.00           00000636         POWER UNIT - HOLMATRO         DPU31000625         0.00           00000646         PID         SK310-003220         0.00           00000650         ELLIPTCAL CROSSTRAINER         AA67G31080025         02 / 11 / 2010         2535.81           000006650         PULSEOX         700422278         0.00         0.00           000006661         Sim-Man Training Manikin         200M42110001         04 / 23 / 2012         7000.00           000006651         Exergen Thermometer         A283750         04 / 01 / 2012         450.00           000006661         Exergen Thermometer         A283750         04 / 01 / 2012         450.00           000006661         Exergen Thermometer         A283789         04 / 01 / 2012         450.00           000006661         Exergen Thermometer         A283789         04 / 01 / 2012         450.00           000006671         Simman Control Box         3011         04 / 23 / 2012         2300.00                                                                                                |          |                   |                        |                |          |
| 00000627         BAG, RESCUE AIR LIFT - LARGE         0.00           00000629         SAW - STHIL         0.00           00000635         SAW, CHAIN         5450630         0.00           00000637         Computer,         DPU31000625         0.00           00000637         Computer,         FXKG9P1         0.00           00000640         PID         SK310-003220         0.00           00000655         ELLIPTCAL CROSSTRAINER         AA67G31080025         02/11 / 2010         2535.81           00000656         PULSEOX         700422278         0.00         0.00           00000663         Sim-Man Training Manikin         200M42110001         04 / 02 / 2007         4990.17           00000661         Sim-Man Training Manikin         200M42110001         04 / 23 / 2012         7000.00           00000666         Exergen Thermometer         A283773         04 / 01 / 2012         450.00           00000666         Exergen Thermometer         A283789         04 / 01 / 2012         450.00           00000667         Simman Control Box         3011         04 / 23 / 2012         700.00           00000667         Simman Control Box         3011         04 / 23 / 2012         2300.00           000000671         Si                                                                                                   |          |                   |                        | 40/40/0000     |          |
| 00000629         SAW - STHIL         0.00           00000635         SAW, CHAIN         5450630         0.00           00000636         POWER UNIT - HOLMATRO         DPU31000625         0.00           00000637         Computer,         FXKG9P1         0.00           00000646         PID         SK310-003220         0.00           00000651         TREADMILL         AA67G31080025         02 / 11 / 2010         2535.81           00000655         PULSEOX         700422278         0.00         0.00           00000656         PULSEOXIMITER         703146032         0.00         0.00           00000661         Sim-Man Training Manikin         200M42110001         04 / 23 / 2012         2511.55           00000662         Lawn Mower, Riding         161411A002033         03 / 13 / 2012         2511.55           00000663         Exergen Thermometer         A283750         04 / 01 / 2012         450.00           00000663         Exergen Thermometer         A283789         04 / 01 / 2012         450.00           00000664         Exergen Thermometer         A283789         04 / 01 / 2012         450.00           00000665         Simman Control Box         3011         04 / 23 / 2012         2300.00                                                                                                                  |          |                   | 082G628AAACSS0677      | 12/13/2006     |          |
| 00000635         SAW, CHAIN         5450630         0.00           00000636         POWER UNIT - HOLMATRO         DPU31000625         0.00           00000637         Computer,         FXKG9P1         0.00           00000649         TREADMILL         AA67G31080025         02 / 11 / 2010         2535.81           00000650         ELLIPTCAL CROSSTRAINER         AAA72L05060098         04 / 02 / 2007         4990.17           00000655         PULSEOX         700422278         0.00         0.00           00000661         Sim-Man Training Manikin         200M42110001         04 / 23 / 2012         7000.00           00000663         Lexregen Thermometer         A283773         04 / 01 / 2012         450.00           00000665         Exergen Thermometer         A283750         04 / 01 / 2012         450.00           00000665         Exergen Thermometer         A283789         04 / 01 / 2012         450.00           00000668         Exergen Thermometer         A283789         04 / 01 / 2012         450.00           00000669         Sim-Man Training Manikin         200M42110002         04 / 01 / 2012         450.00           00000667         Simman Control Box         3011         04 / 23 / 2012         7000.00           00000671                                                                               |          |                   |                        |                |          |
| 00000636         POWER UNIT - HOLMATRO         DPU31000625         0.00           00000637         Computer,         FXKG9P1         0.00           00000646         PID         SK310-003220         0.00           00000646         PID         AA67G31080025         02 / 11 / 2010         2535.81           00000650         ELLIPTCAL CROSSTRAINER         AA72L05060098         04 / 02 / 2007         4990.17           00000655         PULSEOX         700422278         0.00         0.00           000006661         Sim-Man Training Manikin         200M42110001         04 / 23 / 2012         7000.00           000006651         Lawn Mower, Riding         161411A002033         03 / 13 / 2012         2511.55           000006661         Exergen Thermometer         A283773         04 / 01 / 2012         450.00           000006665         Exergen Thermometer         A283789         04 / 01 / 2012         450.00           00000668         Exergen Thermometer         A283789         04 / 01 / 2012         450.00           00000667         Sim-Man Training Manikin         200M42110002         04 / 23 / 2012         7000.00           00000670         Sim-Man Training Manikin         200M42110002         04 / 23 / 2012         2300.00 <td< td=""><td></td><td></td><td>5450000</td><td></td><td></td></td<>             |          |                   | 5450000                |                |          |
| 00000637         Computer,         FXKG9P1         0.00           00000646         PID         SK310-003220         0.00           00000649         TREADMILL         AA67G31080025         02 / 11 / 2010         2535.81           00000650         ELLIPTCAL CROSSTRAINER         AA72L05060098         04 / 02 / 2007         4990.17           00000656         PULSEOX         700422278         0.00           00000661         Sim-Man Training Manikin         200M42110001         04 / 23 / 2012         7000.00           00000663         Lawn Mower, Riding         161411A002033         03 / 13 / 2012         2511.55           00000664         Exergen Thermometer         A283773         04 / 01 / 2012         450.00           00000667         Exergen Thermometer         A283750         04 / 01 / 2012         450.00           00000668         Exergen Thermometer         A283789         04 / 01 / 2012         450.00           00000667         Sim-Gan Training Manikin         200M42110002         04 / 021         215.00           00000670         Sim-Man Training Manikin         200M42110002         04 / 01 / 2012         450.00           00000671         Simman Control Box         3011         04 / 23 / 2012         200.00           000                                                                         |          |                   |                        |                |          |
| 00000646         PID         SK310-003220         0.00           00000649         TREADMILL         AA67G31080025         02 / 11 / 2010         2535.81           00000650         ELLIPTCAL CROSSTRAINER         AA72L05060098         04 / 02 / 2007         4990.17           00000655         PULSEOX         70042278         0.00         0.00           00000666         FULSEOXIMITER         703146032         0.00         0.00           00000661         Sim-Man Training Manikin         200M42110001         04 / 23 / 2012         700.00           00000663         Lawn Mower, Riding         161411A002033         03 / 13 / 2012         2511.55           00000664         Exergen Thermometer         A283773         04 / 01 / 2012         450.00           00000667         Exergen Thermometer         A283750         04 / 01 / 2012         450.00           00000667         Exergen Thermometer         A283789         04 / 01 / 2012         450.00           00000667         Sim-Man Training Manikin         200M42110002         04 / 23 / 2012         700.00           00000670         Simman Control Box         3011         04 / 23 / 2012         2300.00           00000671         Simman Control Box         3011         04 / 23 / 2012         2300.                                                                 |          |                   |                        |                |          |
| 00000649         TREADMILL         AA67G31080025         02 / 11 / 2010         2535.81           00000650         ELLIPTCAL CROSSTRAINER         AA72L05060098         04 / 02 / 2007         4990.17           00000655         PULSEOX         700422278         0.00           00000661         Sim-Man Training Manikin         200M42110001         04 / 23 / 2012         7000.00           00000661         Lawn Mower, Riding         161411A002033         03 / 13 / 2012         2511.55           00000664         Exergen Thermometer         A283773         04 / 01 / 2012         450.00           00000665         Exergen Thermometer         A283750         04 / 01 / 2012         450.00           00000667         Exergen Thermometer         A283789         04 / 01 / 2012         450.00           00000668         Exergen Thermometer         A283789         04 / 01 / 2012         450.00           00000670         Sim-Man Training Manikin         200M42110002         04 / 23 / 2012         2300.00           00000672         Simman Control Box         3011         04 / 23 / 2012         2300.00           00000673         Computer, Ipad-Laptop         DMPHHC5EDJ8V         04 / 11 / 2012         675.49           00000674         Printer Copier         U62997K1J87392                                               |          |                   |                        |                |          |
| 00000650         ELLIPTCAL CROSSTRAINER         AA72L05060098         04 / 02 / 2007         4990.17           00000655         PULSEOX         700422278         0.00           00000661         Sim-Man Training Manikin         200M42110001         04 / 23 / 2012         700.00           00000663         Lawn Mower, Riding         161411A002033         03 / 13 / 2012         2511.55           00000664         Exergen Thermometer         A283773         04 / 01 / 2012         450.00           00000665         Exergen Thermometer         A283750         04 / 01 / 2012         450.00           00000666         Exergen Thermometer         A283789         04 / 01 / 2012         450.00           00000667         Exergen Thermometer         A283789         04 / 01 / 2012         450.00           00000670         Sim-Man Training Manikin         200M42110002         04 / 23 / 2012         7000.00           00000670         Simman Control Box         3011         04 / 23 / 2012         2300.00           00000673         Computer, Ipad-Laptop         DMPHHC5EDJ8V         04 / 16 / 2012         699.00           00000674         Printer Copier         U62997K1J873921         0.00         0.00           00000675         Fire Extinguisher Training System         07                                               |          |                   |                        |                |          |
| 00000655         PULSEOX         700422278         0.00           00000656         PULSEOXIMITER         703146032         0.00           00000661         Sim-Man Training Manikin         200M42110001         04 / 23 / 2012         7000.00           00000663         Lawn Mower, Riding         161411A002033         03 / 13 / 2012         2511.55           00000664         Exergen Thermometer         A283773         04 / 01 / 2012         450.00           00000665         Exergen Thermometer         A283750         04 / 01 / 2012         450.00           00000667         Exergen Thermometer         A283750         04 / 01 / 2012         450.00           00000668         Exergen Thermometer         A283789         04 / 01 / 2012         450.00           00000667         Simman Control Box         3011         04 / 23 / 2012         7000.00           00000671         Simman Control Box         3011         04 / 23 / 2012         2300.00           00000673         Computer, Ipad-Laptop         DMPHHC5EDJ8V         04 / 16 / 2012         699.00           00000674         Printer Copier         U62997K1J873921         0.00         0.00           00000675         Chainsaw         289893116         06 / 12 / 2012         675.49 <tr< td=""><td></td><td></td><td></td><td></td><td></td></tr<>                |          |                   |                        |                |          |
| 00000656         PULSEOXIMITER         703146032         0.00           00000661         Sim-Man Training Manikin         200M42110001         04 / 23 / 2012         7000.00           00000663         Lawn Mower, Riding         161411A002033         03 / 13 / 2012         2511.55           00000664         Exergen Thermometer         A283773         04 / 01 / 2012         450.00           00000665         Exergen Thermometer         A283750         04 / 01 / 2012         450.00           00000668         Exergen Thermometer         A283750         04 / 01 / 2012         450.00           00000668         Exergen Thermometer         A281934         04 / 01 / 2012         450.00           00000670         Sim-Man Training Manikin         200M42110002         04 / 23 / 2012         7000.00           00000671         Simman Control Box         3011         04 / 23 / 2012         2300.00           00000673         Computer, Ipad-Laptop         DMPHHC5EDJ8V         04 / 16 / 2012         699.00           00000674         Friner Copier         U62997K1J873921         0.00         0.00           00000675         Friee Extinguisher Training System         0705 1811         05 / 11 / 2012         675.49           00000677         Chainsaw         289893121                                                    |          |                   |                        | 04 / 02 / 2007 |          |
| 00000661         Sim-Man Training Manikin         200M42110001         04 / 23 / 2012         7000.00           00000663         Lawn Mower, Riding         161411A002033         03 / 13 / 2012         2511.55           00000664         Exergen Thermometer         A283773         04 / 01 / 2012         450.00           00000665         Exergen Thermometer         A283792         04 / 01 / 2012         450.00           00000667         Exergen Thermometer         A283750         04 / 01 / 2012         450.00           00000668         Exergen Thermometer         A283789         04 / 01 / 2012         450.00           00000670         Sim-Man Training Manikin         200M42110002         04 / 23 / 2012         7000.00           00000671         Simman Control Box         3011         04 / 23 / 2012         2300.00           00000673         Computer, Ipad-Laptop         DMPHHC5EDJ8V         04 / 16 / 2012         699.00           00000674         Printer Copier         U62997K1J873921         0.00         0.00           00000674         Printer Copier         U62997K1J873921         0.00         0.00           00000675         Frie Extinguisher Training System         0705 1811         05 / 11 / 2012         675.49           00000676         Frie Exting                                               |          |                   |                        |                |          |
| 00000663         Lawn Mower, Riding         161411A002033         03 / 13 / 2012         2511.55           00000664         Exergen Thermometer         A283773         04 / 01 / 2012         450.00           00000665         Exergen Thermometer         A283792         04 / 01 / 2012         450.00           00000667         Exergen Thermometer         A283750         04 / 01 / 2012         450.00           00000668         Exergen Thermometer         A283789         04 / 01 / 2012         450.00           00000670         Sim-Man Training Manikin         200M42110002         04 / 03 / 2012         7000.00           00000671         Simman Control Box         3011         04 / 23 / 2012         2300.00           00000672         Simman Control Box         3011         04 / 23 / 2012         2300.00           00000673         Computer, Ipad-Laptop         DMPHHC5EDJ8V         04 / 16 / 2012         699.00           00000674         Printer Copier         U62997K1J873921         0.00         0.00           00000674         Printer Copier         U62997K1J873921         0.00         0.00           00000675         Fire Extinguisher Training System         0705 1811         05 / 11 / 2012         675.49           00000677         Chainsaw <td< td=""><td></td><td></td><td></td><td></td><td></td></td<> |          |                   |                        |                |          |
| 00000664         Exergen Thermometer         A283773         04 / 01 / 2012         450.00           00000665         Exergen Thermometer         A283792         04 / 01 / 2012         450.00           00000667         Exergen Thermometer         A283750         04 / 01 / 2012         450.00           00000668         Exergen Thermometer         A283750         04 / 01 / 2012         450.00           00000669         Exergen Thermometer         A283789         04 / 01 / 2012         450.00           00000670         Sim-Man Training Manikin         200M42110002         04 / 23 / 2012         7000.00           00000671         Simman Control Box         3011         04 / 23 / 2012         2300.00           00000672         Simman Control Box         3011         04 / 23 / 2012         2300.00           00000673         Computer, Ipad-Laptop         DMPHHC5EDJ8V         04 / 16 / 2012         699.00           00000674         Printer Copier         U62997K1J873921         0.00         0.00           00000675         Fire Extinguisher Training System         0705 1811         05 / 11 / 2012         675.49           00000678         Chainsaw         289893116         06 / 12 / 2012         675.49           000000680         Defibrillator, AED                                                           |          |                   |                        |                |          |
| 00000665         Exergen Thermometer         A283792         04 / 01 / 2012         450.00           00000667         Exergen Thermometer         A283750         04 / 01 / 2012         450.00           00000668         Exergen Thermometer         A281934         04 / 01 / 2012         450.00           00000669         Exergen Thermometer         A283789         04 / 01 / 2012         450.00           00000670         Sim-Man Training Manikin         200M42110002         04 / 23 / 2012         7000.00           00000671         Simman Control Box         3011         04 / 23 / 2012         2300.00           00000672         Simman Control Box         3011         04 / 23 / 2012         2300.00           00000673         Computer, Ipad-Laptop         DMPHHC5EDJ8V         04 / 16 / 2012         699.00           00000674         Printer Copier         U62997K1J873921         0.00         0.00           00000675         Fire Extinguisher Training System         0705 1811         05 / 11 / 2012         11500.00           00000679         Defibrillator, AED         0.00         0.00         0.00         0.00           00000679         Defibrillator, AED         C12E-00684         0.00         0.00           00000681         Defibrillator, AED                                                              |          |                   |                        |                |          |
| 00000667         Exergen Thermometer         A283750         04 / 01 / 2012         450.00           00000668         Exergen Thermometer         A281934         04 / 01 / 2012         450.00           00000669         Exergen Thermometer         A283789         04 / 01 / 2012         450.00           00000670         Sim-Man Training Manikin         200M42110002         04 / 23 / 2012         7000.00           00000671         Simman Control Box         3011         04 / 23 / 2012         2300.00           00000672         Simman Control Box         3011         04 / 23 / 2012         2300.00           00000673         Computer, Ipad-Laptop         DMPHHC5EDJ8V         04 / 16 / 2012         699.00           00000674         Printer Copier         U62997K1J873921         0.00           00000675         Fire Extinguisher Training System         0705 1811         05 / 11 / 2012         11500.00           00000678         Chainsaw         289893116         06 / 12 / 2012         675.49           00000679         Defibrillator, AED         C12E-00684         0.00           00000681         Defibrillator, AED         C12E-00700         0.00           00000682         Defibrillator, AED         C12E-00651         0.00           00000683 </td <td></td> <td></td> <td></td> <td></td> <td></td>           |          |                   |                        |                |          |
| 00000668         Exergen Thermometer         A281934         04 / 01 / 2012         450.00           00000669         Exergen Thermometer         A283789         04 / 01 / 2012         450.00           00000670         Sim-Man Training Manikin         200M42110002         04 / 23 / 2012         7000.00           00000671         Simman Control Box         3011         04 / 23 / 2012         2300.00           00000672         Simman Control Box         3011         04 / 23 / 2012         2300.00           00000673         Computer, Ipad-Laptop         DMPHHC5EDJ8V         04 / 16 / 2012         699.00           00000674         Printer Copier         U62997K1J873921         0.00         0.00           00000676         Fire Extinguisher Training System         0705 1811         05 / 11 / 2012         11500.00           00000678         Chainsaw         289893116         06 / 12 / 2012         675.49           00000679         Defibrillator, AED         0.00         0.00         0.00           00000681         Defibrillator, AED         C12E-00684         0.00         0.00           00000682         Defibrillator, AED         C12E-00651         0.00         0.00         0.00           00000683         Computer         73D26V1                                                                           |          |                   |                        |                |          |
| 00000669         Exergen Thermometer         A283789         04 / 01 / 2012         450.00           00000670         Sim-Man Training Manikin         200M42110002         04 / 23 / 2012         7000.00           00000671         Simman Control Box         3011         04 / 23 / 2012         2300.00           00000672         Simman Control Box         3011         04 / 23 / 2012         2300.00           00000673         Computer, Ipad-Laptop         DMPHHC5EDJ8V         04 / 16 / 2012         699.00           00000674         Printer Copier         U62997K1J873921         0.00           00000675         Fire Extinguisher Training System         0705 1811         05 / 11 / 2012         11500.00           00000677         Chainsaw         289893116         06 / 12 / 2012         675.49           00000679         Defibrillator, AED         0.00         0.00         0.00           00000681         Defibrillator, AED         C12E-00684         0.00         0.00           00000682         Defibrillator, AED         C12E-00651         0.00         0.00           00000683         Computer         73D26V1         07 / 10 / 2012         1189.20           00000684         SCBA Bench Tester - Posicheck         L07177         07 / 24 / 2012                                                                    |          |                   |                        |                |          |
| 00000670         Sim-Man Training Manikin         200M42110002         04 / 23 / 2012         7000.00           00000671         Simman Control Box         3011         04 / 23 / 2012         2300.00           00000672         Simman Control Box         3011         04 / 23 / 2012         2300.00           00000673         Computer, Ipad-Laptop         DMPHHC5EDJ8V         04 / 16 / 2012         699.00           00000674         Printer Copier         U62997K1J873921         0.00         0.00           00000676         Fire Extinguisher Training System         0705 1811         05 / 11 / 2012         11500.00           00000677         Chainsaw         289893116         06 / 12 / 2012         675.49           00000678         Chainsaw         289893121         06 / 12 / 2012         675.49           00000679         Defibrillator, AED         0.00         0.00         0.00           00000681         Defibrillator, AED         C12E-00684         0.00         0.00           00000682         Defibrillator, AED         C12E-00651         0.00         0.00         0.00           00000683         Computer         73D26V1         07 / 10 / 2012         1189.20         0.00           00000684         SCBA Bench Tester - Posicheck                                                                            |          |                   |                        |                |          |
| 00000671         Simman Control Box         3011         04 / 23 / 2012         2300.00           00000672         Simman Control Box         3011         04 / 23 / 2012         2300.00           00000673         Computer, Ipad-Laptop         DMPHHC5EDJ8V         04 / 16 / 2012         699.00           00000674         Printer Copier         U62997K1J873921         0.00           00000676         Fire Extinguisher Training System         0705 1811         05 / 11 / 2012         11500.00           00000677         Chainsaw         289893116         06 / 12 / 2012         675.49           00000678         Chainsaw         289893121         06 / 12 / 2012         675.49           00000679         Defibrillator, AED         0.00         0.00         0.00           00000680         Defibrillator, AED         C12E-00684         0.00         0.00           00000681         Defibrillator, AED         C12E-00700         0.00         0.00           00000682         Defibrillator, AED         C12E-00651         0.00         0.00           00000683         Computer         73D26V1         07 / 10 / 2012         1189.20           00000684         SCBA Bench Tester - Posicheck         L07177         07 / 24 / 2012         12992.99                                                                                 |          |                   |                        |                |          |
| 00000672         Simman Control Box         3011         04 / 23 / 2012         2300.00           00000673         Computer, Ipad-Laptop         DMPHHC5EDJ8V         04 / 16 / 2012         699.00           00000674         Printer Copier         U62997K1J873921         0.00           00000676         Fire Extinguisher Training System         0705 1811         05 / 11 / 2012         11500.00           00000677         Chainsaw         289893116         06 / 12 / 2012         675.49           00000678         Chainsaw         289893121         06 / 12 / 2012         675.49           00000679         Defibrillator, AED         0.00         0.00           00000680         Defibrillator, AED         0.00         0.00           00000681         Defibrillator, AED         0.12E-00684         0.00           00000682         Defibrillator, AED         0.00         0.00           00000683         Computer         73D26V1         07 / 10 / 2012         1189.20           00000684         SCBA Bench Tester - Posicheck         L07177         07 / 24 / 2012         12992.99                                                                                                                                                                                                                                                  |          |                   |                        |                |          |
| 00000673         Computer, Ipad-Laptop         DMPHHC5EDJ8V         04 / 16 / 2012         699.00           00000674         Printer Copier         U62997K1J873921         0.00           00000676         Fire Extinguisher Training System         0705 1811         05 / 11 / 2012         11500.00           00000677         Chainsaw         289893116         06 / 12 / 2012         675.49           00000678         Chainsaw         289893121         06 / 12 / 2012         675.49           00000679         Defibrillator, AED         0.00         0.00           00000680         Defibrillator, AED         0.00         0.00           00000681         Defibrillator, AED         0.00         0.00           00000682         Defibrillator, AED         0.00         0.00           00000683         Computer         73D26V1         07 / 10 / 2012         1189.20           00000684         SCBA Bench Tester - Posicheck         L07177         07 / 24 / 2012         12992.99                                                                                                                                                                                                                                                                                                                                                           |          |                   |                        |                |          |
| 00000674         Printer Copier         U62997K1J873921         0.00           00000676         Fire Extinguisher Training System         0705 1811         05 / 11 / 2012         11500.00           00000677         Chainsaw         289893116         06 / 12 / 2012         675.49           00000678         Chainsaw         289893121         06 / 12 / 2012         675.49           00000679         Defibrillator, AED         0.00         0.00           00000680         Defibrillator, AED         0.00         0.00           00000681         Defibrillator, AED         0.00         0.00           00000682         Defibrillator, AED         0.00         0.00           00000683         Computer         73D26V1         07 / 10 / 2012         1189.20           00000684         SCBA Bench Tester - Posicheck         L07177         07 / 24 / 2012         12992.99                                                                                                                                                                                                                                                                                                                                                                                                                                                                       |          |                   |                        |                |          |
| 00000676         Fire Extinguisher Training System         0705 1811         05 / 11 / 2012         11500.00           00000677         Chainsaw         289893116         06 / 12 / 2012         675.49           00000678         Chainsaw         289893121         06 / 12 / 2012         675.49           00000679         Defibrillator, AED         0.00         0.00           00000680         Defibrillator, AED         C12E-00684         0.00           00000681         Defibrillator, AED         C12E-00700         0.00           00000682         Defibrillator, AED         C12E-00651         0.00           00000683         Computer         73D26V1         07 / 10 / 2012         1189.20           00000684         SCBA Bench Tester - Posicheck         L07177         07 / 24 / 2012         12992.99                                                                                                                                                                                                                                                                                                                                                                                                                                                                                                                                    |          |                   |                        | 04 / 16 / 2012 |          |
| 00000677         Chainsaw         289893116         06 / 12 / 2012         675.49           00000678         Chainsaw         289893121         06 / 12 / 2012         675.49           00000679         Defibrillator, AED         0.00         0.00           00000680         Defibrillator, AED         0.00         0.00           00000681         Defibrillator, AED         0.00         0.00           00000682         Defibrillator, AED         C12E-00684         0.00           00000683         Computer         73D26V1         07 / 10 / 2012         1189.20           00000684         SCBA Bench Tester - Posicheck         L07177         07 / 24 / 2012         12992.99                                                                                                                                                                                                                                                                                                                                                                                                                                                                                                                                                                                                                                                                       |          |                   |                        |                |          |
| 00000678         Chainsaw         289893121         06 / 12 / 2012         675.49           00000679         Defibrillator, AED         0.00         0.00           00000680         Defibrillator, AED         C12E-00684         0.00           00000681         Defibrillator, AED         C12E-00700         0.00           00000682         Defibrillator, AED         C12E-00651         0.00           00000683         Computer         73D26V1         07 / 10 / 2012         1189.20           00000684         SCBA Bench Tester - Posicheck         L07177         07 / 24 / 2012         12992.99                                                                                                                                                                                                                                                                                                                                                                                                                                                                                                                                                                                                                                                                                                                                                       |          |                   |                        |                |          |
| 00000679         Defibrillator, AED         0.00           00000680         Defibrillator, AED         C12E-00684         0.00           00000681         Defibrillator, AED         C12E-00700         0.00           00000682         Defibrillator, AED         C12E-00651         0.00           00000683         Computer         73D26V1         07 / 10 / 2012         1189.20           00000684         SCBA Bench Tester - Posicheck         L07177         07 / 24 / 2012         12992.99                                                                                                                                                                                                                                                                                                                                                                                                                                                                                                                                                                                                                                                                                                                                                                                                                                                                |          |                   |                        |                |          |
| 00000680         Defibrillator, AED         C12E-00684         0.00           00000681         Defibrillator, AED         C12E-00700         0.00           00000682         Defibrillator, AED         C12E-00651         0.00           00000683         Computer         73D26V1         07 / 10 / 2012         1189.20           00000684         SCBA Bench Tester - Posicheck         L07177         07 / 24 / 2012         12992.99                                                                                                                                                                                                                                                                                                                                                                                                                                                                                                                                                                                                                                                                                                                                                                                                                                                                                                                           |          |                   | 289893121              | 06 / 12 / 2012 |          |
| 00000681         Defibrillator, AED         C12E-00700         0.00           00000682         Defibrillator, AED         C12E-00651         0.00           00000683         Computer         73D26V1         07 / 10 / 2012         1189.20           00000684         SCBA Bench Tester - Posicheck         L07177         07 / 24 / 2012         12992.99                                                                                                                                                                                                                                                                                                                                                                                                                                                                                                                                                                                                                                                                                                                                                                                                                                                                                                                                                                                                         |          |                   |                        |                |          |
| 00000682         Defibrillator, AED         C12E-00651         0.00           00000683         Computer         73D26V1         07 / 10 / 2012         1189.20           00000684         SCBA Bench Tester - Posicheck         L07177         07 / 24 / 2012         12992.99                                                                                                                                                                                                                                                                                                                                                                                                                                                                                                                                                                                                                                                                                                                                                                                                                                                                                                                                                                                                                                                                                       |          |                   |                        |                |          |
| 00000683         Computer         73D26V1         07 / 10 / 2012         1189.20           00000684         SCBA Bench Tester - Posicheck         L07177         07 / 24 / 2012         12992.99                                                                                                                                                                                                                                                                                                                                                                                                                                                                                                                                                                                                                                                                                                                                                                                                                                                                                                                                                                                                                                                                                                                                                                     |          |                   | C12E-00700             |                | 0.00     |
| 00000684 SCBA Bench Tester - Posicheck L07177 07 / 24 / 2012 12992.99                                                                                                                                                                                                                                                                                                                                                                                                                                                                                                                                                                                                                                                                                                                                                                                                                                                                                                                                                                                                                                                                                                                                                                                                                                                                                                |          |                   |                        |                |          |
|                                                                                                                                                                                                                                                                                                                                                                                                                                                                                                                                                                                                                                                                                                                                                                                                                                                                                                                                                                                                                                                                                                                                                                                                                                                                                                                                                                      |          |                   | 73D26V1                | 07 / 10 / 2012 | 1189.20  |
| 00000686 Computer, Desktop CPZD7V1 08 / 14 / 2012 1300.00                                                                                                                                                                                                                                                                                                                                                                                                                                                                                                                                                                                                                                                                                                                                                                                                                                                                                                                                                                                                                                                                                                                                                                                                                                                                                                            |          |                   |                        | 07 / 24 / 2012 | 12992.99 |
|                                                                                                                                                                                                                                                                                                                                                                                                                                                                                                                                                                                                                                                                                                                                                                                                                                                                                                                                                                                                                                                                                                                                                                                                                                                                                                                                                                      | 00000686 | Computer, Desktop | CPZD7V1                | 08 / 14 / 2012 | 1300.00  |

| 0000687  | Computer, Laptop                         | 1GKYA65833                       | 11 / 04 / 2010 | 2200.00            |
|----------|------------------------------------------|----------------------------------|----------------|--------------------|
|          | Computer, Laptop                         | 1BKYA33406                       | 10 / 01 / 2011 | 3200.00<br>3200.00 |
|          | Multi Gas Detector                       | 00171347                         | 09 / 04 / 2012 | 700.00             |
|          | Gas Monitor 4 Gas                        | 00175692                         |                |                    |
|          | Computer, Laptop, MDC                    | 2FKYA53274                       | 09 / 24 / 2012 | 700.00             |
|          | Computer, Laptop                         |                                  | 09 / 01 / 2012 | 3300.00            |
|          |                                          | JLNFXV1                          | 11 105 10010   | 0.00               |
|          | Computer, Desktop                        | 2R1SXV1                          | 11/05/2012     | 1200.00            |
|          | Computer, Desktop                        | 2R1QXV1                          | 11/05/2012     | 1200.00            |
|          | Computer, Laptop Toughbook               | 2FKYA53266                       |                | 3000.00            |
|          | Computer, Laptop                         | 1FKYA64112                       | 10/01/2011     | 3000.00            |
|          | Computer, Laptop                         | 1BKYA28552                       | 10 / 01 / 2011 | 3000.00            |
|          | Computer, Laptop                         | 1HKYA75901                       | 10 / 01 / 2011 | 3000.00            |
|          | Computer, Laptop                         | 1CKYA36499                       | 10 / 01 / 2011 | 3000.00            |
|          | Computer, Laptop                         | 1CKYA50958                       | 10/01/2011     | 3000.00            |
|          | Computer, Laptop                         | 1BKYA31487                       | 10 / 01 / 2011 | 3000.00            |
|          | Safe, MediVault                          | 55-003308                        |                | 0.00               |
|          | Compressor, Pancake Style                | 2964763922                       | 12 / 10 / 2012 | 223.44             |
|          | Network Switch                           | CN923ZS0NR J9089-60001           |                | 0.00               |
|          | RADIO, PORTABLE                          | 205CFL0017                       | 02 / 01 / 2005 | 3192.87            |
|          | EKG 12 Lead Patient Simulator            | 5576                             |                | 0.00               |
| 00000718 | ROTO HAMMER                              | 04S315                           | 04 / 07 / 2003 | 412.35             |
| 00000724 | PORT SWITCH, 26                          | TW503PC011                       | 11/01/2005     | 1585.19            |
| 00000725 | Pulse Ox                                 | 082493                           |                | 816.77             |
| 00000727 | LAWN MOWER                               | 022105M                          | 03 / 22 / 2005 | 432.92             |
|          | HP Procurve 2626 PWR                     |                                  | 05 / 30 / 2013 | 0.00               |
|          | Computer, Desktop                        | C0Z1GX1                          |                | 1165.57            |
|          | SCBA Fill Station                        |                                  |                | 0.00               |
|          | SCBA Compressor                          |                                  |                | 0.00               |
|          | Resuci Anne                              |                                  | 06 / 27 / 2013 |                    |
|          | CPR Annie Printer                        |                                  | 06 / 27 / 2013 |                    |
|          | Airway Trainer                           | 315200                           | 06 / 27 / 2013 |                    |
|          | CPR Annie Printer                        | 31002501                         | 06 / 26 / 2013 |                    |
|          | Resuci Anne                              | 01002001                         | 06 / 27 / 2013 |                    |
|          | Computer, Desktop                        | 69CG8Y1                          | 08 / 26 / 2013 |                    |
|          | Computer Desktop                         | 69CF8Y1                          | 08 / 26 / 2013 |                    |
| 00000742 |                                          | 115S0917005532                   | 11 / 01 / 2013 |                    |
| 00000742 |                                          | 115S0917005509                   |                |                    |
| 00000743 |                                          |                                  | 11/01/2013     |                    |
| 00000744 |                                          | 445S0908000708<br>445S0917005538 | 11 / 01 / 2013 |                    |
|          |                                          |                                  | 11 / 01 / 2013 |                    |
|          | Computer, Desktop                        | HG849Z1                          | 11/05/2013     |                    |
|          | Computer, Desktop                        | HG859Z1                          | 11 / 01 / 2013 |                    |
|          | Computer, Desktop                        | 9K7R9Z1                          | 11 / 12 / 2013 |                    |
|          | Radio, Portable                          | 475FAN6516                       |                | 0.00               |
|          | Circular Saw                             | 20141000048                      |                | 1025.00            |
|          | Computer, Desktop                        | C09SL02                          | 05 / 05 / 2014 |                    |
|          | Computer, Desktop                        | C08TL02                          | 05 / 05 / 2014 |                    |
|          | Computer, Desktop                        | C09ML02                          | 05 / 05 / 2014 |                    |
|          | Computer, Desktop                        | C09NL02                          | 05 / 05 / 2014 |                    |
|          | Thermal Imaging Camera FLIR, Infared Cam |                                  | 06 / 26 / 2014 |                    |
|          | Computer, Desktop                        | 3SLJX12                          | 07 / 01 / 2014 |                    |
|          | Thermometer                              | A410480                          | 09/03/2014     | 500.00             |
|          | Computer, Desk - Solid State             | 6V1VM22                          | 10 / 01 / 2014 |                    |
| 00000764 | Submersible Pump                         | WS53A-6001829                    | 10 / 14 / 2014 |                    |
| 00000765 | Submersible Pump                         | WS53A-6001816                    | 10 / 14 / 2014 |                    |
|          | Submersible Pump                         | WS53A-6001818                    | 10 / 14 / 2014 |                    |
|          | Submersible Pump                         | WS53A-6001826                    | 10 / 14 / 2014 |                    |
| 0000107  |                                          | VVGJJA-0001020                   | 10/14/2014     | 504.00             |

| 00000768 | Submersible Pump                                            | WS53A-6001817                 | 10 / 14 / 2014                   | 504 00   |
|----------|-------------------------------------------------------------|-------------------------------|----------------------------------|----------|
|          | Computer, Desk - Solid State                                | 6V2TM22                       |                                  | 900.00   |
|          | Computer, Desk - Solid State                                | 6V2SM22                       |                                  | 900.00   |
|          | Defibrillator - SAED                                        | C12C-00707                    |                                  | 2500.00  |
|          | Defibrillator - SAED                                        | C11K-00688                    |                                  | 2500.00  |
|          | Defibrillator - SAED                                        | C11K-00800                    | 10/07/2014                       | 2500.00  |
|          | Defibrillator - SAED                                        | C12C-00517                    | 10/07/2014                       | 2500.00  |
|          | Defibrillator - SAED                                        | C11K-00715                    | 10 / 07 / 2014                   | 2500.00  |
|          | tHERMOMETER                                                 | A424930                       | 12/01/2014                       | 400.00   |
|          | Computer, Desktop                                           | H2S8R22                       | 12/01/2014                       | 900.00   |
|          | Computer, Desktop                                           | H2S9R22                       | 12 / 15 / 2014                   | 850.00   |
|          | Video Laryngoscope                                          | AN151860                      |                                  | 14000.00 |
|          | Video Layrngoscope                                          | AN151859                      | 03/01/2015                       | 14000.00 |
|          | Computer, Laptop Toughbook                                  | 5BKSA17136                    | 03 / 10 / 2015                   | 3400.00  |
|          | Computer, Laptop Toughbook                                  | 5BKSA17135                    |                                  | 3400.00  |
|          | Computer, Laptop Toughbook                                  | 5BKSA17147                    |                                  | 3400.00  |
|          | Computer, Laptop Toughbook                                  | 5BKSA17165                    |                                  | 3400.00  |
|          | Computer, Laptop Toughbook                                  | 5BKSA17134                    | 03 / 10 / 2015                   | 3400.00  |
|          | Computer, Laptop Toughbook                                  | 5BKSA17164                    | 03 / 10 / 2015                   | 3400.00  |
|          | Computer, Laptop Toughbook                                  | 5BKSA17165                    | 03 / 10 / 2015                   | 3400.00  |
|          | Computer Desktop                                            | H2S7R22                       | 01 / 11 / 2015                   | 800.00   |
|          | Computer Desktop                                            | H2S2R22                       |                                  | 800.00   |
|          | Computer, IPAD                                              |                               |                                  | 500.00   |
|          | Computer, Desktop                                           | 64RH182                       |                                  | 800.00   |
| 00000804 |                                                             | 115S1517021875                | 04 / 01 / 2015                   |          |
| 00000805 | SCBA                                                        | 1115S1517023426               | 04 / 01 / 2015                   |          |
| 00000806 | SCBA                                                        | 115S1517021897                | 04 / 01 / 2015                   |          |
| 00000807 | SCBA                                                        | 115S1517023428                | 04 / 01 / 2015                   |          |
| 00000808 | Computer, Laptop                                            | 416XD72                       | 12/01/2015                       |          |
|          | Computer, Desktop                                           | 6457182                       | 12 / 01 / 2015                   |          |
| 00000811 | Sawzall, DeWalt 36 volt                                     | 938354                        | 03 / 04 / 2016                   |          |
| 00000812 | Computer, Desktop                                           | 64RJ182                       | 12 / 04 / 2015                   | 0.00     |
| 00000813 | Computer - Desktop                                          | HZ24fC2                       | 05 / 30 / 2016                   | 1127.00  |
| 00000815 | Computer, Laptop Latitude E6540                             | 6KQ7NC2                       | 09/01/2016                       |          |
| 00000816 | Computer, Laptop Latitiude E6540                            | 3MQ7NC2                       | 09/01/2016                       | 1119.80  |
| 00000817 |                                                             | C16H-00604                    | 10 / 05 / 2016                   | 2300.00  |
| 00000818 | Computer, Desktop                                           | 17XLQG2                       | 12 / 05 / 2016                   |          |
| 00000819 | Computer, Desktop                                           | 18FNQG2                       | 12 / 05 / 2016                   |          |
|          | Computer, Desktop                                           | 185SQG2                       | 12 / 05 / 2016                   | 0.00     |
|          | Computer, Surface Pro 4                                     | 068434362953                  | 03 / 14 / 2017                   | 817.16   |
| 00000826 | Computer, Surface Pro 4                                     | 028023671053                  | 04 / 26 / 2017                   | 818.24   |
|          | Computer, Laptop LAT E5570                                  | 5CBG3G2                       | 05 / 18 / 2017                   | 1329.83  |
|          | Computer, Laptop Surface Pro 4                              | 016274165253                  | 06 / 23 / 2017                   |          |
|          | Computer, Laptop Surface Pro 4                              | 047393265253                  | 06 / 23 / 2017                   | 938.26   |
|          | Computer, Laptop - Surface Pro                              | 030757673553                  | 11 / 09 / 2017                   |          |
|          | Computer, Laptop - Surface Pro                              | 030781273553                  | 11/09/2017                       | 1200.09  |
|          | Computer, Desktop                                           | 587FHB2                       | 05 / 26 / 2016                   | 0.00     |
|          | Computer, Desktop                                           | 9GRY3C2                       | 03 / 16 / 2017                   |          |
|          | Computer, Desktop                                           | FKDHMD2                       | 11 / 28 / 2016                   |          |
|          | Computer, desktop                                           | 8VQV7MZ                       | 11 / 30 / 2017                   |          |
|          | Computer, Desktop                                           | 8VQ08M2                       | 11 / 30 / 2017                   | 1492.50  |
|          | Computer, Desktop                                           | 952C9M2                       | 12 / 15 / 2017                   |          |
|          | Computer, Desktop                                           | 92YX8M2                       | 12 / 15 / 2017                   |          |
| 00000840 |                                                             | 00014/01/0                    | 40 / 45 / 0045                   | 700 55   |
|          | Computer, Desktop                                           | 93QW8M2                       | 12 / 15 / 2017                   | 786.55   |
| 00000841 | Computer, Desktop<br>Computer, Desktop<br>Computer, Desktop | 93QW8M2<br>93M99M2<br>93K59M2 | 12 / 15 / 2017<br>12 / 15 / 2017 |          |

| 00000942 | Computer Deckton                       | 02080142           | 40/45/0047     | 700 55           |
|----------|----------------------------------------|--------------------|----------------|------------------|
|          | Computer, Desktop<br>Computer, Desktop | 920B9M2<br>930C9M2 |                | 786.55<br>786.55 |
|          | Computer, Desktop                      | 95099M2            | 12/15/2017     |                  |
|          | Computer, Desktop                      |                    | 12/15/2017     | 786.55           |
|          |                                        | 93T49M2            | 12 / 15 / 2017 | 786.55           |
|          | Computer, Desktop                      | 92DW8M2            | 12 / 15 / 2017 | 786.55           |
|          | Computer, Laptop - Surface             | 01919967453        | 12/21/2017     | 872.89           |
|          | Computer, Desktop                      | 9B689M2            | 12/21/2017     | 762.01           |
|          | Computer, Desktop                      | 9B7X8M2            | 12 / 21 / 2017 | 762.01           |
|          | THERMAL IMAGING CAMERA                 | 33801              | 06 / 04 / 2004 | 12676.29         |
|          | 1000w Generator                        | EAAR-1109393       | 04 / 17 / 2018 | 1226.38          |
|          | 1000w Generator                        | EAAT-1109394       | 04 / 17 / 2018 | 1226.38          |
|          | Air Bag Valve Control, Rescue          | 195041 & 195042    |                | 0.00             |
|          | Air Bag Pressure Reducer, Rescue       |                    |                | 0.00             |
|          | Air Bag, Rescue                        |                    |                | 0.00             |
|          | Ari Bag, Rescue                        |                    |                | 0.00             |
| 00000858 | Air Bage, Rescue                       |                    |                | 0.00             |
| 00000859 | Air Bags, Rescue                       |                    |                | 0.00             |
| 00000860 | COMPUTER, IPAD                         | F8QVQ0NFGW0        | 11 / 30 / 2016 | 523.67           |
| 00000861 | COMPUTER, IPAD                         | F8QVQ0G0G5W0       | 11 / 30 / 2016 |                  |
|          | Computer, IPAD                         | DMPS90GQG5W2       | 11 / 30 / 2016 |                  |
|          | Compute, IPAD                          | DMPSMQ24GSW2       | 11 / 30 / 2016 |                  |
|          | COMPUTER, IPAD                         | DMPSMSQ9G5W2       | 11 / 30 / 2016 |                  |
|          | COMPUTER, IPAD                         | DMPS8FCVG5W2       | 11 / 30 / 2016 |                  |
|          | Computer, IPAD                         | DMPS90K2G5W2       | 11 / 30 / 2016 |                  |
|          | Computer, IPAD                         | SMPSL2BYG5W2       | 12 / 14 / 2016 |                  |
|          | Computer, IPAD                         | DMPS90SCG5W2       | 11 / 30 / 2016 |                  |
|          | Computer, IPAD                         | DMPSL353G5W2       | 11 / 30 / 2016 |                  |
|          | Four Gas/PID                           | 00143907           | 11 / 08 / 2018 |                  |
|          | Computer, Laptop - GETAC V110G4 LAPTO  |                    | 11 / 20 / 2018 |                  |
|          | Computer, Desktop                      | JT811S2            | 11 / 16 / 2018 |                  |
|          | Computer, Desktop                      | HTGD1S2            |                |                  |
|          |                                        |                    | 11 / 16 / 2018 |                  |
|          | Computer, Desktop                      | J8OC1S2            | 11 / 16 / 2018 |                  |
|          | Computer, Desktop                      | J8Y01S2            | 11 / 16 / 2018 |                  |
|          | Computer, Desktop                      | J8SC1S2            | 11 / 16 / 2018 |                  |
|          | Computer, Desktop                      | JT6XOS2            | 11 / 16 / 2018 |                  |
|          | Computer, Desktop                      | JT721S2            | 11 / 16 / 2018 |                  |
|          | Computer, Desktop                      | J7M71S2            | 11 / 16 / 2018 |                  |
|          | Computer, Desktop                      | JTB51S2            | 11 / 16 / 2018 |                  |
|          | Computer, Desktop                      | JT621S2            | 11 / 16 / 2018 |                  |
|          | Multiforce Ligtin Air Bag              |                    | 01 / 15 / 2019 |                  |
|          | Husqvarna Chainsaw                     |                    | 01 / 15 / 2019 |                  |
|          | Husqvarna Chainsaw                     | 2018 4100102       | 01 / 15 / 2019 |                  |
|          | NordicTrack Treadmill                  | KK640C0102215      | 03 / 11 / 2019 |                  |
|          | NordicTrack Treadmill                  | KK240C0116079      | 03 / 11 / 2019 |                  |
|          | NordicTrack Treadmill                  | KK640C0102227      | 03 / 11 / 2019 |                  |
|          | NordicTrack Treadmill                  | KK141R0007330      | 03 / 11 / 2019 |                  |
| 00000896 | POWER PRO XT COT                       | 1901003500464      | 04 / 01 / 2019 | 19182.51         |
| 00000897 | POWER PRO XT COT                       | 0901003500462      | 04 / 01 / 2019 |                  |
|          | POWER PRO XT COT                       | 1901003500463      | 02/01/2019     | 19182.51         |
|          | Ultrasonic Cleaner                     | AT-OMG5036XW-155   | 04 / 10 / 2019 | 18500.73         |
|          | RADIO, MOBILE                          | 681CVD0439         | 04 / 01 / 2019 |                  |
|          | RADIO, MOBILE                          | 681CVD0441         | 04 / 01 / 2019 |                  |
|          | RADO, MOBILE                           | 681CVD0440         | 04 / 01 / 2019 |                  |
|          | Defibrillator EKG Monitor              | 48152133           | 05 / 01 / 2019 |                  |
|          |                                        | 48152133           | 05 / 01 / 2019 |                  |
|          | CPR Chest Compression Device           | 3519 E391          | 05 / 01 / 2019 |                  |
| 00000300 |                                        |                    | 00/01/2019     | 10001.00         |

| 8000000  | Computer Lenter                  | DK202) (4220 | 05 100 10010   | 5470.04  |
|----------|----------------------------------|--------------|----------------|----------|
|          |                                  | RK303V1338   | 05 / 08 / 2019 | 5170.64  |
| 00000909 |                                  | RK303V1337   | 05 / 08 / 2019 | 5170.64  |
| 00000910 | Computer, Laptop                 | RK303V1335   | 05 / 08 / 2019 | 5170.64  |
| 00000911 | Computer, Laptop                 | RK303V1334   | 05 / 08 / 2019 | 5170.64  |
| 00000912 | Computer, Laptop                 | RK303V1332   | 05 / 08 / 2019 | 5170.64  |
| 00000913 | Computer, Laptop                 | RK303V1336   | 05 / 08 / 2019 | 5170.64  |
| 00000914 | Computer, Laptop                 | RK303V1333   | 05 / 08 / 2019 | 5170.64  |
| 00000916 | Computer, Laptop - Surface Pro 6 | 014728691553 | 07 / 02 / 2019 | 874.39   |
| 00000917 | CPR Chest Compression Device     | 3519E945     | 07 / 19 / 2019 | 15501.00 |
| 10032    | RADIO, MOBILE                    | 514CHT0323   | 09 / 20 / 2007 | 2479.72  |
| 10536    | Air Bag, Reducer                 |              |                | 0.00     |
| 10537    | Air Bag, Control Valve           |              |                | 0.00     |
| 10554    | Air Bag, Control Valve           |              |                | 0.00     |
| 10555    | Air Bag, Pressure Reducer        |              |                | 0.00     |
| 10719    | A FRAME KIT- AIRSHORE            |              | 08 / 10 / 2004 | 1083.75  |
| 10809    | RADIO, MOBILE                    | 722CFL0002   | 02 / 01 / 2005 | 3279.46  |
| 10818    | RADIO, MOBILE                    | 722CFL0015   | 02 / 01 / 2005 | 3279.45  |
| 10820    | RADIO, MOBILE                    | 722CFL0011   | 02 / 01 / 2005 | 3279.45  |
| 10822    | RADIO, MOBILE                    | 722CFL0016   | 02/01/2005     | 3279.45  |
| 10823    | RADIO, MOBILE                    | 722CFL0018   | 02 / 01 / 2005 | 3279.45  |
| 10824    | RADIO, MOBILE                    | 722CFL0009   | 02 / 01 / 2005 | 3279.45  |
| 10825    | RADIO, MOBILE                    | 722CFL0013   | 02 / 01 / 2005 | 3279.45  |
| 10890    | GEO LOGGER                       | 10217        | 12/11/2003     | 640.00   |

## AGENDA SNOHOMISH COUNTY FIRE DISTRICT NO. 12 BOARD OF COMMISSIONERS Special Meeting September 16, 2019, 5:00 pm Marysville Fire District Administration Office 1094 Cedar Ave, Marysville, WA 98270

## 1. Call to Order

## 2. District 12 Business Discussion

## 3. Establish District 12 Regular Meeting Date and Time

## 4. Approve District 12 Resolutions:

- A. FD12 Resolution 2019A-2 Authorizing the Transfer of Personal Property Assets
- B. FD12 Resolution 2019A-3 Authorizing the Transfer of Certain Rolling Stock
- C. FD12 Resolution 2019A-4 Authorizing the Transfer of Certain Real Property
- D. FD12 Resolution 2019A-5 Authorizing the Transfer of Certain Fund Balances

#### 5. Adjournment

#### THE PUBLIC IS INVITED TO ATTEND

#### Special Needs

The Marysville Fire District strives to provide accessible opportunities for individuals with disabilities. Please contact Human Resources Department, (360) 363-8510, at least five business days prior to any District meeting or event if any accommodations are needed. For TDD users, please use the state's tollfree relay service, (800) 833-6384, and ask the operator to dial the Marysville Fire District main number.

## PRELIMINARY AGENDA JOINT MEETING OF MARYSVILLE FIRE DISTRICT BOARD OF DIRECTORS AND SNOHOMISH COUNTY FIRE PROTECTION DISTRICT No. 12 September 18, 2019 – 6 pm – Marysville City Hall

1. Call to Order/Flag Salute

## 2. Audience Participation/Presentations

A. Badge Pinning: FF Tyler Hoglund, and FF Tim Dalton

### 3. MFD Consent Agenda

- A. Excuse Boardmember Stevens from the September 18, 2019 regular meeting
- B. Approve minutes of the August 21, 2019, regular meeting
- C. Approve August 2019 Financial Statements
- D. Approval of September Claims and Payroll:

| i MFD Expense Fun        | d                        |    |
|--------------------------|--------------------------|----|
| Voucher Numbers          | <u> 190 - thru - 190</u> | \$ |
| ii. MFD Payroll (excludi | ng benefits)             | \$ |
| iii. MFD Capital Rese    |                          |    |
| Voucher Numbers          |                          | \$ |
| iv. MFD Apparatus Fu     |                          |    |
| Voucher Numbers          | <u>190 - thru – 190</u>  | \$ |

## 4. SCFD #12 Consent Agenda

- A. Approve minutes of the August 21, 2019, special meeting
- B. Approve August 2019 Financial Statements
- C. Approval of September Claims:
  - i. SCFD #12 Expense Fund
    - Voucher Numbers <u>190 thru 190</u> \$

#### 5. Information Items

- A. Communications:
- B. Committee Reports
  - i. EMS Committee: Approval of September EMS accounts recommendations
  - ii. Planning Committee:
  - iii. Personnel Committee:

## 6. Staff Business

- A. Operations Report
- B. Personnel/Overtime Report
- C. Fire Prevention Report
- D. RFA Formation Update
- E. Local 3219 Union

## 7. Old Business

### 8. New Business

- A. 2018 SAO Audit Exit Conference
- B. MFD Resolution 2019B-8 Authorizing the Transfer of Personal Property Assets
- C. MFD Resolution 2019B-9 Authorizing the Transfer of Certain Rolling Stock
- D. MFD Resolution 2019B-10 Authorizing the Transfer of Certain Real Property
- E. MFD Resolution 2019B-11 Authorizing the Transfer of Certain Fund Balances

## 9. Executive Session

A. To discuss the following:

i. Collective Bargaining negotiations per RCW 42.30.140(4)(a) The Board of Directors may add and/or take action on other items not listed on the agenda.

- ii. Potential Litigation with Legal Counsel per RCW 42.30.110(1)(i)
- iii. Evaluate the performance of a public employee per RCW 42.30.110(1)(g)-Two matters with possible action to follow.

#### 10. Call On Board Members

11. Adjournment

#### THE PUBLIC IS INVITED TO ATTEND

#### Special Needs

The Marysville Fire District strives to provide accessible opportunities for individuals with disabilities. Please contact Human Resources Department, (360) 363-8510, at least five business days prior to any District meeting or event if any accommodations are needed. For TDD users, please use the state's toll-free relay service, (800) 833-6384, and ask the operator to dial the Marysville Fire District main number.

## SNOHOMISH COUNTY FIRE PROTECTION DISTRICT NO. 12 JOINT RESOLUTION NO. 209A-3

## MARYSVILLE FIRE DISTRICT CONSOLIDATED FIRE DEPARTMENT JOINT RESOLUTION NO. 209B-9

A JOINT RESOLUTION OF THE CITY OF MARYSVILLE, THE SNOHOMISH COUNTY FIRE PROTECTION DISTRICT NO. 12, AND THE MARYSVILLE FIRE DISTRICT, A CONSOLIDATED FIRE DEPARTMENT; AUTHORIZING THE TRANSFER OF CERTAIN ROLLING STOCK (MOTOR VEHICLES) TO THE DULY ESTABLISHED MARYSVILLE FIRE DISTRICT, A REGIONAL FIRE AUTHORITY.

WHEREAS, the City of Marysville (City) and the Snohomish County Fire Protection District No. 12 ("District 12"), by Interlocal Agreement in 1991, created the Marysville Fire District (District) to provide fire and emergency response services within the corporate limits of the City of Marysville and the boundaries of the Snohomish County Fire Protection District No. 12; and

WHEREAS, pursuant to that certain Agreement for Joint Operations of Fire and Emergency Medical Protection Facilities dated April 18, 2016, as amended by amendments one through four thereto (the "Agreement"), the City and District 12 continued the relationship established by agreement in 1991 and established a Consolidated Fire Department known as the Marysville Fire District; and

WHEREAS, pursuant to paragraph 17 of the Agreement, upon termination of the Agreement, all property owned by District 12 shall remain the property of District 12, all property owned by City shall remain the property of City, and all jointly owned property and jointly purchased property acquired under the terms of the Agreement shall be disposed of on an equitable basis and in such manner as may be agreed upon between the City and District 12; and

WHEREAS, with the growing needs of the community within the service area and the demands for enhanced fire and EMS services the City and the District determined that it was in the public interest to place a measure before the voters that if approved would result in formation of a regional fire authority (RFA); and

WHEREAS, pursuant to RCW 52.26.030 and 52.26.040 the City and the District formed an RFA Planning Committee to evaluate the feasibility of creating a new and separate regional fire authority to provide the fire protection and emergency services within the boundaries of the City and the District; and

WHEREAS, the members of the Planning Committee included the Marysville Mayor, three City Council members and the three Fire District Commissioners. Over a period of several months, the Planning Committee met and created a Marysville Fire District Regional Fire Authority Plan ("Plan") providing for the governance, design, financing, and development of fire protection and emergency services; and

WHEREAS, the Planning Committee held its final meeting on November 27, 2018, and unanimously recommended the City Council and District Commissioners approve and adopt the Plan by Joint Resolution; and

WHEREAS, pursuant to City Resolution No. 2460 passed February 11, 2019, and District No. 12 Resolution No. 2019 A-1 passed February 20, 2019, the City and District approved and adopted the Plan which certified the Plan to be placed on the ballot for approval pursuant RCW 52.26.060; and

WHEREAS, authority to form a Regional Fire Authority is set forth in RCW Chapter 52.26 which requires that voters of the area affected by the Plan must approve the formation of a Regional Fire Authority; and

WHEREAS, pursuant to the special election was held on April 23, 2019, for consideration of Ballot Measure Proposition No. 1, the voters approved and authorized the creation of the Marysville Fire District, a regional fire authority effective October 1, 2019; and

WHEREAS, RCW 52.26.100(2)(a) states in pertinent part "all reports, documents, surveys, books, records, files, papers, or written material in the possession of the participating fire protection jurisdiction pertaining to fire protection and emergency services powers, functions, and duties shall be delivered to the regional fire protection service authority; all real property and personal property including cabinets, furniture, office equipment, motor vehicles, and other tangible property employed by the participating fire protection jurisdiction in carrying out the fire protection and emergency services powers, functions, and duties shall be transferred to the regional fire protection and emergency services authority"; and

**WHEREAS,** RCW 52.26.100(4) states that "[t]he transfer of the powers, duties, functions, and personnel of the participating fire protection jurisdiction shall not affect the validity of any act performed before creation of the regional fire protection service authority"; and

WHEREAS, by this Joint Resolution the City of Marysville, the Snohomish County Fire Protection District No. 12, and the Marysville Fire District, a consolidated fire department, desires to transfer certain rolling stock as identified in Exhibit A pursuant to RCW 52.26.100(2)(a) and the Plan, to the Marysville Fire District, a regional fire authority; and

WHEREAS, the Marysville Fire District, a regional fire authority, pursuant to RCW 52.26.100(2)(a) and the Plan, desires to accept the transfer of the rolling stock as

identified in Exhibit A, which transfer is made pursuant to the terms of RCW 52.26.100(2)(a) and the Plan;

## NOW, THEREFORE, BE IT RESOLVED BY THE CITY COUNCIL FOR THE CITY OF MARYSVILLE AS FOLLOWS:

Section 1. TRANSFER AND AUTHORIZATION The City of Marysville transfers the rolling stock as identified in Exhibit A, to the Marysville Fire Protection District, a regional fire authority, pursuant to the terms of RCW 52.26.100(2)(a) and the Plan, and further authorizes the Mayor to execute any and all documents necessary to effectuate the authorization of this Resolution.

### NOW, THEREFORE, BE IT RESOLVED BY THE BOARD OF COMMISSIONERS FOR THE SNOHOMISH COUNTY FIRE PROTECTION DISTRICT NO. 12 AS FOLLOWS:

Section 1. TRANSFER AND AUTHORIZATION The Snohomish County Fire Protection District No. 12 does hereby adopt this Resolution transferring the rolling stock as identified in Exhibit A to the Marysville Fire Protection District, a regional fire authority, pursuant to the terms of RCW 52.26.100(2)(a) and further authorizes the Chair, or designee, to execute any and all documents necessary to effectuate the intent of this Resolution.

### NOW, THEREFORE, BE IT RESOLVED BY THE BOARD OF COMMISSIONERS FOR THE MARYSVILLE FIRE DISTRICT AS FOLLOWS:

Section 1. TRANSFER AND AUTHORIZATION The Marysville Fire District, a consolidated fire department, does hereby adopt this Resolution transferring the rolling stock as identified in Exhibit A, to the Marysville Fire Protection District, a regional fire authority, pursuant to the terms of RCW 52.26.100(2)(a) and further authorizes the Chair, or designee, to execute any and all documents necessary to effectuate the authorization of this Resolution.

## **CITY OF MARYSVILLE**

ADOPTED by the City Council at an open public meeting this \_\_\_\_\_ day of September, 2019.

#### CITY OF MARYSVILLE

By

Jon Nehring, Mayor

ATTEST:

APPROVED AS TO FORM:

By

Jan Berg, City Clerk

By \_

Jon Walker, City Attorney

## **SNOHOMISH COUNTY FIRE PROTECTION DISTRICT NO. 12**

ADOPTED by the Snohomish County Fire Protection District No. 12 this \_\_\_\_\_ day of September, 2019.

BOARD OF COMMISSIONERS

Chair

Commissioner

ATTEST:

Commissioner

**District Secretary** 

## MARYSVILLE FIRE DISTRICT, A CONSOLIDATED FIRE DEPARTMENT

ADOPTED by the Marysville Fire District, a consolidated fire department this \_\_\_\_\_ day of September, 2019.

**BOARD OF DIRECTORS** 

Chair

Member

Member

Member

Member

Member

ATTEST:

Member

**District Secretary** 

# EXHIBIT A

2

## **ASSET TRANSFER**

KNOW ALL MEN BY THESE PRESENTS that Grantor CITY OF MARYSVILLE, SNOHOMISH COUNTY FIRE DISTRICT NO. 12, and the MARYSVILLE FIRE DISTRICT, a consolidated fire department composed of the City of Marysville and Snohomish County Fire Protection District No. 12, in consideration of establishment of a regional fire authority pursuant to that certain Marysville Fire District Regional Fire Authority (RFA) Plan adopted by Joint Resolution of the City of Marysville, Resolution 2460 passed February 11, 2019, and Marysville Fire Protection District No. 12, Resolution 2019A-1 passed February 20, 2019, and approved by the voters in the special election held April 23, 2019, all in accordance with RCW 52.26.100(2)(a), hereby conveys and quit claims to MARYSVILLE FIRE DISTRICT, a Regional Fire Authority, all their respective interests in the personal property described in **EXHIBIT A** attached hereto and incorporated herein by this reference.

The personal property described in **EXHIBIT** A is conveyed "as is," "where is," without warranty expressed or implied.

CITY OF MARYSVILLE

By\_\_\_\_

JON NEHRING, Mayor

DATED this \_\_\_\_\_ day of September, 2019.

SNOHOMISH COUNTY FIRE PROTECTION DISTRICT NO. 12

By

MARTIN McFALLS, Chief

DATED this \_\_\_\_\_ day of September, 2019.

MARYSVILLE FIRE DISTRICT, a consolidated fire department composed of the City of Marysville and Snohomish County Fire Protection District No. 12

Ву\_\_\_\_\_

MARTIN McFALLS, Chief

1

Accepted this \_\_\_\_\_ day of October, 2019:

MARYSVILLE FIRE DISTRICT A Regional Fire Authority, pursuant to authority of the Board of Directors

By\_\_\_\_\_

MARTIN McFALLS, Chief

STATE OF WASHINGTON )

) ss.

COUNTY OF SNOHOMISH)

I certify that I know or have satisfactory evidence that JON NEHRING is the person who appeared before me, and said person acknowledged that he signed this instrument, on oath stated that he was authorized to execute the instrument and acknowledged it as the Mayor of the CITY OF MARYSVILLE to be the free and voluntary act of such party for the uses and purposes mentioned in the instrument.

DATED this \_\_\_\_\_ day of September, 2019.

(Legibly print name of notary)

NOTARY PUBLIC in and for the State of

Washington, residing at \_\_\_\_\_

My commission expires

### STATE OF WASHINGTON )

) ss.

#### COUNTY OF SNOHOMISH)

I certify that I know or have satisfactory evidence that MARTIN McFALLS is the person who appeared before me, and said person acknowledged that he signed this instrument, on oath stated that he was authorized to execute the instrument and acknowledged it as the Chief of SNOHOMISH COUNTY FIRE PROTECTION DISTRICT NO. 12 to be the free and voluntary act of such party for the uses and purposes mentioned in the instrument.

DATED this \_\_\_\_\_ day of September, 2019.

(Legibly print name of notary)

NOTARY PUBLIC in and for the State of

Washington, residing at \_\_\_\_\_

My commission expires \_\_\_\_\_

#### STATE OF WASHINGTON )

) ss.

#### COUNTY OF SNOHOMISH)

I certify that I know or have satisfactory evidence that MARTIN McFALLS is the person who appeared before me, and said person acknowledged that he signed this instrument, on oath stated that he was authorized to execute the instrument and acknowledged it as the Chief of MARYSVILLE FIRE DISTRICT, a consolidated fire department composed of the City of Marysville and Snohomish County Fire Protection District No. 12, to be the free and voluntary act of such party for the uses and purposes mentioned in the instrument.

DATED this \_\_\_\_\_ day of September, 2019.

(Legibly print name of notary)

NOTARY PUBLIC in and for the State of

Washington, residing at \_\_\_\_\_

My commission expires \_\_\_\_\_

| YEAR/MAKE/MODEL            | LICENSE # | VIN #                          |
|----------------------------|-----------|--------------------------------|
| 1997 Ford Expedition       | 24902D    | 1FMFU18L7VLB37621              |
| 2015 Chevrolet Suburban    | 50179D    | 1GNSK5KC9FR615391              |
| 2016 Chevrolet K2500       | 50182D    | 1GB2KUEG7GZ262558              |
| 2009 Chevrolet Impala      | 50162D    | 2G1WS57M191278555              |
| 2001 Dodge Ram             | 25026D    | 3B7KF23Z91G200966              |
| 2009 Chevrolet Impala      | 50161D    | 2G1WS57M591279370              |
| 2019 Chevrolet Traverse    | 59149D    | 1GNEVFKW7KJ218730              |
| 2019 Chevrolet Tahoe       | 59154D    | 1GNSKFEC6KR388771              |
| 2002 Ford Excursion        | 35433D    | 1FMNU41S22EC84539              |
| 2001 Chevrolet Impala      | 25029D    | 2G1WF55K519358632              |
| 2003 Chevrolet Suburban    | 37503D    | 3GNFK16Z23G239623              |
| 2007 Dodge Caravan         | 40138D    | 1D4GP24E17B251252              |
| 2009 Ford Escape           | 47202D    | 1FMCU93G09KB62447              |
| 2015 Ford Escape           | 50174D    | 1FMCU0F71FUA93811              |
| 2015 Ford Escape           | 50175D    | 1FMCU0F73FUA93812              |
| 2019 Chevrolet Tahoe       | 59153D    | 1GNSKFEC6KR393856              |
| 2007 International         | 46483D    | 1HTMRAAL87H532956              |
| 2015 International         | 59468D    | 1HTJSSKK4FH686047              |
| 1998 Chevrolet K3500       | 48151C    | 1GBJK34JXWF006210              |
| 2001 International         | 25027D    | 1HTSLAAM11H364067              |
| 2001 International         | 25028D    | 1HTSLAAM71H370519              |
| 2003 International         | 37505D    | 1HTMRAAM93H592201              |
| 2006 International         | 75994C    | 1HTMRAAM76H293438              |
| 2006 International         | 75993C    | 1HTMRAAM56H293437              |
| 2010 International         | 52553D    | 1HTMRAAMOAH228049              |
| 2015 International         | 59469D    | 1HTJSSKK2FH686046              |
| 2019 Ford E-450            | 59150D    | 1FDXE4FS0KDC28457              |
| 2019 Ford E-450            | 59152D    | 1FDXE4FS2KDC28458              |
| 2019 Ford E-450            | 59151D    | 1FDXE4FS4KDC28459              |
| 1995 Darley                | 31625C    | 4S7AT9D08SC014769              |
| 2006 E-One Platform        | 40139D    | 4ENGAAA8761001123              |
| 1995 Darley                | 31624C    | 4S7AT9D04SC014770              |
| 2002 H&W International     | 35435D    | 1HTMKADR82H520285              |
| 2017 Rosenbauer            | 62095D    | 54F2CB619HWM11906              |
| 2017 Rosenbauer            | 62094D    | 54F2CB610HWM11907              |
| 2002 H&W                   | 25030D    | 4S7AT33922C040443              |
| 2010 E-One                 | 93229C    | 4EN6AAA89A1005811              |
| 2010 E-One                 | 93228C    | 4EN6AAA80A1005812              |
| 2006 Cargo Mate Trailer    | 39607D    | 5NHUTBT236T405985              |
| 2005 Kenworth T-800        | 39606D    | 1NKDL00X35R091577              |
| 1998 International         | 62093D    | 1HTSLAAMOWH598546              |
| 2001 Ford Ranger           | 39604D    | 1FTYR14U41TA64179              |
| 2003 F-550                 | 50176D    | 1FDAW57P53EC35693              |
| 1998 Zodiac Boat & Trailer | 25098D    | XF020610C898; 1CXBT1410XS90337 |

## EXHIBIT A

### **ASSET TRANSFER**

#### KNOW ALL MEN BY THESE PRESENTS that SNOHOMISH COUNTY FIRE

PROTECTION DISTRICT NO. 12, in consideration of establishment of a regional fire authority pursuant to that certain Marysville Fire District Regional Fire Authority (RFA) Plan adopted by Joint Resolution of the City of Marysville, Resolution 2460 passed February 11, 2019, and Marysville Fire Protection District No. 12, Resolution 2019A-1 passed February 20, 2019, and approved by the voters in the special election held April 23, 2019, all in accordance with RCW 52.26.100(2)(a), hereby conveys and quit claims to MARYSVILLE FIRE DISTRICT, a Regional Fire Authority, the following-described personal property:

| Year/Make/Model: | 1961 Chrysler CROWN |
|------------------|---------------------|
| License #:       | C15291              |
| Serial #:        | F1231               |

The personal property described above is conveyed "as is," "where is," without warranty expressed or implied.

DATED this \_\_\_\_\_ day of September, 2019.

## SNOHOMISH COUNTY FIRE PROTECTION DISTRICT NO. 12

By

1

MARTIN McFALLS, Chief

Accepted this \_\_\_\_\_ day of October, 2019:

MARYSVILLE FIRE DISTRICT A Regional Fire Authority, pursuant to authority of the Board of Directors

By

MARTIN McFALLS, Chief

GW/19-105/Asset Transfer – Rolling FPD 12

#### STATE OF WASHINGTON ) ) ss. COUNTY OF SNOHOMISH )

I certify that I know or have satisfactory evidence that MARTIN McFALLS is the person who appeared before me, and said person acknowledged that he signed this instrument, on oath stated that he was authorized to execute the instrument and acknowledged it as the Chief of SNOHOMISH COUNTY FIRE PROTECTION DISTRICT NO. 12, to be the free and voluntary act of such party for the uses and purposes mentioned in the instrument.

DATED this \_\_\_\_\_ day of September, 2019.

(Legibly print name of notary) NOTARY PUBLIC in and for the State of Washington, residing at \_\_\_\_\_\_ My commission expires

### CITY OF MARYSVILLE JOINT RESOLUTION NO. \_\_\_\_;

## SNOHOMISH COUNTY FIRE PROTECTION DISTRICT NO. 12 JOINT RESOLUTION NO. 2019A - 4

## MARYSVILLE FIRE DISTRICT CONSOLIDATED FIRE DEPARTMENT JOINT RESOLUTION NO. 2019;B-10

A JOINT RESOLUTION OF THE CITY OF MARYSVILLE, THE SNOHOMISH COUNTY FIRE PROTECTION DISTRICT NO. 12, AND THE MARYSVILLE FIRE DISTRICT, A CONSOLIDATED FIRE DEPARTMENT; AUTHORIZING THE TRANSFER OF CERTAIN REAL PROPERTY TO THE DULY ESTABLISHED MARYSVILLE FIRE DISTRICT, REGIONAL FIRE AUTHORITY.

WHEREAS, the City of Marysville (City) and the Snohomish County Fire Protection District No. 12 ("District 12"), by Interlocal Agreement in 1991, created the Marysville Fire District (District) to provide fire and emergency response services within the corporate limits of the City of Marysville and the boundaries of the Snohomish County Fire Protection District No. 12; and

WHEREAS, pursuant to that certain Agreement for Joint Operations of Fire and Emergency Medical Protection Facilities dated April 18, 2016, as amended by amendments one through four thereto (the "Agreement"), the City and District 12 continued the relationship established by agreement in 1991 and established a Consolidated Fire Department known as the Marysville Fire District; and

WHEREAS, pursuant to paragraph 17 of the Agreement, upon termination of the Agreement, all property owned by District 12 shall remain the property of District 12, all property owned by City shall remain the property of City, and all jointly owned property and jointly purchased property acquired under the terms of the Agreement shall be disposed of on an equitable basis and in such manner as may be agreed upon between the City and District 12; and

WHEREAS, with the growing needs of the community within the service area and the demands for enhanced fire and EMS services the City and the District determined that it was in the public interest to place a measure before the voters that if approved would result in formation of a regional fire authority (RFA); and

WHEREAS, pursuant to RCW 52.26.030 and 52.26.040 the City and the District formed an RFA Planning Committee to evaluate the feasibility of creating a new and separate regional fire authority to provide the fire protection and emergency services within the boundaries of the City and the District; and

WHEREAS, the members of the Planning Committee included the Marysville Mayor, three City Council members and the three Fire District Commissioners. Over a period

of several months, the Planning Committee met and created a Marysville Fire District Regional Fire Authority Plan ("Plan") providing for the governance, design, financing, and development of fire protection and emergency services; and

WHEREAS, the Planning Committee held its final meeting on November 27, 2018, and unanimously recommended the City Council and District Commissioners approve and adopt the Plan by Joint Resolution; and

WHEREAS, pursuant to City Resolution No. 2460 passed February 11, 2019, and District No. 12 Resolution No. 2019 A-1 passed February 20, 2019, the City and District approved and adopted the Plan which certified the Plan to be placed on the ballot for approval pursuant RCW 52.26.060; and

WHEREAS, authority to form a Regional Fire Authority is set forth in RCW Chapter 52.26 which requires that voters of the area affected by the Plan must approve the formation of a Regional Fire Authority; and

WHEREAS, pursuant to the special election was held on April 23, 2019, for consideration of Ballot Measure Proposition No. 1, the voters approved and authorized the creation of the Marysville Fire District, a regional fire authority effective October 1, 2019; and

WHEREAS, RCW 52.26.100(2)(a) states in pertinent part "all reports, documents, surveys, books, records, files, papers, or written material in the possession of the participating fire protection jurisdiction pertaining to fire protection and emergency services powers, functions, and duties shall be delivered to the regional fire protection service authority; all real property and personal property including cabinets, furniture, office equipment, motor vehicles, and other tangible property employed by the participating fire protection jurisdiction in carrying out the fire protection and emergency services powers, functions, and duties shall be transferred to the regional fire protection and emergency services powers, functions, and duties shall be transferred to the regional fire protection and emergency services powers, functions, and duties shall be transferred to the regional fire protection and emergency services powers, functions, and duties shall be transferred to the regional fire protection and emergency services powers, functions, and duties shall be transferred to the regional fire protection and emergency services powers, functions, and duties shall be transferred to the regional fire protection service authority"; and

**WHEREAS**, RCW 52.26.100(4) states that "[t]he transfer of the powers, duties, functions, and personnel of the participating fire protection jurisdiction shall not affect the validity of any act performed before creation of the regional fire protection service authority"; and

WHEREAS, by this Joint Resolution the City of Marysville, the Snohomish County Fire Protection District No. 12, and the Marysville Fire District a consolidated fire department desires to transfer certain real property as identified in Exhibits A and/or Exhibit B pursuant to RCW 52.26.100(2)(a) and the Plan; and

**WHEREAS**, the Marysville Fire District, a regional fire authority, pursuant to RCW 52.26.100(2)(a) and the Plan, desires to accept the transfer of the real property as identified in Exhibits A and B, which transfer is made pursuant to the terms of RCW 52.26.100(2)(a) and the Plan;

# NOW, THEREFORE, BE IT RESOLVED BY THE CITY COUNCIL FOR THE CITY OF MARYSVILLE AS FOLLOWS:

Section 1. TRANSFER AND AUTHORIZATION The City of Marysville does hereby adopt this Resolution authorizing the transfer of the real property as identified in Exhibit A, to the Marysville Fire Protection District, a regional fire authority, pursuant to the terms of RCW 52.26.100(2)(a) and the Plan, and further authorizes the Mayor to execute the deed in the form of and as attached in Exhibit A to effectuate the Authorization of this Resolution.

## NOW, THEREFORE, BE IT RESOLVED BY THE BOARD OF COMMISSIONERS FOR THE SNOHOMISH COUNTY FIRE PROTECTION DISTRICT NO. 12 AS FOLLOWS:

Section 1. TRANSFER AND AUTHORIZATION The Snohomish County Fire Protection District No. 12 does hereby adopt this Resolution authorizing the transfer of the real property as identified in Exhibits A and B to the Marysville Fire Protection District, a regional fire authority, pursuant to the terms of RCW 52.26.100(2)(a) and the Plan, and further authorizes the Chair, or Fire Chief as designee, to execute the deed in the form of and as attached in Exhibits A and B to effectuate the Authorization of this Resolution.

### NOW, THEREFORE, BE IT RESOLVED BY THE BOARD OF COMMISSIONERS FOR THE MARYSVILLE FIRE DISTRICT AS FOLLOWS:

Section 1. TRANSFER AND AUTHORIZATION The Marysville Fire District, a consolidated fire department, does hereby adopt this Resolution transferring the real property as identified in Exhibit A, to the Marysville Fire Protection District, a regional fire authority, pursuant to the terms of RCW 52.26.100(2)(a) and the Plan, and further authorizes the Chair, or Fire Chief as designee, to execute the deed in the form of and as attached in Exhibit A to effectuate the Authorization of this Resolution.

## **CITY OF MARYSVILLE**

ADOPTED by the City Council at an open public meeting this \_\_\_\_\_ day of September, 2019.

CITY OF MARYSVILLE

By

Jon Nehring, Mayor

ATTEST:

APPROVED AS TO FORM:

By

Jan Berg, City Clerk

By

Jon Walker, City Attorney

## **SNOHOMISH COUNTY FIRE PROTECTION DISTRICT NO. 12**

ADOPTED by the Snohomish County Fire Protection District No. 12 this \_\_\_\_\_ day of September, 2019.

BOARD OF COMMISSIONERS

Chair

Commissioner

ATTEST:

Commissioner

District Secretary

## MARYSVILLE FIRE DISTRICT, A CONSOLIDATED FIRE DEPARTMENT

ADOPTED by the Marysville Fire District, a consolidated fire department this \_\_\_\_\_ day of September, 2019.

**BOARD OF DIRECTORS** 

Chair

Member

Member

Member

Member

Member

ATTEST:

Member

**District Secretary** 

EXHIBIT A

#### After Recording Return to:

MARYSVILLE FIRE DISTRICT 1094 Cedar Ave Marysville, WA 98270

## QUIT CLAIM DEED

| Grantor:                  | MARYSVILLE FIRE DISTRICT, a consolidated fire department              |                 |
|---------------------------|-----------------------------------------------------------------------|-----------------|
|                           | composed of the City of Marysville and Snohomish County Fire          |                 |
|                           | Protection District No. 12; City of Marysville; Snohomish County Fire |                 |
|                           | Protection District No. 12                                            |                 |
| Grantee:                  | MARYSVILLE FIRE DISTRICT, a Regional Fire Authority                   |                 |
| <b>Legal Description:</b> | Ptn of NE ¼ NE ¼ S16 T30N R5E,                                        |                 |
|                           | Ptn NE 1/4 NW 1/4 S2 T29N R5E and                                     |                 |
|                           | Lot 3, Block 3, Loch-O-Rama, V. 21, P. 58                             | Add'l on p. 1-2 |
| Tax Parcel ID#:           | 300516-001-005-00, 290502-002-066-00 and 004988-003-003-00.           |                 |

THE GRANTOR, MARYSVILLE FIRE DISTRICT, a consolidated fire department composed of the City of Marysville and Snohomish County Fire Protection District No. 12, the City of Marysville, and the Snohomish County Fire Protection District No. 12, for and in consideration of establishment of a regional fire authority pursuant to that certain Marysville Fire District Regional Fire Authority (RFA) Plan adopted by Joint Resolution of the City of Marysville, Resolution 2460 passed February 11, 2019, and Marysville Fire Protection District No. 12, Resolution 2019A-1 passed February 20, 2019, and approved by the voters in the special election held April 23, 2019, all in accordance with RCW 52.26.100(2)(a), conveys and quit claims all of their respective interests to MARYSVILLE FIRE DISTRICT, a regional fire authority, the following-described real estate, situated in the County of Snohomish, State of Washington, including any interest therein which Grantor may hereafter acquire:

#### PARCEL 1

That portion of the Northeast quarter of the Northeast quarter of Section 16, Township 30 North, Range 5 East, W.M., described as follows:

Commencing at the Northeast corner of said Section 16; Thence South 0°00'00" West along the East line of said Section 16 a distance of 15.01 feet to the Southerly right-of-way line of 108th Street N.E., said right-of-way line being 15 feet Southerly of and parallel with the North line of said Section 16, said point

GW/19-105/QCD MFD 9.10.19

being the True Point of Beginning.

Thence continuing South 0°00'00" West 350.59 feet along said East line; Thence North 90°00'00" West 151.53 feet; Thence North 71°00'00" West 203.89 feet to the Easterly right-of-way line of Shoultes Road, said right-of-way line being 30 feet Southeasterly of the centerline of Shoultes Road when measured at right angles to said centerline; Thence North 39°54'22" East 374.10 feet along said Easterly right-of-way to the Southerly right-of-way line of said 108th Street NE; Thence South 88°28'58" East 104.35 feet along said Southerly right-of-way to the East line of said Section 16 and the True Point of Beginning.

LESS right of way conveyed to Snohomish County by Statutory Warranty Deed recorded at Auditor's File No. 200112140962; and

LESS right of way conveyed to Snohomish County by Quit Claim Deed recorded at Auditor's File No. 200112270401; and

LESS right of way conveyed to Snohomish County by Statutory Warranty Deed recorded at Auditor's File No. 200504220559;

Assessor's tax Parcel ID# 300516-001-005-00

Commonly known as 10701 Shoultes Road, Marysville, WA 98271.

#### PARCEL 2

Lot 2 of City of Marysville Short Plat PFN #SP 07004, recorded under Recording Number 200803205001, being a portion of Government Lot 3, Section 2, Township 29 North, Range 5 East, W.M, in Snohomish County, Washington

Assessor's Tax Parcel ID# 290502-002-066-00

Commonly known as 7217 40th St. NE, Marysville, WA 98270.

#### PARCEL 3

Lot 3, Block 3, Loch-O-Rama, according to the Plat thereof recorded in Volume 21 of Plats, page 58, records of Snohomish County, Washington.

Assessor's Tax Parcel ID# 004988-003-003-00

Commonly known as 4216 175<sup>th</sup> Pl. NW, Stanwood, WA 98292.

GW/19-105/QCD MFD 9.10.19

DATED this \_\_\_\_\_ day of September, 2019.

## CITY OF MARYSVILLE

By:\_\_\_\_\_ JON NEHRING, Mayor

SNOHOMISH COUNTY FIRE PROTECTION DISTRICT NO. 12

By:\_\_\_\_\_ MARTIN McFALLS, Chief

MARYSVILLE FIRE DISTRICT, a Consolidated Fire Department composed of the City of Marysville and Snohomish County Fire Protection District No. 12

By

MARTIN McFALLS, Chief

Accepted this \_\_\_\_ day of October, 2019:

MARYSVILLE FIRE DISTRICT A Regional Fire Authority, pursuant to authority of the Governing Board

By\_

MARTIN McFALLS, Chief

STATE OF WASHINGTON )

) ss.

COUNTY OF SNOHOMISH)

I certify that I know or have satisfactory evidence that JON NEHRING is the

GW/19-105/QCD MFD 9.10.19

person who appeared before me, and said person acknowledged that he signed this instrument, on oath stated that he was authorized to execute the instrument and acknowledged it as the Mayor of the CITY OF MARYSVILLE, to be the free and voluntary act of such party for the uses and purposes mentioned in the instrument.

DATED this \_\_\_\_\_ day of September, 2019.

(Legibly print name of notary) NOTARY PUBLIC in and for the State of Washington, residing at \_\_\_\_\_\_ My commission expires \_\_\_\_\_\_

### STATE OF WASHINGTON )

) ss. COUNTY OF SNOHOMISH)

I certify that I know or have satisfactory evidence that MARTIN McFALLS is the person who appeared before me, and said person acknowledged that he signed this instrument, on oath stated that he was authorized to execute the instrument and acknowledged it as the Chief of SNOHOMISH COUNTY FIRE PROTECTION DISTRICT NO. 12, to be the free and voluntary act of such party for the uses and purposes mentioned in the instrument.

DATED this \_\_\_\_\_ day of September, 2019.

(Legibly print name of notary) NOTARY PUBLIC in and for the State of Washington, residing at \_\_\_\_\_\_ My commission expires \_\_\_\_\_\_

### STATE OF WASHINGTON ) ) ss.

## COUNTY OF SNOHOMISH )

I certify that I know or have satisfactory evidence that MARTIN McFALLS is the person who appeared before me, and said person acknowledged that he signed this instrument, on oath stated that he was authorized to execute the instrument and acknowledged it as the Chief of MARYSVILLE FIRE DISTRICT, a consolidated fire department composed of the City of Marysville and Snohomish County Fire Protection District No. 12, to be the free and voluntary act of such party for the uses and purposes mentioned in the instrument.

DATED this \_\_\_\_\_ day of September, 2019.

(Legibly print name of notary) NOTARY PUBLIC in and for the State of Washington, residing at \_\_\_\_\_\_ My commission expires \_\_\_\_\_

# EXHIBIT B

#### After Recording Return to:

MARYSVILLE FIRE DISTRICT 1094 Cedar Ave Marysville, WA 98270

### **QUIT CLAIM DEED**

| Grantor:           | SNOHOMISH COUNTY FIRE PROTECTION DISTRICT NO. 12                                                                                                                    | 2         |
|--------------------|---------------------------------------------------------------------------------------------------------------------------------------------------------------------|-----------|
| Grantee:           | MARYSVILLE FIRE DISTRICT, a Regional Fire Authority                                                                                                                 |           |
| Legal Description: | Ptn NE ¼ SE ¼ S32 T31N R5E,<br>Ptn NE ¼ SE ¼ S31 T31N R5E,<br>Ptn Lot 10, Block 2, Lake Loma, V. 13, p. 24-27<br>Lots 1, 2 & 11, Block 3, Loch-O-Rama, V. 21, P. 58 |           |
| Tax Parcel ID#:    | D4- XIN/ 1/ XIN/ 1/ O1 C TRONT D FT                                                                                                                                 | on p. 1-4 |

THE GRANTOR, SNOHOMISH COUNTY FIRE PROTECTION DISTRICT NO. 12, which in some instances acquired title as SNOHOMISH COUNTY FIRE DISTRICT NO. 12, for and in consideration of establishment of a regional fire authority pursuant to that certain Marysville Fire District Regional Fire Authority (RFA) Plan adopted by Joint Resolution of the City of Marysville, Resolution 2460 passed February 11, 2019, and Marysville Fire Protection District No. 12, Resolution 2019A-1 passed February 20, 2019, and approved by the voters in the special election held April 23, 2019, all in accordance with RCW 52.26.100(2)(a), conveys and quit claims to MARYSVILLE FIRE DISTRICT, a Regional Fire Authority, the following-described real estate, situated in the County of Snohomish, State of Washington, including any interest therein which Grantor may hereafter acquire:

#### PARCEL 1

A portion of the Northeast quarter of the Southeast quarter of Section 32, Township 31 North, Range 5 East, W.M., described as follows:

Beginning at the East one-quarter corner of said Section 32; Thence West 30.21 feet to the True Point of Beginning; Thence West 222.90 feet; Thence South 1°39' West 240.10 feet; Thence East 180.52 feet;

Thence North 6°43'30" East 56.04 feet; Thence South 83°16'30" East 20 feet; Thence North 6°43'30" East 188.08 feet to the True Point of Beginning;

TOGETHER WITH the following-described property conveyed by Governor's Deed recorded at Auditor's file no. 2279270:

A portion of the Northeast quarter of the Southeast quarter of Section 32, Township 31 North, Range 5 East, W.M., described as follows:

Beginning at the East quarter corner of said Section 32: Thence West 253.11 feet to the True Point of Beginning: Thence West 50 feet to the Eastern right of way boundary line of SR 5, Quilceda Creek to Portage Creek;

Thence South along said right of way line a distance of 240.10 feet; Thence east 50 feet to a point lying South 1° 39' West from the True Point of Beginning:

Thence North 1° 39' East 240.10 feet to the True Point of Beginning.

LESS the following-described property conveyed to Snohomish County by deed recorded at Auditor's file no. 8503200231:

A strip of land 10.0 feet in width over a portion of the NE<sup>1</sup>/<sub>4</sub> of the SE<sup>1</sup>/<sub>4</sub> of Section 32, Township 31 North, Range 5 East, W.M., said strip lying Westerly of and abutting the following-described line:

Commencing at the east quarter corner of said Section 32; Thence due West along the North line of said NE<sup>1</sup>/<sub>4</sub> of the SE<sup>1</sup>/<sub>4</sub>, 30.21 feet to the Westerly right-of-way margin of 35<sup>th</sup> Avenue N.E., the True Point of Beginning of said line:

Thence South 6°43'30" West along said right-of-way margin, 188.08 feet to the terminus of said line.

All situate in Snohomish County, Washington.

Assessor's Tax Parcel ID# 310532-004-006-00

Commonly known as 14716 Smokey Point Blvd., Marysville, WA 98271.

#### PARCEL 2

The North 242 feet of the East 180 feet of the East half of the Northeast quarter of the Southeast quarter of Section 31, Township 31 North, Range 5 East, W.M., EXCEPT the North 30 feet conveyed to Snohomish County by deed recorded July 14, 1964, under auditors file No. 1711179. Situate in the County of Snohomish, State of Washington.

Assessor's Tax Parcel ID# 310531-004-014-00

#### PARCEL 3

The South 100 feet of Lot 10, Block 2, Plat of Lake Loma, parallel to the South line thereof, as per plat recorded in Volume 13 of Plats, pages 24 to 27, inclusive, records of Snohomish County, Washington.

Assessor's Tax Parcel ID#: 004991-002-010-01

Commonly known as 15105 10th Dr. NW, Marysville, WA 98271.

#### PARCEL 4

Lots 1 and 2, Block 3 of Loch-O-Rama Home Sites, situated in Sections 21 and 22, Township 31 North, Range 4 East, W.M., Snohomish County, Washington, described as follows:

Beginning at the Northeast corner of the NW¼ SW¼ SW¼; Thence South along the East line of said NW¼ SW¼ SW¼ for 210.0 feet to the True Point of Beginning; Thence South 120.0 feet; Thence West 120.0 feet; Thence North 120.0 feet; Thence East 120.0 feet to the Point of Beginning.

Assessor's Tax Parcel ID#: 004988-003-001-00

Commonly known as 17500 E Lake Goodwin RD, Stanwood, WA 98292.

#### PARCEL 5

Lot 11, Block 3, Loch-O-Rama Home Sites, as per plat recorded in Volume 21 of Plats on page 58, records of Snohomish County

Assessor's Tax Parcel ID#: 004988-003-011-00

Commonly known as 17428 E Lake Goodwin RD, Stanwood, WA 98292.

#### PARCEL 6

That portion of the NW<sup>1</sup>/4 of the NW<sup>1</sup>/4 of Section 15, Township 30 North, Range 5 East, W.M., described as follows:

Commencing at the Northwest corner of the NW<sup>1</sup>/<sub>4</sub> of the NW<sup>1</sup>/<sub>4</sub>; Thence East 1 rod to the True Point of Beginning;

Thence South 300 feet parallel to the West line of the NW¼ of NW¼; Thence East 150 feet; Thence North to a point which is 150 feet East of the Point of Beginning; Thence Westerly to Point of Beginning;

LESS County Road;

AND LESS additional right of way conveyed to Snohomish County by deed recorded under Auditor's file no. 200504220560.

Assessor's Tax Parcel ID#: 300515-002-030-00

Commonly known as 5100 108<sup>th</sup> Street NE, Marysville, WA 98271.

DATED this \_\_\_\_\_ day of September, 2019.

SNOHOMISH COUNTY FIRE PROTECTION DISTRICT NO. 12

By\_

MARTIN McFALLS, Chief

Accepted this \_\_\_\_\_ day of October, 2019:

MARYSVILLE FIRE DISTRICT

A Regional Fire Authority, pursuant to authority of the Board of Directors

By

MARTIN McFALLS, Chief

## STATE OF WASHINGTON ) ) ss.

#### COUNTY OF SNOHOMISH )

I certify that I know or have satisfactory evidence that MARTIN McFALLS is the person who appeared before me, and said person acknowledged that he signed this instrument, on oath stated that he was authorized to execute the instrument and acknowledged it as the Chief of SNOHOMISH COUNTY FIRE PROTECTION DISTRICT NO. 12 to be the free and voluntary act of such party for the uses and purposes mentioned in the instrument.

DATED this \_\_\_\_\_ day of September, 2019.

(Legibly print name of notary) NOTARY PUBLIC in and for the State of Washington, residing at \_\_\_\_\_\_ My commission expires \_\_\_\_\_\_

CITY OF MARYSVILLE JOINT RESOLUTION NO.

# SNOHOMISH COUNTY FIRE PROTECTION DISTRICT NO. 12 JOINT RESOLUTION NO. 2019A - 5

## MARYSVILLE FIRE DISTRICT CONSOLIDATED FIRE DEPARTMENT JOINT RESOLUTION NO. 20193 - 11

A JOINT RESOLUTION OF THE CITY OF MARYSVILLE, THE SNOHOMISH COUNTY FIRE PROTECTION DISTRICT NO. 12, AND THE MARYSVILLE FIRE DISTRICT, A CONSOLIDATED FIRE DEPARTMENT; AUTHORIZING THE TRANSFER OF CERTAIN FUND BALANCES TO THE DULY ESTABLISHED MARYSVILLE FIRE DISTRICT REGIONAL FIRE AUTHORITY.

WHEREAS, the City of Marysville ("City") and the Snohomish County Fire Protection District No. 12 ("District 12"), by Interlocal Agreement in 1991, created the Marysville Fire District (District) to provide fire and emergency response services within the corporate limits of the City of Marysville and the boundaries of the Snohomish County Fire Protection District No. 12; and

WHEREAS, pursuant to that certain Agreement for Joint Operations of Fire and Emergency Medical Protection Facilities dated April 18, 2016, as amended by amendments one through four thereto (the "Agreement"), the City and District 12 continued the relationship established by agreement in 1991 and established a Consolidated Fire Department known as the Marysville Fire District; and

WHEREAS, pursuant to paragraph 17 of the Agreement, upon termination of the Agreement, all property owned by District 12 shall remain the property of District 12, all property owned by City shall remain the property of City, and all jointly owned property and jointly purchased property acquired under the terms of the Agreement shall be disposed of on an equitable basis and in such manner as may be agreed upon between the City and District 12; and

WHEREAS, with the growing needs of the community within the service area and the demands for enhanced fire and EMS services the City and the District determined that it was in the public interest to place a measure before the voters that if approved would result in formation of a regional fire authority (RFA); and

WHEREAS, pursuant to RCW 52.26.030 and 52.26.040 the City and the District formed an RFA Planning Committee to evaluate the feasibility of creating a new and separate regional fire authority to provide the fire protection and emergency services within the boundaries of the City and the District; and

WHEREAS, the members of the Planning Committee included the Marysville Mayor, three City Council members and the three Fire District Commissioners. Over a period

1

of several months, the Planning Committee met and prepared a Marysville Fire District Regional Fire Authority Plan ("Plan") providing for the governance, design, financing, and development of fire protection and emergency services; and

WHEREAS, the Planning Committee held its final meeting on November 27, 2018, and unanimously recommended the City Council and District Commissioners approve and adopt the Plan by Joint Resolution; and

WHEREAS, pursuant to City Resolution No. 2460 passed February 11, 2019, and District No. 12 Resolution No. 2019 A-1 passed February 20, 2019, the City and District approved and adopted the Plan which certified the Plan to be placed on the ballot for approval pursuant RCW 52.26.060; and

WHEREAS, authority to form a Regional Fire Authority is set forth in Chapter 52.26 RCW which requires that voters of the area affected by the Plan must approve the formation of a Regional Fire Authority; and

WHEREAS, pursuant to the special election held on April 23, 2019, for consideration of Ballot Measure Proposition No. 1, the voters approved and authorized the creation of the Marysville Fire District, a regional fire authority effective October 1, 2019; and

WHEREAS, RCW 52.26.100(2)(a) states in pertinent part "all reports, documents, surveys, books, records, files, papers, or written material in the possession of the participating fire protection jurisdiction pertaining to fire protection and emergency services powers, functions, and duties shall be delivered to the regional fire protection service authority; all real property and personal property including cabinets, furniture, office equipment, motor vehicles, and other tangible property employed by the participating fire protection jurisdiction in carrying out the fire protection and emergency services powers, functions, and duties shall be transferred to the regional fire protection and emergency services authority"; and

**WHEREAS**, RCW 52.26.100(4) states that "[t]he transfer of the powers, duties, functions, and personnel of the participating fire protection jurisdiction shall not affect the validity of any act performed before creation of the regional fire protection service authority"; and

WHEREAS, by this Joint Resolution the City of Marysville, the Snohomish County Fire Protection District No. 12, and the Marysville Fire District a consolidated fire department, desires to transfer certain fund balances and authorize the continuation of certain levies and assessments pursuant to RCW 52.26.100(2)(a) and the Plan, or as may be agreed upon by the parties; and

**WHEREAS**, the Marysville Fire District, a regional fire authority, pursuant to RCW 52.26.100(2)(a) and the Plan, desires to accept the transfer of certain fund balances and future levies and assessments, which transfer is made pursuant to the terms of RCW 52.26.100(2)(a) and the Plan;

## NOW, THEREFORE, BE IT RESOLVED BY THE CITY COUNCIL OF THE CITY OF MARYSVILLE AS FOLLOWS:

Section 1. TRANSFER AND AUTHORIZATION The City of Marysville transfers any fund balances jointly held with the Marysville Fire District, a consolidated fire department, and to continue to asses, collect and transfer any and all assessments and levies as set forth in the Plan or as may be agreed upon by the parties, to the Marysville Fire Protection District, a regional fire authority, pursuant to the terms of RCW 52.26.100(2)(a) and the Plan, and further authorizes the Mayor to execute any and all documents necessary to effectuate the authorization of this Resolution.

#### NOW, THEREFORE, BE IT RESOLVED BY THE BOARD OF COMMISSIONERS FOR THE SNOHOMISH COUNTY FIRE PROTECTION DISTRICT NO. 12 AS FOLLOWS:

Section 1. TRANSFER AND AUTHORIZATION The Snohomish County Fire Protection District No. 12 transfers any fund balances jointly held with the Marysville Fire District, a consolidated fire department, as set forth below, and to continue to asses, collect and transfer any and all assessments and levies as set forth in the Plan, or as may be agreed upon by the parties, to the Marysville Fire Protection District, a regional fire authority, pursuant to the terms of RCW 52.26.100(2)(a) and the Plan, and further authorizes the Chair, or designee, to execute any and all documents necessary to effectuate the authorization of this Resolution.

1. Effective 10/01/2019, all cash and investment asset balances (current and receivable) of Snohomish County Fire District No. 12 County Treasurer funds, shall be transferred to the newly established Marysville Fire District RFA County Treasurer funds as follows:

| Transferring Funds |                                      | Receiving Funds |                                                      |  |
|--------------------|--------------------------------------|-----------------|------------------------------------------------------|--|
| Number             | umber Name                           |                 | Name                                                 |  |
| 780-70             | Fire District No 12<br>Expense Fund  | 778-70          | Marysville Fire District RFA<br>Expense Fund         |  |
| 780-73             | Fire District No. 12<br>Reserve Fund | 778-73          | Marysville Fire District RFA<br>Capital/Reserve Fund |  |

- 2. Effective 10/01/2019, all future receipts and refunds of Snohomish County Fire District No. 12 Regular and EMS levy property tax collections (Property tax assessor report account numbers 780900,780925, 788900, 788925) shall be automatically deposited/withdrawn into/from the Marysville Fire District RFA Expense Fund 778-70.
- **3.** Effective 10/01/2019, all future election costs associated with Fire District No. 12 commissioner positions shall be automatically deducted from the Marysville Fire District RFA Expense Fund 778-70.
- 4. The District authorizes the Snohomish County Treasurer to close the Fire District No. 12 Reserve Fund 780-73.

#### NOW, THEREFORE, BE IT RESOLVED BY THE BOARD OF COMMISSIONERS FOR THE MARYSVILLE FIRE DISTRICT AS FOLLOWS:

Section 1. TRANSFER AND AUTHORIZATION The Marysville Fire District, a consolidated fire department, transfers any fund balances held by it, to the Marysville Fire District, a regional fire authority, pursuant to the terms of RCW 52.26.100(2)(a) and the Plan, and further authorizes the Chair, or designee, to execute any and all documents necessary to effectuate the authorization of this Resolution.

1. Effective 10/01/2019, all cash and investment asset balances (current and receivable) of Marysville Fire District County Treasurer funds, shall be transferred to the newly established Marysville Fire District RFA County Treasurer funds as follows:

| Transferring Funds |                                              | Receiving Funds |                                                      |  |
|--------------------|----------------------------------------------|-----------------|------------------------------------------------------|--|
| Number             | Name                                         | Number          | Name                                                 |  |
| 781-70             | Marysville Fire District<br>Expense Fund     | 778-70          | Marysville Fire District RFA<br>Expense Fund         |  |
| 781-72             | Marysville Fire District<br>Apparatus Fund   | 778-72          | Marysville Fire District RFA<br>Apparatus Fund       |  |
| 781-73             | Marysville Fire District<br>Reserve Fun      | 778-73          | Marysville Fire District RFA<br>Capital/Reserve Fund |  |
| 781-75             | Marysville Fire District<br>Reserve Fund #20 | 778-70          | Marysville Fire District RFA<br>Expense Fund         |  |

- 2. Authorization for the Snohomish County Treasurer to close all former Marysville Fire District Funds, numbers 781-70, 781-72, 781-73, 781-75.
- **3.** Authorize the transfer of ownership for all existing Marysville Fire District imprest/revolving accounts held outside of the Snohomish County Treasurer's Office.

### **CITY OF MARYSVILLE**

ADOPTED by the City Council at an open public meeting this \_\_\_\_\_ day of September, 2019.

CITY OF MARYSVILLE

Ву

Jon Nehring, Mayor

ATTEST:

APPROVED AS TO FORM:

By \_\_\_\_\_\_ Jan Berg, City Clerk

By

Jon Walker, City Attorney

## **SNOHOMISH COUNTY FIRE PROTECTION DISTRICT NO. 12**

ADOPTED by the Snohomish County Fire Protection District No. 12 this \_\_\_\_\_ day of September, 2019.

**BOARD OF COMMISSIONERS** 

Chair

Commissioner

ATTEST:

Commissioner

**District Secretary** 

### MARYSVILLE FIRE DISTRICT, A CONSOLIDATED FIRE DEPARTMENT

ADOPTED by the Marysville Fire District, a consolidated fire department this \_\_\_\_\_ day of September, 2019.

**BOARD OF DIRECTORS** 

Chair

Member

Member

Member

Member

Member

ATTEST:

Member

**District Secretary** 

*October 2019* 

| Sun | Mon                                        | Tue                                                  | Wed                                                     | Thu                                                                  | Fri                           | Sat |
|-----|--------------------------------------------|------------------------------------------------------|---------------------------------------------------------|----------------------------------------------------------------------|-------------------------------|-----|
|     |                                            | l<br>RFA<br>Start-up<br>Meeting<br>City Hall<br>10am | 2<br>Union<br>Meeting<br>7:30am<br>St. 62               | 3<br>Sno Isle<br>Commis-<br>sioners<br>North<br>County RFA<br>7:30pm | 4                             | 5   |
| 6   | 7                                          | 8                                                    | 9                                                       | 10<br>Packets<br>Distributed                                         | 11                            | 12  |
| 13  | 14                                         | 15<br>EMS<br>Committee<br>Meeting<br>4:30 pm         | 16<br>Board<br>Meeting<br>6:00 pm<br>City Hall          | 17                                                                   | 18                            | 19  |
| 20  | 21<br>Budget<br>Workshop<br>9 am<br>St. 62 | 22<br>All<br>American<br>Consultant                  | 23<br>Snure Semi-<br>nar<br>6:30pm<br>Tulalip<br>Resort | 24<br>WFCA Cor                                                       | 25<br>ference Tulali<br>Нарру |     |
| 27  | 28                                         | 29                                                   | 30                                                      | 31                                                                   |                               |     |